

# FINAL SFY 2024 UNIFIED PLANNING WORK PROGRAM

For the Period April 1, 2024 – March 31, 2025

Prepared By: Ulster County Transportation Council 244 Fair Street Kingston, NY 12402-1800

https://ulstercountyny.gov/transportation-council

# ULSTER COUNTY TRANSPORTATION COUNCIL FINAL SFY 2024 UNIFIED PLANNING WORK PROGRAM

### For the Period April 1, 2024 – March 31, 2025

This report was funded in part through grants from the Federal Highway Administration and Federal Transit Administration, divisions of the U.S. Department of Transportation. The views and opinions expressed herein do not necessarily reflect those of the U.S. Department of Transportation.

# ULSTER COUNTY TRANSPORTATION COUNCIL POLICY COMMITTEE MEMBERS

## Jen Metzger, Ulster County Executive UCTC Chair

Steven Noble, Mayor City of Kingston

Fred Costello Jr., Supervisor Town of Saugerties

Frank G. Hoare, Interim Exec. Dir. NYS Thruway Authority

Michael Baden, Supervisor Town of Rochester

Evan Trent, Mayor Village of Ellenville James Quigley III, Supervisor Town of Ulster

Jeanne Walsh, Supervisor Town of Rosendale

Mayor William Murphy, Mayor Village of Saugerties

David Plavchak, Supervisor Town of Lloyd

Neil Bettez, Supervisor Town of New Paltz

Dean Depew, Supervisor Town of Plattekill William McKenna, Supervisor Town of Woodstock

Marie Therese Dominguez, Commissioner NYS Department of Transportation

> Dennis Doyle, Director PO Box 1800 244 Fair Street, 3<sup>rd</sup> Floor Kingston, New York 12402-1800

P: (845) 340-3340 F: (845) 340-3429 https://ulstercountyny.gov/transportation-council

#### **RESOLUTION 2024-01**

### **ULSTER COUNTY TRANSPORTATION COUNCIL**

#### Adopt the Ulster County Transportation Council State Fiscal Year 2024/25 Unified Planning Work Program

**WHEREAS,** the Ulster County Transportation Council (UCTC) has been designated by the Governor of the State of New York as a Metropolitan Planning Organization (MPO) responsible, together with the State, for the comprehensive, continuing, and cooperative transportation planning process for the Kingston Urbanized Area and a portion of the Poughkeepsie-Newburgh NY-NJ Urban Area; and,

**WHEREAS,** the development of a Unified Planning Work Program (UPWP) in conformance with Federal policy helps consolidate and coordinate the transportation planning activities conducted by member agencies by providing a mutually agreed upon document which summarizes all transportation planning activities to be performed in Ulster County; and

**WHEREAS**, the federal surface transportation programs that are the responsibility of the UCTC are authorized by the Infrastructure Investment and Jobs Act (IIJA, also known as the "Bipartisan Infrastructure Law," or BIL), (Pub. L. 117-58, November 15, 2021); and

**WHEREAS,** a portion of Ulster County is within the federally designated Mid-Hudson Valley, New York, Transportation Management Area (TMA), and shares regional transportation planning and programming responsibilities with Dutchess and Orange Counties and a portion of New Jersey, including the coordination of a Congestion Management Process (CMP); and

**WHEREAS,** the New York State Department of Transportation has agreed to apply necessary program match funding for the Federal Transit Administration Section 5303 program funds and the Federal Highway Administration Metropolitan Planning (PL) funds in amounts consistent with this approved UPWP; and

WHEREAS, the Ulster County Transportation Council hereby certifies that the planning process complies with all applicable federal regulations and guidelines governing the Bipartisan Infrastructure Law, the Clean Air Act Amendments of 1990, Title VI of the Civil Rights Act of 1964, the Year 2045 UCTC Long Range Transportation Plan, and the UCTC 2023-2027 Transportation Improvement Program, among others; now therefore be it

**RESOLVED,** the attached UCTC SFY 2024/25 UPWP is hereby adopted by the Ulster County Transportation Council.

**FURTHER RESOLVED,** that the Policy Committee hereby authorizes and directs the MPO Director to execute and administer the SFY 2024/25 Unified Planning Work Program in accordance with MPO Operating Procedures and Federal and State requirements.



# RESOLUTION 2024-01 ULSTER COUNTY TRANSPORTATION COUNCIL

**CERTIFICATE,** the undersigned, duly qualified Secretary of the Ulster County Transportation Council, certifies that the foregoing is a true and correct copy of a resolution adopted by a vote on February 27, 2024.

2/28/2024

Date

By Lance MacMillan

Lance MacMillan, P.E., Secretary, Ulster County Transportation Council



# TABLE OF CONTENTS

UCTC Membership	iii
Adopting Resolution	iı
INTRODUCTION	1
Federal Requirements	1
Title VI and Environmental Justice Compliance	3
Disadvantaged Business Enterprise Program	4
UCTC Membership	5
2023-2024 Program Accomplishments	6
UPWP FRAMEWORK	9
SFY 2024/25 FUNDING SUMMARY	10
Shared Cost Initiatives/Statewide Planning and Research Funds	10
UCTC Federal Aid	11
Matching Funds	11
UCTC Carryover Balance	12
SFY 2024/25 WORK PROGRAM	13
Program Support and Administration	14
General Development and Comprehensive Planning	17
Long Range Transportation Planning – System Level	20
Long Range Transportation Planning – Project Level	23
Short Range Planning	25
Transportation Improvement Program (TIP)	27
Other Activities	28
FIGURES	
Figure 1: UCTC Metropolitan Planning Area (MPA)	2
Figure 2: Mid-Hudson Valley Transportation Management Area (TMA)	3
APPENDIX	
Table 1: Available Funds	1
Table 2: FTA 5303 Grant Status	II-V
Table 3: Funds Distribution	VI
Table 4: FHWA and FTA Object Budgets	VII
Table 5: Task Budget for SFY 2024	IX

# INTRODUCTION

The Ulster County Transportation Council (UCTC) is the designated Metropolitan Planning Organization (MPO) for the Kingston Urbanized Area and a portion of the Poughkeepsie-Newburgh-NY-NJ Urbanized Area. UCTC is required to carry out a continuing, cooperative and comprehensive multimodal transportation planning process. The UCTC is hosted by the County of Ulster within the Planning Department under a formal agreement with the State of New York.

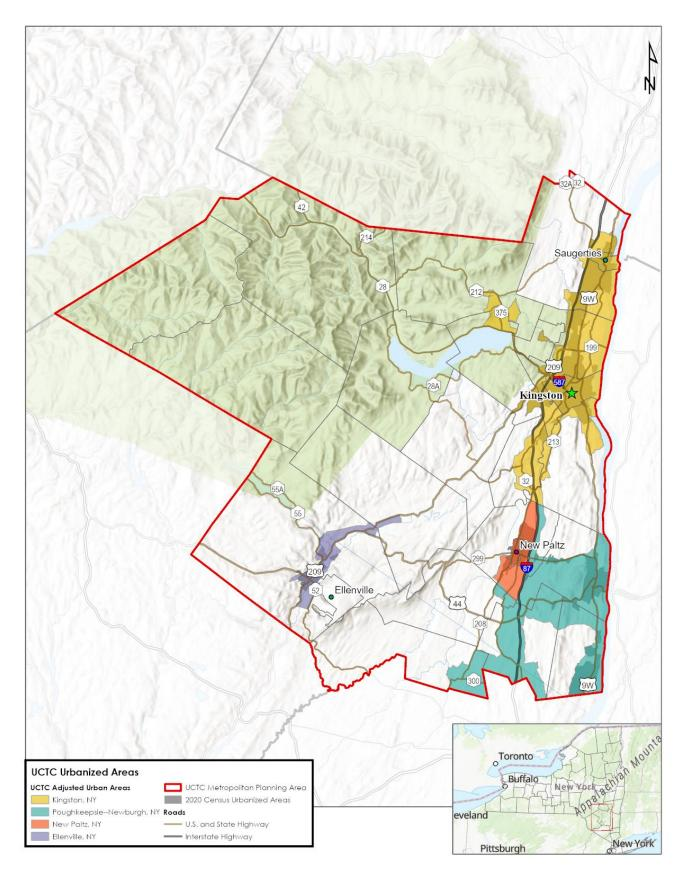
Metropolitan Planning Organizations (MPOs) are designated for each urbanized area having a population of more than 50,000 by agreement between the Governor and local governments. As a result of Census 2000, it was determined that the greater Kingston area had achieved "metropolitan" status. On June 4, 2003, the Governor of the State of New York together with the County of Ulster and its municipalities formally designated the Ulster County Transportation Council (UCTC) as the MPO for the Kingston Urbanized Area. In 2004, the UCTC agreed to expand its Metropolitan Planning Area (MPA) boundary to all of Ulster County. In 2013, UCTC reviewed and adjusted its existing urbanized area and Metropolitan Planning Area boundary based on population figures associated with Census 2010, which was approved by the Federal Highway Administration (FHWA) in September 2013. The 2010 Kingston Urbanized area was expanded to include the Woodstock hamlet and census blocks in Greene County. Urbanized areas will again be redrawn based on results from Census 2020 that incorporate key changes to the urban/rural area classification criteria.

UCTC is responsible for the development of a Metropolitan Transportation Plan (MTP) and a Transportation Improvement Program (TIP) that encourages and promotes the safe and efficient development, management, and operation of surface transportation systems to serve the mobility needs of people and freight in its planning area and the region. In addition, UCTC is responsible for the development of a Unified Planning Work Program (UPWP). The intent of such a work plan is to coordinate all transportation-related planning activities that reflect the planning priorities facing the Metropolitan Planning Area.

# FEDERAL REQUIREMENTS

The Fixing America's Surface Transportation Act (FAST Act) – originally signed in December of 2015 – was replaced by the Infrastructure Investment and Jobs Act (IIJA)on November 15, 2021. The IIJA provides five years of funding for federal highway and transit programs beginning in FFY2022. The latest Metropolitan Planning Rule states that metropolitan transportation planning activities performed with funds provided under title 23 U.S.C. and title 49 U.S.C. Chapter 53 shall be documented in a Unified Planning Work Program (UPWP). A UPWP is a statement of work that identifies the planning priorities and activities to be carried out within the specific boundary of a designated Metropolitan Planning Area ("MPA"); the UCTC MPA encompasses the entire county (refer to map on following page). The UPWP shall identify work proposed for the next one- or two-year period by major activity and

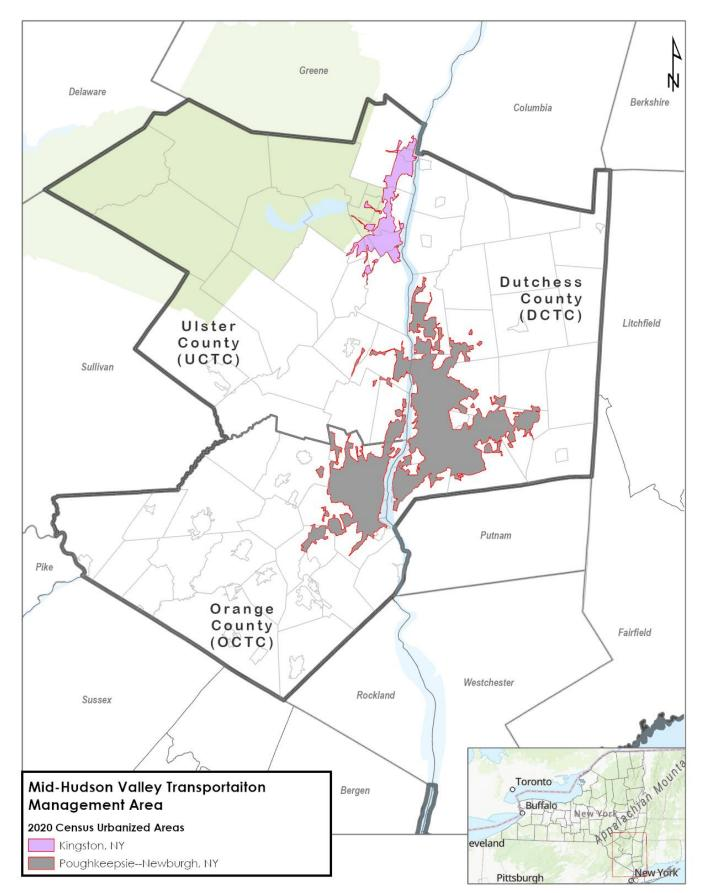






2





task, in sufficient detail to indicate:

- who will perform the work (e.g., MPO, State, public transportation operator, local government, or consultant);
- schedule for completing the work;
- resulting products;
- proposed funding by activity/task; and
- a summary of the total amounts and sources of Federal and matching funds.<sup>1</sup>

The UPWP must also support the goals, objectives and recommendations of UCTC's Year 2045 Metropolitan Transportation Plan.

In addition to the Kingston Urbanized Area, Ulster County is part of a larger urbanized area known as the Poughkeepsie-Newburgh NY-NJ Urbanized Area or Mid-Hudson Valley Transportation Management Area ("TMA") (see Figure 2, page 3). A TMA is defined in Titles 23 and 49 U.S. Code as urbanized areas over 200,000 in population. Portions of Dutchess, Orange, and Ulster Counties as well as a small portion of New Jersey form the Mid-Hudson Valley TMA. As a result, the three MPO's receive additional Federal Highway Administration and Federal Transit Administration resources and are responsible for coordinating a Congestion Management Process (CMP) and integrating CMP strategies into the long range transportation plan. Specific short- and long-range CMP strategies were originally adopted in 2005 by the TMA and updated in 2011 and 2019 by TMA members.

# TITLE VI & ENVIRONMENTAL JUSTICE COMPLIANCE

In 1994, President Clinton issued Executive Order 12898, Federal Actions to Address Environmental Justice in Minority

"No person in the United States shall, on the ground of race, color, or national origin be excluded from participation in, be denied the benefits of, or be subjected to discrimination under any program or activity receiving Federal financial assistance." - Title VI of the Civil Rights Act of 1964

Populations and Low-Income Populations. The Executive Order focused attention on Title VI by providing that "each Federal agency shall make achieving environmental justice part of its mission by identifying and addressing, as appropriate, disproportionately high and adverse human health or environmental effects of its programs, policies, and activities on minority populations and low-income populations." In support of Executive Order 12898, the United States Department of Transportation (DOT) issued an Order on Environmental Justice (DOT Order 5610.2) in 1997, followed by a Federal Highway Administration (FHWA) Order on Environmental Justice (FHWA Order 6640.23) in 1998.

There are three fundamental Environmental Justice principles:

- 1. To avoid, minimize, or mitigate disproportionately high and adverse human health or environmental effects, including social and economic effects, on minority and low-income populations.
- 2. To ensure the full and fair participation by all potentially affected communities in the transportation decision-making process.

<sup>&</sup>lt;sup>1</sup> Title 23: Highways, Part 450 – Planning Assistance and Standards, Subpart C – Metropolitan Transportation Planning and Programming.



3. To prevent the denial of, reduction in, or significant delay in the receipt of benefits by minority and low-income populations.

The UCTC remains committed to supporting Federal Environmental Justice requirements and maintaining compliance with Title VI of the Civil Rights Act. Examples of UCTC commitment include evaluation measures built into the UPWP and TIP project selection process, and the use of Geographic Information System (GIS) resources to illustrate the relationship between transportation investments programmed and areas with concentrated low-income, minority, age 65 and older, and mobility disability populations. In addition, the needs and interests of Limited English Proficiency (LEP) populations are taken into account during the project development and consultant solicitation phases of new UPWP projects. Recent examples include Spanish translation of project outreach materials associated with local corridor planning as well as inclusion of Spanish translators at public outreach events and meetings. In addition, UCTC's transit planning activities continue to focus on the need of underserved areas and populations.

# DISADVANTAGED BUSINESS ENTERPRISE (DBE) PROGRAM

As a sub-recipient of US Department of Transportation financial assistance, which is administered through the New York State Department of Transportation (NYSDOT), UCTC is committed to the New York State Department of Transportation Disadvantaged Business Enterprise (DBE) Program as described in detail in the New York State Department of Transportation Disadvantaged Business Enterprise (DBE) Program Plan.<sup>2</sup> All sub-recipients that administer contracts with any USDOT funding assistance are required to fully conform to the Federal requirements in 49 CFR §26. Sub-recipients shall either develop their own DBE Program where required, or endorse and fully conform to the NYSDOT's DBE Program (49 CFR §26.21). NYSDOT will ensure the sub-recipients comply with all requirements. UCTC utilizes the State DBE participation targets in its contracting to ensure compliance with this policy (49 CFR §26.13).



<sup>&</sup>lt;sup>2</sup> For more information, visit the NYSDOT DBE Certification Program webpage, online at <u>https://www.dot.ny.gov/main/business-center/civil-rights/general-info/dbe-certification</u>

# **UCTC MEMBERSHIP**

UCTC policy and decision making authority rests with its Policy Committee voting members. The Policy Committee is comprised of chief elected officials from urbanized and non-urbanized areas throughout Ulster County along with the New York State Department of Transportation and the New York State Thruway Authority. The Ulster County Executive serves as Chair of the Policy Committee. The Policy Committee is supported by nonvoting Advisory and Technical Committees comprised of municipal and transportation agency officials. In addition to permanent voting members, the UCTC voting structure includes alternating two-year voting memberships. Less urbanized municipalities are paired together based upon geographic location and municipal population, and alternate voting membership on the Policy Committee every two years on June 4. In addition to permanent and two-year alternating voting members, the UCTC Operating Procedures identify seven (7) rural municipalities to collectively serve as one (1) rural voting member (also known as the "7 as 1" rural voter arrangement). In accordance with UCTC Operating Procedures, the Ulster County Association of Town Supervisors ("UCATS") appoints one Supervisor to represent the seven municipalities. Term limits for the individual serving in "7 as 1" rural voting seat is determined by UCATS. The UCTC meetings are scheduled and held "as needed" and typically occur every 2 months.

The UCTC Policy Committee is supported by a Technical Committee comprised of appointed municipal and transportation agency staff representing Ulster County municipalities and transportation agency interests. The Technical Committee serves as an advisory body to the Policy Committee. The Technical Committee monitors the operational aspects of the UCTC planning program for consistency with Federal, State, and local planning requirements, reviews technical and policy-oriented

#### **UCTC MEMBERSHIP**

#### PERMANENT VOTING MEMBERS

Ulster County Executive, Chair City of Kingston Mayor Town of Saugerties Supervisor Town of Ulster Supervisor NYS Thruway Authority Executive Director NYSDOT Commissioner, Secretary

#### **TWO-YEAR VOTING MEMBERS**

(Alternate biennially) Village of Saugerties Mayor\* Town of Hurley Supervisor Town of Rosendale Supervisor\* Town of Esopus Supervisor Town of Lloyd Supervisor\* Town of Marlborough Supervisor Town of Plattekill Supervisor\* Town of Shawangunk Supervisor Village of Ellenville Mayor\* Village of New Paltz Mayor Town of New Paltz Supervisor\* Town of Wawarsing Supervisor Town of Woodstock Supervisor\* Town of Kingston Supervisor \*Current Voting Representative through June 4, 2025

#### 7 AS 1 RURAL VOTING MEMBERSHIP

(Appointed by Ulster County Association of Town Supervisors) Town of Denning Supervisor Town of Gardiner Supervisor Town of Hardenburgh Supervisor Town of Marbletown Supervisor Town of Olive Supervisor Town of Rochester Supervisor\* Town of Shandaken Supervisor \**Current Voting Representative* 

#### **NON-VOTING ADVISORY MEMBERS**

Federal Highway Administration Federal Transit Administration Federal Railroad Administration NYS Bridge Authority NYS Dept. of Environmental Conservation



projects and programs, makes recommendations to the Policy Committee for consideration, and monitors the activities of staff.<sup>3</sup>

UCTC also has a joint cooperative transportation planning agreement with the public transit operator in its jurisdiction. In addition, UCTC is supported by Non-Voting Agency Advisory Members to assist with the planning process and help guide the Technical and Policy Committees with decision-making and policy formulation.

The day-to-day activities of UCTC are supported by 2.5 FTE staff to ensure the overall planning program is executed in a timely and efficient manner and in accordance with Federal regulations. Ulster County is the host agency for all UCTC-related staffing and planning studies. Staff is housed within Ulster County Planning Department located in the Ulster County Office Building in Uptown Kingston. UCTC's budget is embedded within the Ulster County Planning Department's budget and managed by the Director of the Ulster County Planning Department. Staff, equipment, supplies, rent, consulting studies, and other expenses used to support UCTC staffing operations are reimbursable to Ulster County by federal funds at 80% of the total amount. NYSDOT provides a 15% match, while Ulster County provides a five percent match. The State match for PL funding is accomplished through the use of toll credits: revenues generated by toll authorities (toll receipts and bonds) that are used to build and maintain highways and bridges that serve interstate commerce in New York State. The State match for MPP funding is provided through in-kind services.

# 2023/2024 PROGRAM ACCOMPLISHMENTS

The Ulster County Transportation Council (UCTC) continues to plan and implement programs and projects in support of the Year 2045 Long Range Plan's goals and recommendations. In addition, the UCTC continues to provide adaptive mechanisms to ensure that the public can continue to participate in the metropolitan planning process in a safe and effective manner. Major accomplishments during the 2023-2024 state fiscal year include the following:

#### Program Support and Administration

- Convened 10 meetings of the UCTC Technical and Policy Committees during which the respective Technical and Policy Committees reviewed and approved 18 resolutions addressing various transportation funding, performance management and planning issues;
- Managed the UPWP Call for Projects, accepting 1 proposal for review and consideration in the 2024/25 UPWP
- Maintained and updated UCTC's web site and developed project pages to keep the public apprised of specific transportation-related projects, funding opportunities, events and activities.
- Unveiled a fully redesigned website at the close of 2023 featuring a more accessible and ADA compliant menu
- Routinely processed GIS and other transportation-related data requests from local, state and Federal agencies as necessary
- Updated the UCTC email distribution list; 746 subscribers were registered at the close of 2023, up 18 from January 1, 2022
- Provided support to local communities and respective committees regarding transportation planning and land use, emphasizing the coordination of land use and transportation planning to promote sustainable and more orderly development
- Continued to present Council members with special information on relevant topics of interest including bridge conditions, transportation safety trends and statistics, Infrastructure Investment and Jobs Act updates, transportation performance



<sup>&</sup>lt;sup>3</sup> See Ulster County Transportation Council Operating Procedures as approved June 4, 2003. Online at <u>https://ulstercountyny.gov/sites/default/files/documents/mpo\_op.pdf</u>

management, EV bus technology, and other subjects as warranted or applicable

• Prepared and submitted reports to NYSDOT, FHWA and FTA as required

#### Training Courses, Seminars and Conferences

UCTC staff attended the following professional development and training opportunities during the reporting period, including:

- 1/26/23 Safe Driver Presentation made by Tom Polk to the Ulster County DPW
- 2/7/23: Highway Liability seminar hosted by Cornell Local Roads
- 2/9/23: Census Implications for the Federal Transit Administration
- 2/16/23 Legal Liability Issues for Transportation Plans seminar hosted by Cornell Local Roads
- 3/2/23: Federal Aid 101 seminar hosted by the USDOT
- 4/17/23: Infrastructure Funding Seminar Hosted by Rep. Pat Ryan feat. US Secretary of Transportation Pete Buttigieg
- 4/17/23: Equity in Roadway Safety Leadership Panel hosted by USDOT
- 4/27/24 Safe Streets and Roads for All supplemental planning and demonstration grant opportunity overview
- 5/8 5/10/23: NYS Association of Metropolitan Planning Organizations annual conference in Syracuse, NY (\*UCTC staff appeared as a panelist and presenter during the Transportation Resiliency seminar).
- 6/15/23: Replica transportation and demographic modeling software training
- 6/22/23: Shared Transit Service Planning and Analytics Workshop
- 7/14/23: NYSDOT Adjusted Urban Area Boundary training
- 7/18/23: FHWA Adjusted Urban Area Boundary training
- 8/3/23: FHWA Resilience Improvement Plans: Best Practices and Requirements
- 9/19/23: Inclusive Transportation Rethinking Transportation Planning and Engineering
- 9/21/23: Spotlight on Safety: Transit Rail Grade Crossings
- 10/23/23: FHWA/FTA Transit Asset Management Integration Virtual Peer Exchange

Other internal Ulster County staff training seminars (finance, FOIL procedures, mandatory procedures, website project building, contracts & resolutions, information services, and GIS)

#### General Development and Comprehensive Planning

- Continued responsibility for coordination of the Ulster County Traffic Safety Board; hosted 10 meetings, prepared an annual report, bylaws, press releases, resolutions in support of furthering traffic safety; development of public outreach materials; annual School Bus Driver of the Year award; web updates, and responded to constituent concerns
- Provided support and data distribution through an online 'ArcGIS dashboard created for the distribution of digitized public sidewalks and condition assessments for all Ulster County villages and the City of Kingston; https://www.arcgis.com/apps/dashboards/dd1f7ce49aac4ddda51c6df1712626e5
- Created the landmark ArcGIS Hub Fatal and Serious Injury Crash ArcGIS dashboard, viewing 5 years of crash data on Ulster County roadways <u>https://ulstercounty.maps.arcgis.com/apps/dashboards/6994b9dc780f4b249738cec4ffbd4c59</u>
- Provided detailed assessments of road safety concerns of nearly 20 locations utilizing traffic safety data.
- Performed bicycle and pedestrian crash network screening using the Safer Streets Priority Finder tool.
- Continued to present relevant issues associated with the Fixing America's Surface Transportation (FAST) Act and the Infrastructure Investment and Jobs Act (IIJA);
- Review and assessment of FAST Act Performance Management requirements.
- Conducted Census data analysis of the UCTC MPA for use by various Ulster County public stakeholders upon request for the purposes of local area assessment and grant applications

#### Transportation Improvement Program Administration

• Maintained the 2023-2027 Transportation Improvement Program, processing 11 modifications and amendments to 26



individual projects

- Completed the FFY 2023 Annual Obligation Report (delivered January 2023);
- Completed the SFY22 FHWA Annual Performance and Expenditure Report (delivered June 2022);
- Assisted local project sponsors with identification of capital offsets to address cost overruns or shortfalls as needed;
- Facilitated multiple meetings between Ulster County communities and NYSDOT Local Projects Unit staff to assist with project implementation and problem solving
- Established selection criteria, location mapping, review committee, and outreach for the BridgeNY, TAP and FTA 5310 programs
- Prepared and submitted a \$350,000 grant application to the FHWA Promoting Resilient Operations for Transformative, Efficient, and Cost-saving Transportation Program (PROTECT) which, if awarded, will provide 100% federal funding for a phase 2 transportation resiliency assessment.

#### Transit and TMA Activities

- Met with colleagues from Otsego County transit to provide information and experience regarding Ulster County's transit integration activities with the City of Kingston
- Provided guidance, oversight and other assistance to UCAT staff regarding FTA finance and capital and operational assistance
- Assisted Ulster County Area Transit (UCAT) with on-site transit planning and reporting tasks;
- Provided support services to UCAT for future bus fleet electrification, including assessment of charging facility needs and evaluation of feasible options for deployment on existing routes in partnership with the Ulster County Department of the Environment as part of its New York State Energy Research and Development Authority study
- Initiated the Ulster County Coordinated Human Services Transportation Plan
- Initiated the UCAT Route Optimization Study

Working in close partnership with Dutchess Transportation Council and Orange Transportation Council staff, UCTC staff completed the following:

- Continued development of a TMA Freight Plan through the MHVTMA Freight Subcommittee, working toward an assessment of existing conditions and development of regional freight stakeholder input.
- Worked closely with Ulster County transit operators and TMA staff to program FTA Section 5307, 5339, 5311 and 5310 funds
- Participated in the Section 5310 project solicitation as a member of the rating and ranking committee
- Commuter bus service discussion with NYSDOT officials regarding commuter carrier contract execution within Mid Hudson Valley and Capital Regions

#### Short and Long Range Planning Activities

- UCTC LRTP Corrective Action satisfied and approved by the FHWA on 2/10/23
- Assisted the land use approval process managed by the Ulster County Planning Board through the review of <u>187</u> site plan and special permit referrals over the course of the 2023 calendar year, providing analysis and insight regarding impacts on the County transportation system
- Community Transportation Planning Assistance, including participation on the following boards and committees:
  - Saugerties Complete Streets Advisory Committee
  - Ellenville/Wawarsing Complete Streets Advisory Committee
  - City of Kingston Complete Streets Advisory Committee
    - Kingston Sidewalk Task Force (subcommittee of the CSAC)
      - o Assisted with the development of a traffic safety public outreach campaign
  - Kingston Land Trust
  - Ulster County Trails Advisory Committee
  - Catskill Park Scenic Byway Transportation Committee

2024 Final Unified Planning Work Program



- Assisting Trail Planning Efforts within the Planning Area
- Assisting in traffic safety analysis for the county and communities, including site visits to numerous locations of concern
- Traffic Count Program
  - Completion of nearly 100 traffic counts consisting of ATR, volume, speed, classification and video counts throughout Ulster County

In addition, UCTC staff coordinate with various local and regional agencies, municipalities, elected officials, and the public at large to discuss and problem solve various transportation related issues.

- **Completed** the following UCTC UPWP projects:
  - o 44.21.07: UCTC Website Redesign
- **Continued** the following UCTC UPWP projects:
  - o 44.23.01-04: Traffic Monitoring Program
  - o 44.23.02-03: Town of Ulster Route 9W Corridor Management Plan
  - o 44.24.02: City of Kingston Rail Safety Program
- **Initiated** the following UCTC UPWP projects:
  - o 44.23.01-01: UCTC Year 2050 Long Range Transportation Plan Public Outreach Coordination
  - o 44.27.04: Coordination of Non-Emergency Human Service Transportation Plan
  - o 44.27.07: Ulster County Transit Network Assessment

<u>UCTC staff wishes to thank all of its project partners – consultants, State and Federal officials, municipal staff, and</u> private citizens – for their participation, assistance, and support of UCTC projects and initiatives during the 2023-24 <u>state fiscal year.</u>

# **UPWP FRAMEWORK**

The UCTC 2024-2025 UPWP has been developed in accordance with the stated goals of the UCTC Year 2045 Long Range Transportation Plan (as derived from Titles 23 (FHWA) and 49 (FTA) of the Code of Federal Regulations). As such, the UPWP supports a metropolitan planning process that includes projects and strategies that will:

- 1. Support the economic vitality of the metropolitan area, especially by enabling global competitiveness, productivity, and efficiency;
- 2. Increase the safety of the transportation system for motorized and non-motorized users;
- 3. Increase the security of the transportation system for motorized and non-motorized users;
- 4. Increase the accessibility and mobility of people and for freight;
- 5. Protect and enhance the environment, promote energy conservation, improve the quality of life, and promote consistency between transportation improvements and State and local planned growth and economic development patterns;
- 6. Enhance the integration and connectivity of the transportation system, across and between modes, for people and freight;
- 7. Promote efficient system management and operation; and
- 8. Emphasize the preservation of the existing transportation system.
- 9. Improve the resiliency and reliability of the transportation system and reduce or mitigate stormwater impacts of surface transportation; and
- 10. Enhance travel and tourism.



Projects that either directly or indirectly support these goals are identified accordingly.

# SFY 2024/25 FUNDING SUMMARY

Funding for operations of UCTC are provided through the New York State Department of Transportation under the recently adopted Federal Fixing America's Surface Transportation Act (FAST Act), the most recent law amending and establishing Federal surface transportation policy and funding authorizations. Funds are allocated on a formula basis to the 14 MPOs that exist within New York State. The operating budget for UCTC is embedded within the Ulster County Planning Department's budget and managed by the Director of the Ulster County Planning Department.

The majority of funding included in the UCTC UPWP is provided by FHWA Metropolitan Planning Funds (PL) and FTA §5303 Metropolitan Planning Program (MPP) funds. The PL funds are used by MPOs for developing long-range metropolitan transportation plans, transportation improvement programs, and to implement a planning process as described in 23 USC Section 134.

MPP funds are used for activities related to planning for transit systems. MPP funds are apportioned to states by a formula that includes each state's urbanized area population in proportion to the total urbanized area population for the nation, as well as other factors. States can receive no less than 0.5 percent of the amount apportioned. These funds, in turn, are sub-allocated by NYSDOT to MPOs by a formula that considers each MPO's urbanized area population, their individual planning needs, and a minimum distribution.

New York State's anticipated total allocation of Federal transportation planning funds for the 2024-2025 year is \$44.7 million. This is comprised of \$33,218,608 in FHWA PL funds and \$11,561,795 in FTA MPP funds. A portion of the overall state allocation is set aside for joint planning activities, referred to as "shared cost initiatives;" \$200,000 in FHWA PL funds are committed directly to such projects. This UPWP has been developed using the FHWA and FTA funding allocations for FFY 2024-2025 as recommended by NYSDOT. These amounts are subject to change based on Congressional action on transportation funding. Should this occur, UCTC would, as required, amend the 2024 UPWP to reflect any changes in the authorized funding levels.

### SHARED COST INITIATIVES/STATEWIDE PLANNING AND RESEARCH FUNDS

The New York State Association of MPOs (NYSAMPO) and NYSDOT routinely pool a portion of their federal metropolitan planning funds to undertake planning tasks of statewide significance. These projects, known as Shared Cost Initiatives (SCI), are funded through a combination of FHWA and FTA planning funds and NYSDOT Statewide Planning and Research (SPR) funds, depending on the subject and sponsor. The MPOs and the NYSDOT Policy and Planning Division jointly identify potential tasks, reach consensus on priorities for the year, and develop a scope of work for each selected task. Most of these projects are undertaken by a consultant under contract with one of the MPOs or NYSDOT. The SCI/SPR tasks that UCTC will participate in during the 2024-2025 fiscal year include the following tasks:

#### NYSAMPO Staff Support

• Objective: Provide administrative and technical support for NYSAMPO efforts, including working groups.



- Cost: \$300,000 total (\$200,000 FHWA PL / \$40,000 toll credits; \$80,000 FHWA SPR / \$20,000 State match)
- Lead Agency: Capital Region Transportation Council

#### NYSAMPO Staff Training

- Objective: Provide relevant training and professional development opportunities for the staffs and member agencies of MPOs.
- Cost: \$140,636 total (\$45,953 FHWA PL / \$9,191 toll credits; \$94,683 FTA MPP / \$23,671 NYSDOT IKS)
- Lead Agency: Genesee Transportation Council

#### AMPO Dues

- Objective: Ensure that MPOs are aware of and considered in the development of national transportation policy.
- Cost: \$55,222 total (\$55,222 FHWA PL / \$11,044 toll credits)
- Lead Agency: Binghamton Metropolitan Transportation Study

#### UCTC FEDERAL AID

UCTC's 2024/25 Federal funding allocation for the period April 1, 2024 to March 31, 2025 is a total of **\$461,223 in FHWA (PL) funds** and a total of **\$58,068 in FTA Section 5303 (MPP) funds.** All of these funds (**\$519,291**) are available for programming in the 2024/2025 UPWP. UCTC also has federal funds available from previous years; these funds represent previous savings that are available to the Council for programming as needed. Combined, the total dollars available for programming in the 2024/25 program include **\$1,142,000** in PL funds and **\$289,686** in FTA 5303 funds. UCTC will program a total of **\$680,777** of previous savings of FHWA PL Funds; combined with the allocation of **\$461,223** the proposed UCTC PL SFY2024 Program Budget is **\$1,142,000**, with **\$205,622** remaining as Unprogrammed Balance (savings). UCTC will program a total of **\$231,681** of previous savings of FTA 5303 funds, combined with the allocation of **\$58,068** the proposed UCTC FTA 5303 SFY 2024 Program Budget is **\$289,686** with **\$0** remaining as Unprogrammed Balance. Refer to Table 1 of the Appendix for a full listing of UCTC Federal Aid allocations and savings.

#### MATCHING FUNDS

Non-federal match is required to be provided per host agency agreements with NYSDOT, FHWA Federal-Aid Project agreements and FTA MPP grant awards. The MPO host agencies are required to document local matching funds and local matching In-Kind Services (IKS). NYSDOT will monitor MPO billings throughout the UPWP year to ensure that the appropriate level of local match is being provided. NYSDOT provides the PL match through Toll Credits, which is a "soft match" – no project costs are incorporated into the project as part of the non-Federal share. The FTA MPP grant funds must be programmed in UPWP budget tables by ALI code, with the following share breakdown for each: 80% federal; 15% state; 5% local.

#### UCTC CARRYOVER BALANCE

The annual carryover or un-programmed balance refers to federal funds allocated to the MPO that have not been committed to a specific purpose and therefore represent savings for future use. MPOs require flexibility to reserve funds for a variety of reasons, such as large upcoming studies or tasks, staffing changes, billing fluctuations or other unforeseen circumstances when managing UPWP funds. UCTC estimates that an un-programmed balance (savings) of **\$205,622** in FHWA PL. This amount represents a continued effort to draw down savings from previous years in order to limit the amount of carryover funding. A



target of roughly one year of staff salary and fringe expenses are typically maintained as unexpended (roughly \$250,000) year to year. UCTC will continue to identify potential transportation planning needs for unprogrammed funds over the course of the state fiscal year. This may include additional dollars to be made available for new contracts that emerge mid-year or for tasks identified in this UPWP that need additional funds based on consultant responses and/or requested expanded scope of services.

UCTC anticipates \$0 available in savings from FTA 5303 funds in the SFY2024/25 UPWP.

# SFY 2024/25 WORK PROGRAM

The work program areas identified below are listed by FTA Task Code for SFY 2024/25.

FTA Task Code	Program Area
44.21.00	Program Support and Administration
44.22.00	General Development and Comprehensive Planning
	Long Range Transportation Planning (LRTP – Metropolitan and Statewide)
44.23.00	• 44.23.01 – LRTP System Level
	• 44.23.02 – LRTP Project Level
44.24.00	Short Range Transportation Planning
44.25.00	Transportation Improvement Program (TIP)
44.27.00	Other Activities*

#### PROGRAM AREA BY FTA TASK CODE

\*FTA tasks are integrated under the Other Activities category.

The total task cost identified for each work item includes New York State and Ulster County funds as a local match. A summary budget for each FTA Task Code is provided in Table 5 (page VIII). The total UCTC program including all matching requirements is **\$1,744,529** for SFY 2024/25. New York State provides a soft match for efforts in the UPWP. The total program absent the State and local match (Federal portion (FHWA + FTA) only) is **\$1,431,686**. Unless otherwise noted, UCTC is the lead agency for all projects undertaken within this UPWP.



# 44.21.00 PROGRAM SUPPORT AND ADMINISTRATION

*Program Support and Administration* includes basic overhead, program support, and general administrative costs directly chargeable to the FHWA or FTA project, i.e., direct program support, administration, interagency coordination, citizen participation, public information, local assistance, Unified Planning Work Program (UPWP) development, etc.

### 44.21.01: Program Support and General Administration

This task includes all program management and organizational development activities, staffing committees, planning and programming meetings, communicating and coordinating with local, County, Federal and State agencies, and general day-to-day operations of UCTC. Also included are capital needs such as office equipment, computer and software purchases, expenses such as travel and overhead, and supplies such as paper and ink cartridges. Other program support and coordination activities under this category include: routine website development and maintenance; attendance at NYSAMPO Director's meetings; preparing MPO meeting agenda and minutes; and preparation for committee and subcommittee meetings.

44.21.01: Program Support and General Administration						
	Federal Share	Local Share	Total	State Soft Match		
Total Project Cost	\$87,200	\$4,590	\$105,558	\$13,768		
	Federal share includes <b>\$60,000</b> for task total plus <b>\$27,200</b> for indirect office expenses, travel and equipment/supplies as detailed in Tables IV & V of the Appendix					
<b>Deliverables:</b> Committee and subcommittee meeting agendas, minutes, contract documents, and web updates. All UCTC travel, training, supplies and indirect costs are included.						
Schedule:						

Total project cost includes resources necessary to cover staff time, expenses and consultant procurement (if necessary).

### 44.21.02: Unified Planning Work Program (UPWP) Development

The Unified Planning Work Program (UPWP) is a summary of transportation planning tasks proposed annually in support of the goals, objectives, and recommendations of UCTC's Year 2045 Long Range Transportation Plan. This task involves the assessment of work completed in the previous year, anticipated tasks and projects needing completion in the next SFY, a financial analysis of planning funds available, staffing and work load assessment, meeting with local, State and Federal officials to discuss cooperative working partnerships, and the preparation, printing and distribution of the draft and final UPWP document. Administration of UPWP amendments is also included.

44.21.02: Unified Planning Work Program (UPWP) Development					
	Federal Share	Local Share	Total	State Soft Match	
Total Project Cost	\$7,000	\$368	\$7,368	\$1,105	
Deliverables:	<b>Deliverables:</b> Draft and Final UPWP documents will be prepared and distributed for review and adoption. Amendments will be made as necessary				
Schedule: This is an annual activity, October 2024 – March 2025					

Total project cost includes resources necessary to cover staff time, expenses and consultant procurement (if necessary)



### 44.21.03: Periodic Reporting

Periodic reporting is comprised of developing progress reports and the preparation of payment reimbursement requests. Staff provides other required information to Ulster County, NYSDOT, FHWA, and FTA for periodic audits of federally funded programs and grants.

44.21.03: Periodic Reporting						
	Federal Share	Local Share	Total	State Soft Match		
Total Project Cost	\$8,000	\$421	\$8,421	\$1,263		
Deliverables:	Quarterly finance reports, s be prepared and circulated		d semiannual narrative	e progress reports will		
Schedule:	This is an ongoing activity, A	April 2024 – March 2025				

### 44.21.04: Public Participation Activities

The UCTC continues to implement and evaluate public involvement strategies throughout the year. This task includes activities such as the implementation of meetings and other events intended to engage and involve the public, web site development and maintenance, advertisement of public meetings in the local newspapers and on cable access television, and the development of press releases. In addition, UCTC will strive to expand its public outreach activities through the identification of innovative education programs and the formation of strategic partnerships with member organizations to leverage existing resources and expertise in the areas of traffic, bicycle and pedestrian safety.

44.21.04: Public Participation Activities						
	Federal Share	Local Share	Total	State Soft Match		
Total Project Cost	\$2,500	\$132	\$2,632	\$395		
Deliverables:	Web site updates, press rele performed periodically	eases, public advertisemen	ts for upcoming UCTC a	activities will be		
Schedule:	This is an ongoing activity, A	April 2024 – March 2025				

Total project cost includes resources necessary to cover staff time, expenses and consultant procurement (if necessary)

### 44.21.05: Transportation Management Area Coordination

This task covers our administrative work to meet TMA planning requirements for the Poughkeepsie-Newburgh NY Urban Area. This includes participating in TMA meetings, sharing information with OCTC and UCTC staff and other TMA partners, and collaborating on matters related to the TMA. As a member of the TMA, we will work closely with our partners to sub-allocate FTA Section 5307 (Urbanized Area Formula), Section 5310 (Enhanced Mobility of Seniors and Individuals with Disabilities), and Section 5339 (Bus and Bus Facilities) funding to local providers. TMA-related work on specific tasks such as the Congestion Management Process (CMP), Regional Transit Plan, and Regional Freight Analysis are listed under separate tasks.

The TMA maintains a website through ESRI's ArcGIS Hub that is used to engage the public and stakeholders.<sup>4</sup> We will keep using this site as a tool to introduce visitors to the TMA and present joint planning products such as the Congestion Management Plan and Regional Freight Analysis.



<sup>&</sup>lt;sup>4</sup> https://mid-hudson-valley-transportation-management-area-ocnygis.hub.arcgis.com/

44.21.05: Transportation Management Area Coordination					
	Federal Share	Local Share	Total	State Soft Match	
Total Project Cost	\$11,000	\$579	\$11,579	\$1,737	
Deliverables:	TMA quarterly meetings, ac coordination with NYSDOT,		d TMA planning activiti	es in close	
Schedule:	This is an ongoing activity, A	April 2024 – March 2025			

Total project cost includes resources necessary to cover staff time, expenses and consultant procurement (if necessary)

#### 44.21.06: Professional Development

Professional development and training help to improve staff performance. Professional development opportunities periodically emerge throughout the year and UCTC benefits when staff works to enhance knowledge and skills needed to do the work of the UCTC effectively. Types of training opportunities staff may attend in the coming year include traffic count workshops, transportation planning seminars, statewide MPO staff meetings, statewide and national planning conferences, transportation modeling workshops, strategies for effective office management, and other specialized training opportunities.

44.21.06: Professional Development						
	Federal Share	Local Share	Total	State Soft Match		
Total Project Cost	\$3,500	\$184	\$3,684	\$553		
Deliverables:	Staff attendance at conferen Federal Highway Administr Transportation (NYSDOT); National Association of Dev New York State Chapters of transportation-related wor applications utilized by staf	ration; Federal Transit Adm the Association of Metropo relopment Organizations (N f the American Planning Ass kshops; and training associ	ninistration; New York olitan Planning Organiz NADO); the New York S sociation (APA); other	State Department of ations (AMPO); the tate MPO association; regional		
Schedule:	This is an ongoing activity, .	April 2024 – March 2025				



# 44.22.00: GENERAL DEVELOPMENT AND COMPREHENSIVE PLANNING

*General Development and Comprehensive Planning* includes the costs of activities specifically emphasizing regional policy and system planning for non-transportation functional areas, including the development and maintenance of related data collection and analysis systems, demographic analysis and non-transportation modeling, and forecasting activity, e.g., land use, housing, human services, environmental and natural resources, recreation and open space, public facilities and utilities, etc.

# 44.22.01: Ensuring Compliance and Conformity with Federal and State Transportation Rules and Regulations and Performance Monitoring

The purpose of this task is to continually review requirements of the MPO about maintaining compliance with all applicable Federal and State transportation rules and regulations, including Federal performance-based planning targets, targets as identified in the UCTC Long Range Transportation Plan, compliance with Title VI of the Civil Rights Act, as well as the UCTC Operating Procedures. In doing so, staff will gather and analyze transportation data necessary to monitor the performance of the local transportation system based on the parameters set forth in those rules and regulations. UCTC will use data to measure progress towards meeting short- and long range goals for specific issues such as highway and bridge conditions, transportation safety, walking and bicycling infrastructure, transit use, traffic congestion, project delivery, and natural resource protection. Under the recently approved IIJA, housing has been added to the scope of the MPO planning process in a variety of ways, which has not been a component to date. Exploring how housing should be integrated into the metropolitan planning process will likely be addressed. It is further anticipated that guidance addressing decennial urban area boundary adjustment will be delivered during SFY23 as well, providing initiative to develop any necessary changes to the Kingston Urbanized Area Boundary.

44.22.01: Ensuring Compliance and Conformity with Federal and State Transportation Rules and Regulations					
	Federal Share	Local Share	Total	State Soft Match	
Total Project Cost	\$8,500	\$447	\$8,947	\$1,342	
<b>Deliverables:</b> Functional classification map amendments as necessary; additional informational bulletins, presentations and updates as necessary or requested					
Schedule:	This is an ongoing activity, A	April 2024 – March 2025			

Total project cost includes resources necessary to cover staff time, expenses and consultant procurement (if necessary)



### 44.22.02: Demographic and Economic Data Analysis and Forecasting

Staff will continue to monitor and analyze available demographic and economic news and data releases including the US Census and American Community Survey (ACS). Other relevant data warehouses such as the NYS Department of Labor, Global Insights, Hudson Valley Economic summary, etc will also be monitored to support UCTC-related planning initiatives. These data will inform ongoing studies and be utilized in the maintenance of the UCTC Transportation Model (TransCAD). Data requests from UCTC members and the general public specifically relevant to Census products will also be covered under this task.

44.22.02: Data Analysis and Forecasting						
	Federal Share	Local Share	Total	State Soft Match		
Total Project Cost	\$2,500	\$132	\$2,632	\$395		
Deliverables:	Perform data analysis for ne with NYS Department of La			nity Survey and interact		
Schedule:	This is an ongoing activity, A	April 2024 – March 2025				

Total project cost includes resources necessary to cover staff time, expenses and consultant procurement (if necessary)

#### 44.22.03: Transportation Equity Analysis

The UCTC Long Range Transportation Plan recognizes that negative health effects related to the transportation system can fall hardest on vulnerable members of the community, such as low-income residents, minorities, children, persons with disabilities, and older adults. Households in low-income areas typically own fewer vehicles, have longer commutes, and have higher transportation costs. In response, Goal 8 of the UCTC 2045 Long Range Transportation Plan seeks to "ensure equity in the transportation planning process." Task 44.22.03 will allow staff to monitor and analyze national, regional, and local trends addressing the subject of transportation equity and examine and disseminate available data relevant to the subject area.

44.22.03: Transportation Equity Analysis						
	Federal Share	Local Share	Total	State Soft Match		
Total Project Cost	\$4,000	\$211	\$4,211	\$632		
Deliverables:	Perform data analysis for ne with NYS Department of La			nity Survey and interact		
Schedule:	This is an ongoing activity, A	April 2024 – March 2025				

Total project cost includes resources necessary to cover staff time, expenses and consultant procurement (if necessary)

#### 44.22.05: Americans with Disabilities Act Coordination and Compliance

The purpose of this effort is to assist UCTC members to better understand their roles and responsibilities to provide accessible transportation facilities under the Americans with Disabilities Act of 1990 (ADA) and the Rehabilitation Act of 1973 (Section 504). Public rights-of-way and facilities are required to be accessible to persons with disabilities through Section 504 of the Rehabilitation Act of 1973 and Title II of the Americans with Disabilities Act of 1990. These statutes mean that the agency must provide pedestrian access for persons with disabilities to the agency's streets and sidewalks, whenever a pedestrian facility exists. Regulations implement this requirement by imposing standards for accessible features such as curb cuts, ramps, continuous sidewalks, and detectable warnings. All State and local governmental agencies must provide pedestrian access for persons with ADA Title II. 42 U.S.C. §12131(1). Federal,



State, and local governments must provide pedestrian access for persons with disabilities in compliance with Section 504 standards (29 U.S.C. §794(a)). The ADA requires public agencies with more than 50 employees to make a transition plan (28 CFR §35.150(d)). Efforts will therefore be extended to assist members with the development of data and discourse that will aid in ADA compliance, including inventory of existing facilities and their present condition as well as critical gaps.

44.22.05: Americans with Disabilities Act Coordination and Compliance					
	Federal Share	Local Share	Total	State Soft Match	
Total Project Cost:	\$2,500	\$132	\$2,632	\$395	
Deliverables:	Conduct ADA assessment warrants	s, training, and coordinatic	on of compliance as m	ember demand	
Schedule:	This is an ongoing activit	y; April 2024– March 2025			

Total project cost includes resources necessary to cover staff time, expenses and consultant procurement (if necessary)

#### 44.22.06: Ulster County Traffic Safety Board

Article XL of the Ulster County Charter establishes a Traffic Safety Board as set forth in Article 43 of Vehicle and Traffic Law of New York State. The Charter states that "The Traffic Safety Board" shall advance traffic and transportation safety, including pedestrian and nonmotorized transport, through study, advocacy and public education in accord with the provisions of the New York State Vehicle and Traffic Law and local law and perform other duties that may be assigned to it by the County Executive and the Legislature. The Board shall further prioritize safety concerns based on relative risk to people using major modes of transportation such as walking, cycling and/or other nonmotorized and motorized transport." This task will allow for UCTC staff support of the Ulster County Traffic Safety Board. Tasks include attendance of regular TSB meetings, TSB administrative support as requested and agreed upon, data procurement and analysis, and other services as appropriate, necessary and available.

14.22.06: Ulster County Traffic Safety Board					
	Federal Share	Local Share	Total	State Soft Match	
Total Project Cost:	\$20,000	\$1,053	\$21,053	\$3,158	
Deliverables:	Attend TSB meetings, provide data and analysis, administrative support, and other resources as appropriate or necessary				
Schedule:	This is an ongoing activity, April 2024 – March 2025				





# 44.23.00: LONG RANGE TRANSPORTATION PLANNING

# 44.23.01: LONG RANGE TRANSPORTATION PLANNING - SYSTEM LEVEL

*System Level Long Range Planning* includes the costs of activities specifically emphasizing long range transportation system planning and analysis, e.g., long range travel forecasting and modeling including appropriate database development and maintenance for transportation in the entire metropolitan area or State, system analysis, sketch planning, system plan development, reappraisal or revision, and all long-range, Transportation System Management (TSM) activities.

### 44.23.01-01: UCTC Year 2050 Long Range Transportation Plan – Part Consultant Study

UCTC is required by Federal law to update its LRTP at least once every five (5) years; the most recent iteration –*Plan* 2045 – was completed in September of 2020. The LRTP gives citizens and decision makers a structured means to be thoughtful about the role that transportation will play in the future. The LRTP is both a statement of policy and an investment plan: it states how available funds are best used to meet regional priorities. The document establishes a regional vision and goals for transportation planning and programming, which thereby creates the framework for establishing the projects, strategies and actions that are necessary to realize that vision. This task will allow MPO staff to publicize and distribute the document, monitor MPO conformance to performance measures, evaluate how day-to-day activities meet the requirements of the Plan, conduct any necessary revisions, and prepare for the next Plan update, due for completion no later than September 30, 2024.

44.23.01-01: UCTC Year 2050 Long Range Transportation Plan						
	Federal Share	Local Share	Total	State Soft Match		
Total Project Cost:	\$130,000	\$6,842	\$136,842	\$20,526		
\$98,574 available for consultant assistance						
Deliverables:	<b>liverables:</b> Consultants FHI Studios under contract to develop a comprehensive public outreach program in 2024 to inform the Year 2050 LRTP Update; update of the 2045 Plan using the latest data; distribution and publication of LRTP document to meet federal compliance.					
Schedule:	The update is required to be (document publication and d					

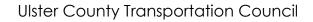
Total project cost includes resources necessary to cover staff time, expenses and consultant procurement (if necessary)

20

### 44.23.01-02: Congestion Management Planning Process (CMP) Participation and Support

The UCTC will continue its work with OCTC and DCTC to publish follow-on technical reports in support of the Mid-Hudson Valley TMA Congestion Management Process (CMP). The CMP establishes a four-step process to measure, define, locate, and manage congestion on the National Highway System. The TMA's CMP includes a macro-level analysis to identify the most congested areas in the region. For Dutchess County, we followed this with a micro-level investigation of the congested areas identified in the region-wide screening.

For 2024-2025, we will explore a second iteration of this process, which would include a macro-level screening of the county to measure overall congestion followed by a micro-level analysis of identified congested areas. However, we may delay this process if data for non-federal aid roads is still not available or if the available travel time data does not cover a sufficient post-pandemic time-period to mitigate anomalies.



As part of our CMP work, we will continue to work closely with the NYSAMPO Modeling Working Group and the University at Albany's AVAIL team to improve the functionality of its portal to the National Performance Management Research Data Set (NPMRDS). The NPMRDS, which is based on wireless vehicle probe data, is procured by FHWA to assist states and MPOs with measuring travel performance on the National Highway System (NHS), and includes archived speed and travel time data matched to location data.

This task also addresses staff support of state, regional, and local Travel Demand Management (TDM) activities, including the 511NY Rideshare program, 511NY website, and other NYSDOT TDM strategies to reduce single occupant vehicle travel and, in turn, reduce traffic congestion and energy consumption.

44.23.01-02: Congestion Management Process Participation and Support					
	Federal Share	Local Share	Total	State Soft Match	
Total Project Cost:	\$5,000	\$263	\$5,263	\$789	
<b>Deliverables:</b>	CMP technical memos: April 2021 – March 2022); TDM Activities				
Schedule:	This is an ongoing activity, April 2024 – March 2025				

Total project cost includes resources necessary to cover staff time, expenses and consultant procurement (if necessary)

### 44.23.01-03: Regional Freight Planning

This task covers our work to study freight trends across the region and county. Since 2021, the DCTC, OCTC, and UCTC have collaborated on gathering and analyzing available freight data for the region. This work, done through a freight subcommittee made up of staff from the three MPOs, culminated in a TMA Regional Freight Analysis that summarizes the state of freight movement in the region. While it represents a critical first step in our freight work, it does identify data gaps that we hope to close by exploring data from other sources such as the American Transportation Research Institute (ATRI), Replica, and/or StreetLight. Specifically, these resources will provide us with better visibility on the origins and destinations of freight in the region, along with freight volumes. Using this data, we will continue to assess regional freight activity and its effects on the transportation system, specifically as it relates to safety and reliability. Some of this will be informed by the State's Freight Plan that will be updated in 2024-2025.

The TMA maintains an online mapping platform, using ESRI's ArcGIS Hub, that is being used to engage the freight community and present information about freight to the public. It will also serve as a tool to introduce visitors to the MPOs and the TMA planning process. We will continue to update this platform and use it to serve as a central clearinghouse for other TMA planning products such as the CMP and regional transit plan. The three MPOs will continue to refine their contact database of freight operators and engage them during the year.

44.23.01-03: Region	nal Freight Planning				
	Federal Share	Local Share	Total	State Soft Match	
Total Project Cost:	\$23,500	\$1,237	\$24,737	\$3,711	
	\$15,000 in PL funds availabl	e for consultant procurement	t; \$8,500 available for sta	aff assistance	
Deliverables:	Analysis of regional freight data (April 2024-March 2025)				
Responsible Agencies	UCTC, DCTC, OCTC & NY	SDOT			
Schedule:	This is an ongoing activity, .	April 2024 – March 2025			

Total project cost includes resources necessary to cover staff time, expenses and consultant procurement (if necessary)



### 44.23.01-04: Traffic Monitoring Program – Part Consultant Study

Staff will continue to work with Ulster County Department of Public Works, NYSDOT, and local municipalities to implement UCTC's Traffic Monitoring Program (TMP). The TMP is an important component of the overall transportation planning process. Traffic count data is used to help calibrate the Ulster County travel demand model (TransCAD), supports short- and long-range Congestion Management Process (CMP) goals and objectives, and assists in crash analysis and pavement management activities. An annual TMP report will be produced, distributed and made available on the UCTC web site. This work also includes crash analysis and data requests. Research and evaluation of possible bicycle/pedestrian counts of the non-motorized trail system will also be included.

44.22.01-04: Traffic Monitoring Program (Part Consultant Study)						
	Federal Share	Local Share	Total	State Soft Match		
Total Project Cost	\$40,000	\$2,105	\$42,105	\$6,316		
	\$35,000 available for consul	tant procurement				
Deliverables:	<b>Deliverables:</b> Annual UCTC Traffic Monitoring Report and associated datasets					
Schedule:	Schedule: This is an annual activity, May 2024 – February 2025					

Total project cost includes resources necessary to cover staff time, expenses and consultant procurement (if necessary)

#### 44.23.01-05: Ulster County Road Safety Planning and Analyses

A significant number of crashes occur on rural/local roads where it is often difficult to isolate high-crash locations. Issues such as narrow lanes, absence of shoulders, nonexistent clear zones, or worn or obsolete pavement markings and signage are not uncommon. Similarly, resources to address the problems are often limited. Leveraging baseline data established through the Ulster County Road Safety Plan (2021), this project will utilize data-driven approaches to identify persistent roadway safety problems throughout Ulster County by examining crash trends and characteristics to focus on specific emphasis areas. Characteristics such as type of common crashes, contributing circumstances, and facility location will be taken into consideration. An analysis of crashes at railroad intersections and corridors will as be included in the plan. The result will be a detailed data analysis followed by a transportation safety plan based on the results of the data analysis, which may include a full road safety audit for the location. Additional activities include an update to the original Road Safety Plan to address new planning and data requirements outlined in the federal IIJA under the Safe Streets for All program.

44.23.01-05: Ulster County Road Safety Action Plan and Analyses – Part Consultant Study					
	Federal Share	Local Share	Total	State Soft Match	
Total Project Cost	\$95,000	\$5,000	\$100,000	\$15,000	
	\$85,000 remaining for consultant payment				
Deliverables:	Road Safety Plan Update;				
Schedule:	Conducting local safety anal 2024	yses will be an ongoing ef	fort; updated Road Safe	ty Plan to begin in	
Project Status	Safety Plan update to be cor	npleted within 6 months c	of contract initiation; oth	ner activities ongoing	



# 44.23.02: LONG RANGE TRANSPORTATION PLANNING - PROJECT LEVEL

*Project Level Long Range Planning* includes the costs of activities specifically emphasizing long range project level planning and analysis, e.g., corridor and subarea studies, cost effectiveness studies, feasibility and location studies, and the preparation of related draft environmental impact studies.

## 44.23.02-01: Community Transportation Planning Assistance

This task is designed to ensure that communities understand the fundamental link between transportation and land use. The task will provide planning and design assistance as well as educational training for communities in developing their comprehensive plans, establishing design parameters for major projects, establishing access management and pedestrian/bicycle provisions in land use controls, and assisting in decision-making for capital investments and designs that become part of or impact the transportation system. UCTC will provide support to local committees and the county which may include basic GIS analysis and map development for local and county offices, identification of and planning for regionally significant new development proposals with likely transportation implications. In addition, UCTC will assist the traffic safety board in its efforts to promote safe transportation within the county under this category.

44.23.02-01: Community Transportation Planning Assistance					
	Federal Share	Local Share	Total	State Soft Match	
Total Project Cost:	\$45,000	\$2,368	\$47,368	\$7,105	
Deliverables:	Planning guide memoranda related to transportation and community development, attendance at local meetings and educational seminars on transportation planning				
Schedule:	Ongoing activity, April 2024	– March 2025			

### 44.23.02-02: Transportation Infrastructure Resiliency and Vulnerability Assessment Planning

*Transportation resiliency* refers to the transportation system's ability to accommodate variable and unexpected conditions without catastrophic failure. The subject is particularly relevant in Ulster County as the frequency and severity of extreme weather events appears to be increasing. The purpose of this study effort is to determine the vulnerability of the region's various transportation infrastructure assets to natural and manmade hazards and propose solutions for preventing and/or mitigating the impacts of hazard events on those assets. GZA geotechnical and environmental services group completed UCTC's first assessment utilizing the FHWA Vulnerability Assessment and Adaptation Framework, which is primarily a macro-level risk assessment of transportation assets. This initial phase of the project is complete; in 2023, UCTC staff applied to the FHWA Promoting Resilient Operations for Transformative, Efficient, and Cost-Saving Transportation (PROTECI) Formula Program for a phase 2 vulnerability study that, if awarded, would address micro-level follow-on activities as well as activities associated with IIJA compliance associated with resiliency. PROTECT planning grants are 100% federally-funded, therefore UCTC would only provide funding for necessary staff time if awarded in 2024.

44.23.02-02: Transportation Infrastructure Resiliency and Vulnerability Assessment Planning						
	Federal Share	Local Share	Total	State Soft Match		
Total Project Cost	\$10,000	\$526	\$10,526	\$1,579		
	\$5,000 remains for consulta	nt services				
Deliverables:	Conduct assessments of transportation asset vulnerability to extreme weather events; study options for improving resiliency of transportation facilities or systems					
Schedule:	First phase of the project is complete; funds will be used for staff project management time associated with initiation of PROTECT planning grant if awarded during the 2024-2025 period					



### 44.23.02-03: Town of Ulster Route 9W Corridor Management Plan – Part Consultant Study

The Route 9W Corridor Management Plan will focus on traffic signal timing and coordination, access management, pedestrian safety, lane configuration, alternative traffic scenarios and aesthetics along the Rte. 9w corridor in the Town of Ulster from the 9W intersection with Ulster Avenue north to Leggs Mills Road in the hamlet of Lake Katrine. The project will seek to evaluate existing traffic conditions, flows, and land uses for the areas immediate to and surrounding Rte 9W and formulate a series of recommendations to improve the traffic functionality within the study area, including a prioritization of potential projects, identification of responsible parties, and preparation of planning-level cost estimates. The effort will be sensitive to the needs of all road users, including bicyclists, pedestrians and transit. The project is ongoing and is expected to be completed by March 30, 2024.

44.23.02-03: Town of Ulster Route 9W Corridor Management Plan					
	Federal Share	Local Share	Total	State Soft Match	
Total Project Cost	\$30,000	\$1,579	\$31,579	\$4,737	
	\$25,000 available for remain	ning payments on consultar	nt contract		
<b>Deliverables:</b>	<b>Deliverables:</b> Draft and final corridor management plan				
<b>Schedule:</b> Project is 80% complete as of December 31, 2023; anticipated date of completion 3/30/24					

Total project cost includes resources necessary to cover staff time, expenses and, if necessary, consultant procurement

#### 44.23.02-04: Rte 44/55 Corridor Management Plan

This effort will examine US Route 44/55 in the Towns of Rochester and Gardiner from US Rte. 209 to Rte 299. Emphasis will be on the traffic generated by the influx of tourism due to destinations including the Mohonk Preserve and Mountain House, Minnewaska State Park and trailheads, and the Shawangunk Mountain Scenic Byway and its associated scenic overlooks. The need is further detailed in the 2020 UCTC Road Safety Analysis which identified the 'hairpin' curve of Rte 44/55 as a top crash location in Ulster County. Data including traffic volumes, crash history and location, origin/destination data may be examined. The goal of the project is to identify what problems may exist and to provide local leaders and other stakeholders with information to better manage seasonal traffic patterns, reduce congestion, and reduce serious traffic injuries and fatalities.

44.23.02-04: Rte 44	/55 Corridor Management	Plan		
	Federal Share	Local Share	Total	State Soft Match
Total Project Cost	\$67,500	\$3,553	\$71,053	\$10,658
	\$65,000 available for consul	'tant contract		
Deliverables:	Draft and final corridor mai	nagement plan		
Schedule:	This project has not yet con execution	nmenced; anticipated date	of completion is 14 mo	nths after contract

#### 44.24.02-07: Albany & Ulster Avenue Corridor Management Plan – Part Consultant Study

This effort will develop a corridor management plan for Albany and Ulster Avenues from the roundabout in the City of Kingston to Route 9W in the Town of Ulster, roughly 2.2 miles. This roadway is classified as an Urban Principal Arterial with AADT of 18,000 in the south to 23,000 in the North (2019 counts). The roadway is characterized by low to medium-density commercial development with frequent driveway openings and intersections. The corridor contains 8 signalized and 17 unsignalized intersections, and averages about 80 driveway connections per mile. There is generally no access management. Posted speed is 30 mph. There are 2 lanes in the south and 4 through lanes in the north. The roadway is auto centric with minimal pedestrian facilities and no bicycle facilities.



The proposed study will engage the public to help document the corridor condition, identifying transportation related problems and opportunities that may exist. It will present concept-level alternatives to serve as the basis for future design work, which could ultimately lead to construction of needed improvements that result in a safer and more efficient transportation corridor that better meets the needs of all users.

44.24.02-07: Albany & l	JIster Avenue Corridor Man	agement Plan – Part C	onsultant Study – P	art Consultant
Study				
	Federal Share	Local Share	Total	State Soft Match
Total Project Cost:	\$126,000	\$6,632	\$132,632	\$19,895
	\$120,000 available for consu	ltant assistance		
Deliverables:	Draft and final corridor man	agement plan		
Schedule:	This project has not yet commenced; anticipated date of completion 14 months after contract execution			

# 44.24.00: SHORT RANGE PLANNING

*Short* Range Planning includes activities specifically emphasizing short range transportation system or project planning and analysis proposed in the next three to five years, i.e., management analyses of internal operations such as management/administration, maintenance, personnel, and labor relations; service planning including appropriate data base development and maintenance; financial management planning, including alternative farebox policies; and all short range Transportation System Management (TSM) activities including vanpool/ridesharing, high occupancy vehicles, parking management, etc.

# 44.24.01: Conduct Transportation Impact Reviews and Encourage Sustainable Development Policies

UCTC defines sustainable transportation as "creating sustainable communities, addressing issues associated with quality of life, livability, and social equity. A key component of creating livable communities is having transportation choices available to everyone." Recognition of the importance of neighborhood character, community, and social justice in the planning and execution of transportation investments has therefore been integrated into the process itself when it is done well." This element includes working with county and local planning boards, to provide evaluations on the impact of proposed development projects on the transportation system and the inclusiveness of project elements for all users of the transportation system that now includes the location and affordability of housing. Coordinate meetings on proposed projects in a manner that allows all agencies to participate as early as possible on project design as it relates to the transportation system and sustainability factors. This "gateway agency" concept will provide early feedback to project sponsors and local governments. The work will also be utilized in presentations before local boards and in project reviews and referral responses by the County Planning Board. Under the recently approved IIJA, housing has been added to the scope of the MPO planning process in a variety of ways, which has not been a component to date; coordination with the county land use referral process will provide the MPO with a clear and useful nexus for integrating housing into



#### the MPO scope.

44.24.01: Conduct Transportation Impact Reviews and Encourage Sustainable Development Policies				
	Federal Share	Local Share	Total	State Soft Match
Total Project Cost	\$40,000	\$2,105	\$42,105	\$6,316
<b>Deliverables:</b>	es: Meetings with project sponsors and agencies, issuance of referral memoranda			
Schedule:	Ongoing activity; April 2024 – March 2025			

Total project cost includes resources necessary to cover staff time, expenses and, if necessary, consultant procurement

### 44.24.02: City of Kingston Rail Safety Program – Part Consultant Study

This project will seek to evaluate the safety of 6 at-grade rail crossings associated with the CSX West Shore Rail Line within the City of Kingston and promulgate recommendations for improvements. Crash history, train volume and frequency, delays to traffic and emergency response, pedestrian and motorist safety, intersection alignment, safety and warning equipment, alternative routing and detour analysis, and potential impacts to neighborhood quality of life will be considered. This project will build upon the foundation of knowledge established under previous UCTC studies focusing on Advanced Train Detection and Rail Road Quiet Zone and Pedestrian Safety studies.

44.24.02: City of Kingston Rail Safety Program					
	Federal Share	Local Share	Total	State Soft Match	
Total Project Cost	\$85,000	\$4,474	\$89,474	\$13,421	
\$80,000 available for consultant procurement					
<b>Deliverables:</b>	Final rail safety study				
Schedule:	New project; completed in approximately 14 months from date of contract execution				

#### 44.24.03: Local Complete Street Planning Assistance – Part Consultant Study

Federal policy changes under the IIJA and FAST reauthorization indicate and increased emphasis on the benefits that complete streets can provide to communities. FAST Act reauthorization also includes new or expanded programs including those that will address "Healthy Streets" that mitigate impacts on the environment; reconnecting communities impacted by historic transportation investments; and 'safe streets and roads for all.' Resources made available under this task code will allow for future complete streets planning initiatives at the local level within multiple activities centers in the UCTC Metropolitan Planning Area. Projects may include complete streets inventories and master plans, public outreach activities, and other activities to support the planning and implementation of local complete and healthy streets projects. Project will utilize \$25,955 from the Infrastructure Investment and Jobs Act Increasing Safe & Accessible Transportation Options Metropolitan Planning Set-Aside requirement.

44.24.03: Local Complete Street Planning Assistance					
	Federal Share	Local Share	Total	State Soft Match	
Total Project Cost	\$75,000	\$3,947	\$78,947	\$11,842	
	\$70,000 available for consultant procurement incl. \$25,955 from the Infrastructure Investment and Jobs Act Increasing Safe & Accessible Transportation Options Metropolitan Planning Set-Aside				
Deliverables:	Selected local complete street improvement plans				
Schedule:	This project has not yet commenced; project completion approximately 14 months from contract execution				



## 44.24.04: On-Call Engineering and Planning Assistance – Part Consultant Study

Funds set aside for this effort will allow UCTC staff to issue a Request for Proposals for a qualified engineering consultant team that would be able to provide transportation engineering and planning services as needed on a set, fixed-rate fee. Services may include: sketch drawing and designs of geometric transportation improvements; signal timing review and analysis; grant review and preparation; transportation safety analyses, including crash analysis, crash avoidance determinations, MUTCD warrant analysis; public presentations and community engagement; GIS data analysis and publication, including ArcHUB dashboard development and maintenance; traffic data monitoring, collection, and analysis; and traffic modeling.

44.24.04: On-Call Engineering and Planning Assistance – Part Consultant Study					
	Federal Share	Local Share	Total	State Soft Match	
Total Project Cost	\$76,000	\$4,000	\$80,000	\$12,000	
\$75,000 available for consultant procurement					
Deliverables:	Selected local complete street improvement plans				
Schedule:	This will be an ongoing activity once commenced, April 2024 – March 2025.				

# 44.25.00: TRANSPORTATION IMPROVEMENT PROGRAM

Every two to three years, UCTC initiates a *Transportation Improvement Program* (TIP) update process to evaluate project priorities against the goals, objectives and recommendations of the Year 2040 LRTP. 2024 will see the need to begin development of a new TIP for the 2025 – 2028 FFY period. The TIP is a five-year fiscally constrained financial plan for implementing prioritized transportation improvements in Ulster County.

### 44.25.01: Monitor and Amend the 2023 – 2027 Transportation Improvement Program (TIP)

The TIP will be monitored for progress of projects funded and UCTC staff will process TIP amendments and prepare and circulate required obligation reports. UCTC staff will organize and facilitate needed TIP Subcommittee meetings, facilitate public involvement efforts, and develop and distribute draft and final TIP documents. Among those documents is the *TIP Amendment Log*, an on-line spreadsheet that tracks changes to projects, thereby acting as an addendum to the most recent iteration of the TIP. TMA programming activities and project development activities are also included within this task. Special attention will be focused to ensure that the TIP reflects the Goals and recommendations in the adopted LRTP.

The UCTC TIP will be updated during this SFY; additional staff resources have therefore been added to address the work.



44.25.01: Monitor a Improvement Prog	ind Amend the 2020 – 2024 ram	and adopt and amen	d the 2020-2024 Trai	nsportation	
	Federal Share	Local Share	Total	State Soft Match	
Total Project Cost	\$20,000	\$1,053	21,053	\$3,158	
Deliverables:	Draft and final TIP amendment documents, Obligation Reports, and meetings with project sponsors to advance TIP projects; initiation of TIP update				
Schedule:	Ongoing activity; April 2024 – March 2025				

Total project cost includes resources necessary to cover staff time, expenses and, if necessary, consultant procurement

#### 44.25.02: Support Discretionary Transportation Grant Programs

Under the FAST Act, the Surface Transportation Block Grant Set-aside Program (formerly the Transportation Alternatives Program (TAP)) will fund non-traditional transportation related projects that include bicycle/pedestrian facilities, historic preservation of transportation related infrastructure, landscaping, environmental mitigation, and Safe Routes to School (SRTS) projects for infrastructure such as sidewalks and signalization as well as educational programs.

For general solicitations associated with these programs, UCTC will distribute and assist in the preparation of applications, provide access to its studies and recommendations, and convene its members to prioritize projects as needed. In addition, UCTC will provide technical assistance and support as prudent in instances when these and other discretionary state and Federal grant programs are identified, such as the New York State Energy Research and Development Authority Cleaner, Greener Communities Grant Program, NY Parks and Trails grant opportunities, the National Park Service Rivers, Trails and Conservation Assistance Program, and other programs that have relevance to the transportation system.

44.25.02: Support Discretionary Transportation Grant Programs					
	Federal Share	Local Share	Total	State Soft Match	
Total Project Cost	\$7,500	\$395	\$7,895	\$1,184	
Deliverables:	Assistance to local governments and others relevant stakeholders for TAP and other similar applications; assisting NYSDOT with review and ranking of project applications				
Schedule:	Ongoing activity; April 2024 – March 2025				

Total project cost includes resources necessary to cover staff time, expenses and, if necessary, consultant procurement

# 44.27.00: OTHER ACTIVITIES

Other Activities includes only those activities unrelated to the specific types of activities described above

# 44.27.01: Support for Shared Cost Initiatives and Statewide Planning and Research Activities

UCTC will continue to support the New York State Association of Metropolitan Planning Organization (NYSAMPO) and Statewide Shared Cost Initiatives (SCIs) through contributions to Statewide Planning and Research (SPR) funds. SPR activities are planning activities that satisfy a specific NYSDOT planning responsibility to the FHWA or are of a statewide benefit. These are fulfilled through seven New York State Association of Metropolitan Planning Organizations (NYSAMPO) Working Groups, and UCTC is a participating member in each (Transit, Safety, Bike and Pedestrian,





Freight, Climate Change, Modeling, and GIS). NYSAMPO and NYSDOT have agreed to set aside a combination of FHWA and FTA funds for agreed-upon SCIs. Funds which are set aside for SCIs and NYSAMPO dues are deducted before MPO funding allocations are awarded and thereby deducted from each MPO's allocation. As such, though not directly funded by UCTC, the Council indirectly supports all SCI projects. These include the following statewide or regional projects being pursued by NYSDOT that will assist UCTC in carrying out the metropolitan transportation planning process:

44.27.01: Support for Shared Cost Initiatives and Statewide Planning and Research Funds						
Federal Share         Local Share         Total         State Soft Match						
Total Project Cost	\$4,800	\$253	\$5,053	\$758		
Deliverables:	SCI project participation as necessary; NYSAMPO consultation and oversight, including Working Group participation and attendance at NYSAMPO meetings					
Schedule:	This is an ongoing activity; April 2024 – March 2025					

SCI/SP&R Project Title	SPR Funding	Description
Continuous Count Traffic Count Program, Zone 3	\$10,321,100	Continuous counts during a 5 year period
Pavement Condition Data Collection Services	\$20,893,900	Collect pavement condition data as necessary to comply w/annual state & federal requirements & NYSDOT pavement management practices & develop & maintain a system to track location, dimension & condition of other highway related assets.
Statewide Coordination of Metropolitan Planning Programs	\$100,000	Support & maintain the ongoing coordination of metropolitan planning programs in NYS for statewide benefit; ongoing collaboration of the 14 MPOs; & on-going coordination of metropolitan & statewide planning programs.
Traffic Data System	\$3,890,100	Implement an automated traffic data management system application.
Probe Data: Floating Car (GPS-based)	\$337,500	Purchase floating car probe data to establish performance targets to assess travel reliability, congestion & emissions & perform other analyses & visualizations of road performance for passenger cars & trucks. Data will be utilized by NYSDOT & MPOs.
NYS Transportation Master Plan	\$2,000,000	Produce an updated, statewide long-range transportation plan to coordinate federal & state transportation planning activities.
Short Count Traffic Count Program (2020-2024)	\$25,613,607	Provide for collection of traffic data in NYSDOT Regions 1 - 11 (divided into Zones).
NPTS, CTPP, Intercity Travel (ATS) and Travel Patterns for NYS	\$3,580,616	Establish a research & analysis capability with Oak Ridge National Labs (ORNL), Center for Transportation Analysis, to assist NYS in analyzing national data.
Research, Development & Support of an Integrated Planning & Performance Data & Analytics Framework (PPDAF)	\$906,500	Leverage the current analysis tools to research & further integrate travel time datasets & available open-source analytics tools w/other transportation, economic & demographic data to support efficient & consistent planning & analysis.
Program & Project Management System	\$1,208,328	Provide support services for post-implementation of a Department-wide enhanced & improved enterprise level program & project management system to facilitate



Support Services		improvements to capital program delivery.
Highway Oversize/Overweight Credentialing System (HOOCS) Phase 2	\$1,950,000	Implement a Commercial Off-the-Shelf (COTS) HOOCS software solution & obtain accompanying integration services necessary to fulfill NYSDOT's Central Permitting Bureau's business requirements. Phase 2 will advance functionality of HOOCS.
Statewide Small Culvert Inventory & Inspection System Improvements	\$4,000,000	Expand the number of small culverts contained w/in NYSDOT's AgileAssets Maintenance Management System (MMS) to create a complete statewide inventory & inspection of small culverts.
Accelerating the Use of Integrated Incident Management System (IIMS) for Traffic Incident Data Collection and Management	\$295,000	Demonstrate the ability of an enhanced IIMS to provide improved sharing of incident reporting between First/Secondary Response teams & operations centers to: improve situational awareness, enhance coordinated response to incidents & safety of incident scenes, reduce incident duration & impact (lane closures, delay, & occurrence of secondary incidents) using analytical tools that correlate IIMS w/vehicle sensor & other data sources.
Continuous Count Traffic Count Program, Zone 1	\$5,082,107	For full performance-based maintenance & upgrade services to provide better coverage, distribution & differentiation by functional classification of roadway, geographic area & seasonality of traffic patterns.
Continuous Count Traffic Count Program, Zone 2	\$10,634,500	For full performance-based maintenance & upgrade services to provide better coverage, distribution & differentiation by functional classification of roadway, geographic area & seasonality of traffic patterns.
CLEAR (Crash Location & Engineering Analysis Repository) Safety Management Data System Transfer	\$500,000	To improve the transfer of crash data and images to support the CLEAR applications. This project builds off of the work from another project with a focus on assessing the Department's safety analysis methods and safety programs and implementing new strategies using updated technologies and enterprise platforms.

### 44.27.02: Ulster County Traffic and Pedestrian Safety Education and Outreach Program

This task will encompass a twofold approach to highway related risk reduction and improving the safety of the roadway environment in Ulster County. Components may include a public education/awareness outreach events and/or advertising campaigns that promote comprehensive highway safety and risk reduction through structured learning experiences and a coordinated media and marketing campaign. The effort will focus on locally specific high risk transportation concerns while also providing a backdrop for comprehensive traffic safety issues. The objective is to provide a high profile safety campaign series that will engage all age groups in risk reduction, injury prevention, transit use, and multifaceted highway safety. It will serve as a venue to partner with and support existing local traffic safety projects, to galvanize the County's leadership in traffic safety, and to raise the public's awareness of these critical concerns.

Total Project Cost\$105,000\$5,526\$110,526\$16,579\$100,000 available for consultant procurement, development and distribution of materials, or media buysDeliverables:Coordination of public traffic safety program	44.27.02: Ulster County Traffic and Pedestrian Safety Education and Outreach Program					
\$100,000 available for consultant procurement, development and distribution of materials, or media buysDeliverables:Coordination of public traffic safety program		Federal Share	Local Share	Total	State Soft Match	
media buys         Deliverables:       Coordination of public traffic safety program	Total Project Cost	\$105,000	\$5,526	\$110,526	\$16,579	
	Deliverables:	rables: Coordination of public traffic safety program				
Schedule: This project has not been initiated; April 2024 – September 2025	Schedule:	This project has not been initiated; April 2024 – September 2025				

Total project cost includes resources necessary to cover staff time, expenses and, if necessary, consultant procurement



### 44.27.03: Regional Transit Planning

The UCTC will work with the Mid-Hudson Valley TMA to implement the regional transit plan, Connect Mid-Hudson. Initiated during the 2018-2019 program year, the transit plan identifies ways to better coordinate and connect existing transit systems between Dutchess, Orange, and Ulster counties, as well as between the three counties and the Albany and New York City metropolitan areas. The plan offers ideas on how the region's transit systems can better connect major urban and job centers to one another and to major transportation facilities such as train stations and park-and-ride lots, and airports. The plan also includes an analysis of the future transit capital needs for the region, both for equipment and facilities, and estimate the amount of funding needed to maintain and expand the regional transit system. This task is funded using Federal Transit Administration Section 5303 dollars.

44.27.03: Regional Transit Planning					
	Federal Share (5303)	State Share	Local Share	Total Task Cost	
Staff Cost:	\$3,500	\$656	\$219	\$4,375	
<b>Deliverables:</b>	Regional transit operational and capital planning (April 2024-March 2025).				
Schedule:	This is an ongoing activity; A	pril 2024 – March 2025			

Total project cost includes resources necessary to cover staff time, expenses and consultant procurement (if necessary)

### 44.27.04: Coordination of Non-Emergency Human Service Transportation FTA

This task refers to programs that provide for the basic mobility needs of certain groups. It refers, for example, to services that: transport people with disabilities; provide older citizens access to medical care, and; give access to transportation for people joining the labor market. On February 4, 2004, the White House signed the Executive Order on Human Service Transportation Coordination. Federal, State and local agencies are being encouraged to work together to ensure that transportation services are seamless and accessible to all citizens. Efforts under this task include implementation of recommendations of the recently updated *UCTC Coordinated Public Transit – Human Services Transportation Plan*, completed in January of 2017.

44.27.04 Coordination of Non-Emergency Human Services Transportation						
	Federal Share (5303)	State Share	Local Share	Total Task Cost		
Total Project Cost	\$90,000	\$16,875	\$5,625	\$112,500		
Deliverables:	Update of the 2017 Coordinated Plan and any necessary updates (completed January 2017); up to up to \$85,000 available for consultant procurement					
Schedule:	The Coordinated Plan update is underway and anticipated to be complete by June 30, 2024. This is an ongoing activity: April 2024 – March 2025					

Total project cost includes resources necessary to cover staff time, expenses and, if necessary, consultant procurement





## 44.27.05: Local Transit Planning Activities

The UCTC will provide planning support to Ulster County Area Transit and commuter carriers active within Ulster County to improve the safety and effectiveness of local bus services in the county. In so doing, the UCTC will actively seek the participation of operators in carrying out the metropolitan transportation planning process, including the implementation of the written agreement between the Council and operators to share system, operational, and financial information in support of the MTP, TIP, and Annual Listing of Obligated Projects. This includes work on requests from operators to satisfy FTA Triennial Review data requests or to meet other federal and state reporting requirements (e.g. TrAMS and 17-A reports). UCTC will support ongoing work by UCAT to assess operational and capital needs across all of its routes as well as provide planning support to improve the availability of scheduling information for the public, support marketing efforts, and improve public awareness of existing services. Staff will also continue to provide capital planning and budgeting assistance as necessary.

44.27.05: Local Transit Planning Activities					
	Federal Share (5303)	State Share	Local Share	Total Task Cost	
Total Project Cost	\$4,000	\$750	\$250	\$5,000	
Deliverables:	Assistance, coordination and support of the public transit system, including commuter carriers operating within Ulster County				
Schedule:	This is an ongoing activity: April 2024 – March 2025				

Total project cost includes resources necessary to cover staff time, expenses and, if necessary, consultant procurement

### 44.27.06: Public Transit Technology and Innovation Program

During SFY 2020, UCTC provided support to the Ulster County Department of the Environment's application to the New York State Energy Research and Development Authority's "Public Transit Technology and Innovation Program" grant application. The project completed a detailed strategy for transit system electrification by Ulster County Area Transit. This task will continue in SFY 2024 to assess project recommendations, including monitoring and supporting electric bus implementation activities such as on-route charging opportunities and EV bus route optimization.

44.27.06: Public Transit Technology and Innovation Program – Part Consultant Study					
Federal Share State Share Local Share Total Task Co (5303)					
Total Project Cost	\$2,342 \$439 \$146 \$2,928				
Deliverables:	Implementation of NYSERDA Fleet Electrification Strategy				
Schedule:	This is an ongoing activity; April 2024– March 2025				

### 44.27.07: Ulster County Transit Network Assessment – Part Consultant Study

The purpose of this effort is to explore opportunities for improving fixed route bus public transit in Ulster County. UCTC in partnership with Ulster County Area Transit (UCAT) will seek a consultant to provide planning, scheduling and routing recommendations that will improve system service efficiency and customer service. The effort will evaluate and utilize planning software platforms that can be used long-term by UCAT to assist in fixed route service planning and rapid demographic analysis. The software will ideally provide improved scheduling and routing options for UCAT's existing fixed and paratransit routes as well as provide the ability to evaluate variables in service and schedule alternatives including microtransit service if one is developed. Finally, adapting the UCAT fleet to battery-electric-buses will continue







to create routing challenges due to battery life and charging frequency, creating yet another variable that will require advance management capabilities.

44.27.07: Ulster County Micromobility Assessment					
	Federal Share (5303)	State Share	Local Share	Total	
Total Project Cost	\$189,844	\$35,596	\$11,865	\$237,305	
	\$180,969 will be made available for consultant assistance				
Deliverables:	UCAT Route Optimization Report and Software Recommendations				
Schedule:	Project initated December 2023; anticipated completion approximately 12 months.				



## **APPENDIX**

**Table 1** 

3 Available Funds

4 2024-2025 UPWP 

FHWA Funds (PL)	Federal	Local Match	State Match	Total Cos
PL Funds Allocation (2024-2025)	\$461,223	\$24,275	\$72,825	\$558,32
PL Savings Programmed	\$680,777	\$35,830	\$107,491	\$824,09
Total FHWA (PL) Program Budget	\$1,142,000	\$60,105	\$180,316	\$1,382,42
Total FHWA (PL) Funds Available	\$1,347,622	\$70,927	\$212,782	\$1,631,33
Unprogrammed Balance	\$205,622	\$10,822	\$32,467	\$248,9 <sup>-</sup>
FTA Funds (MPP)	Federal	Local Match	State Match	Total Co
FTA 5303 Allocation (2024)	\$58,068	\$3,629	\$ 10,888	\$72,585.
FTA Carry Over Programmed (SFY 2020-2023) <sup>1</sup>	\$231,618	\$14,476	\$43,428	\$289,5
Total FTA 5303 Program Budget	\$289,686	\$18,105	\$54,316	\$362,1
Total FTA 5303 Funds Available	\$289,686	\$18,105	\$54,316	\$362,1
Unprogrammed Balance	\$0	\$0	\$0	1
PROGRAM BUDGET TOTAL	\$1,431,686	\$78,211	\$234,632	\$1,744,5

<sup>1</sup> Carry Over funds are obligated funds unused in the previous fiscal year(s)

1	

### 2 Table 2

### 3 FTA 5303 Grant Status

### 4 2024-2025 UPWP

5

6	FTA Grant Number	Allocation	Programmed	Expensed	Carry Over
7		Anocation	Flogrammeu	Expensed	carry over
8	NY-80-0016 (SFY 2007)	\$49,422	\$49,422	\$49,422	\$0
9	NY-80-0017 (SFY 2008)	\$51,926	\$51,926	\$51,926	\$0
10	NY-80-0018 (SFY 2009)	\$54,392	\$54,392	\$54,392	\$0
11	NY-80-0019 (SFY 2010)	\$54,471	\$54,471	\$54,471	\$0
12	NY-80-0020/21 (SFY 2011)	\$54,397	\$54,397	\$54,397	\$0
13	NY-80-0022 (SFY 2012)	\$54,397	\$54,397	\$54,397	\$0
14	NY-80-0023 (SFY 2013)	\$55,535	\$55,535	\$55,535	\$0
15	NY-80-0O24 (SFY 2014)	\$56,328	\$56,328	\$56,328	\$0
16	NY-80-0025 (SFY 2015)	\$56,129	\$56, 129	\$56,129	\$0
17	NY-80-0026 (SFY 2016)	\$56,666	\$56,666	\$56,666	\$0
18	NY-80-0027 (SFY 2017)*	\$57,431	\$24,382	\$24,382	\$0
19	NY-80-0028 (SFY 2018)	\$58,226	\$58,226	\$58,226	\$0
20	NY-80-0029 (SFY 2019)	\$59,061	\$59,061	\$59,061	\$0
21	NY-80-0030 (SFY 2020)	\$59,971	\$59,971	\$33,981	\$25,990
22	NY-80-0031 (SFY 2021)	\$59,523	\$59,523	\$0	\$59,523
23	NY-80-0032 (SFY 2022)	\$72,501	\$72,501	\$0	\$72,501
24	NY-80-0033 (SFY 2023)	\$73,604	\$73,604	\$0	\$73,604
25	NY-80-0034 (SFY 2024)	\$58,068	\$58,068	\$0	\$58,068
26			otal Available to U	СТС	\$289,686
27					

\*NY-80-0027 - \$33,049 was deducted from the allocation and transferred to OCTC under project 44.26.15.01; amount will not show as a reimbursable expense by UCTC. Refer to Table 2a below for more information



# Table 2a: FFY 2020 FTA 5303 Grant Balances

#### FTA GRANT 2020-21 PT21.16.80A

APPROVED PROJECT BUDGET	TOTAL	C033461   CENTRAL   STAFF	NYSDOT IKS	LOCAL   MATCH
44.20.01 PERSONNEL 44.20.02 FRINGE/LEAVE 44.20.03 TRAVEL 44.20.04 EQUIPMENT 44.20.05 SUPPLIES/REPRODUCTION 44.20.06 CONTRACTUAL 44.20.07 OTHER 44.20.08 INDIRECT CHARGES	\$ 3,035 \$ 2,269 \$ - \$ - \$ 25,354 \$ - \$ 1,830	\$ 1,270 \$ 858 \$ - \$ - \$ - \$ - \$ 23,862 \$ - \$ - \$ - \$ 23,862 \$ -	\$ 1,685 \$ 1,358 \$ - \$ - \$ - \$ - \$ - \$ - \$ 1,830	\$ 79       \$ 54       \$ -       \$ -       \$ -       \$ -       \$ -       \$ 1,491       \$ -       \$ -       \$ -       \$ -       \$ -
TOTAL APPROVED TASK BUDGET	\$ 32,488	\$ 25,990	\$ 4,873	\$ 1,624
44.21.00 PROG. SUPPORT & ADMIN. 44.22.00 GEN. DEV. & COMP. PLNG. 44.23.01 LONG-RANGE PLNG SYS. 44.23.02 LONG-RANGE PLNG PROJ. 44.24.00 SHORT-RANGE TRANS. PLNG. 44.25.00 TRANSP. IMPROV. PROGRAM 44.27.00 OTHER ACTIVITIES 50.20.00 TUITION/FEES	\$ - \$ - \$ - \$ - \$ - \$ - \$ - \$ - \$ 32,488 \$ -	\$ -   \$ -   \$ -   \$ -   \$ -   \$ -   \$ 25,990   \$ -	\$ - \$ - \$ - \$ - \$ - \$ - \$ - \$ 4.873 \$ -	   \$ -   \$ -   \$ -   \$ -   \$ -   \$ 1,624   \$ -
TOTAL FEDERAL	\$ 32,488 \$ 25,990	   \$ 25,990     80.00%	\$ 4,873	   \$ 1,624
STATE LOCAL 	\$ 4,873 \$ 1,624  \$ 32,488	15.00%   15.00%   5.00%   100.00%		



# Table 2b: FFY 2021 FTA 5303 Grant Balances

#### FTA GRANT 2021-22 PT22.16.80A

APPROVED PROJECT BUDGET	   TOTAL	C033461   CENTRAL   STAFF	NYSDOT   IKS	LOCAL   MATCH
44.20.01 PERSONNEL 44.20.02 FRINGE/LEAVE 44.20.03 TRAVEL 44.20.04 EQUIPMENT 44.20.05 SUPPLIES/REPRODUCTION 44.20.06 CONTRACTUAL 44.20.07 OTHER 44.20.08 INDIRECT CHARGES	\$ 6,950   \$ 5,197   \$ -   \$ -   \$ -   \$ 58,065   \$ -   \$ 4,191	\$ 2,909   \$ 1,964   \$ -   \$ -   \$ -   \$ -   \$ 54,650   \$ -   \$ -	\$     3,859       \$     3,110       \$     -       \$     -       \$     -       \$     -       \$     -       \$     -       \$     -       \$     -       \$     -       \$     -       \$     -       \$     -       \$     -       \$     -       \$     -       \$     -       \$     -       \$     -       \$     -       \$     4,191	\$     182       \$     123       \$     -       \$     -       \$     -       \$     -       \$     3,416       \$     -       \$     -       \$     -       \$     -
TOTAL	\$ 74,404	<del></del>   \$ 59,523	   \$ 11,161	<u></u> \$ 3,720
APPROVED TASK BUDGET	1	1	1	1
44.21.00 PROG. SUPPORT & ADMIN. 44.22.00 GEN. DEV. & COMP. PLNG. 44.23.01 LONG-RANGE PLNG SYS. 44.23.02 LONG-RANGE PLNG PROJ. 44.24.00 SHORT-RANGE TRANS. PLNG. 44.25.00 TRANSP. IMPROV. PROGRAM 44.27.00 OTHER ACTIVITIES 50.20.00 TUITION/FEES	   \$ - 	\$ -   \$ -	\$ -   \$ -   \$ -   \$ -   \$ -   \$ -   \$ 11,161   \$ -	\$ - \$ - \$ - \$ - \$ - \$ - \$ - \$ -
TOTAL	\$ 74,404	\$ 59,523	j \$ 11,161	\$ 3,720
FEDERAL STATE LOCAL		   80.00%   15.00%   5.00%		
TOTAL	   \$ 74,404	   100.00%		



# Table 2c: FFY 2022 FTA 5303 Grant Balances

#### FTA GRANT 2022-23 PT23.16.80A

APPROVED PROJECT BUDGET	   TOTAL	C033461   CENTRAL   STAFF	NYSDOT   IKS	LOCAL   MATCH	
44.20.01 PERSONNEL 44.20.02 FRINGE/LEAVE 44.20.03 TRAVEL 44.20.04 EQUIPMENT 44.20.05 SUPPLIES/REPRODUCTION 44.20.06 CONTRACTUAL 44.20.07 OTHER 44.20.08 INDIRECT CHARGES	\$ 8,466 \$ 6,330 \$ - \$ - \$ - \$ - \$ - \$ - \$ - \$ - \$ - \$ -	\$ 3,544   \$ 2,392   \$ -   \$ -   \$ -   \$ -   \$ 66,565     \$ -	\$ 4,701 \$ 3,789 \$ - \$ - \$ - \$ - \$ - \$ - \$ - \$ - \$ - \$ -	\$ 221 \$ 150 \$ - \$ - \$ - \$ - \$ 4,160 \$ - \$ - \$ -	
	<b>\$</b> 90,626	\$ 72,501	\$ 13,594		
APPROVED TASK BUDGET					
<ul> <li>44.21.00 PROG. SUPPORT &amp; ADMIN.</li> <li>44.22.00 GEN. DEV. &amp; COMP. PLNG.</li> <li>44.23.01 LONG-RANGE PLNG SYS.</li> <li>44.23.02 LONG-RANGE PLNG PROJ.</li> <li>44.24.00 SHORT-RANGE TRANS. PLNG.</li> <li>44.25.00 TRANSP. IMPROV. PROGRAM</li> <li>44.27.00 OTHER ACTIVITIES</li> <li>50.20.00 TUITION/FEES</li> </ul>	\$ -   \$ -   \$ -   \$ -   \$ -   \$ -   \$ 90,626   \$ -	\$ -   \$ -   \$ -   \$ -   \$ -   \$ 72,501   \$ -   -	\$ -   \$ -   \$ -   \$ -   \$ -   \$ 13,594   \$ -	\$ -   \$ -   \$ -   \$ -   \$ -   \$ -   \$ 4,531   \$ -   \$ -	
TOTAL	\$ 90,626	\$ 72,501	\$ 13,594	\$ 4,531	
FEDERAL STATE LOCAL TOTAL	\$ 72,501   \$ 13,594   \$ 4,531 	   80.00%   15.00%   5.00%     100.00%			



# Table 2d: FFY 2023 FTA 5303 Grant Balances

#### FTA GRANT 2023-24 PT24.16.80A

APPROVED PROJECT BUDGET	   TOTAL	C033461   CENTRAL   STAFF	I NYSDOT	LOCAL   MATCH
44.20.01 PERSONNEL 44.20.02 FRINGE/LEAVE 44.20.03 TRAVEL 44.20.04 EQUIPMENT 44.20.05 SUPPLIES/REPRODUCTION 44.20.06 CONTRACTUAL 44.20.07 OTHER 44.20.08 INDIRECT CHARGES	\$     8,595       \$     6,427       \$     -       \$     -       \$     -       \$     -       \$     -       \$     -       \$     -       \$     -       \$     -       \$     5,183	\$ 3,598       \$ 2,429       \$ -	\$     4,772       \$     3,846       \$     -       \$     -       \$     -       \$     -       \$     -       \$     -       \$     -       \$     -       \$     -       \$     -       \$     -       \$     -       \$     -       \$     -       \$     5,183	\$ 225 \$ 152 \$ - \$ - \$ - \$ - \$ - \$ - \$ - \$ - \$ - \$ -
TOTAL	\$ 92,005	\$ 73,604	\$ 13,801	\$ 4,600
APPROVED TASK BUDGET				
44.21.00 PROG. SUPPORT & ADMIN. 44.22.00 GEN. DEV. & COMP. PLNG. 44.23.01 LONG-RANGE PLNG SYS. 44.23.02 LONG-RANGE PLNG PROJ. 44.24.00 SHORT-RANGE TRANS. PLNG. 44.25.00 TRANSP. IMPROV. PROGRAM 44.27.00 OTHER ACTIVITIES 50.20.00 TUITION/FEES 	\$ -   \$ -	\$ -   \$ 73,604   \$ 73,604	   \$ -   \$ -   \$ -   \$ -   \$ 13,801   \$ -     \$ 13,801	\$ -   \$ -
FEDERAL STATE LOCAL	   \$ 73,604   \$ 13,801   \$ 4,600	   80.00%   15.00%   5.00%	•	
TOTAL	   \$ 92,005	   100.00%		



# Table 2e: FFY 2024 FTA 5303 Grant Balances

#### FTA GRANT 2024-25 PT25.16.80A

APPROVED PROJECT BUDGET	   TOTAL	C033461   CENTRAL     STAFF	NYSDOT IKS	LOCAL   MATCH
44.20.01 PERSONNEL 44.20.02 FRINGE/LEAVE 44.20.03 TRAVEL 44.20.04 EQUIPMENT 44.20.05 SUPPLIES/REPRODUCTION 44.20.06 CONTRACTUAL 44.20.07 OTHER 44.20.08 INDIRECT CHARGES	\$ 6,780   \$ 5,070   \$ -   \$ -   \$ -   \$ 56,646   \$ -   \$ 4,089	\$ 2,838 \$ 1,916 \$ - \$ - \$ - \$ 53,314 \$ - \$ 51,314 \$ -	\$ 3,765 \$ 3,034 \$ - \$ - \$ - \$ - \$ - \$ - \$ - \$ - \$ - \$ -	\$     177       \$     120       \$     -       \$     -       \$     -       \$     -       \$     3,332       \$     -       \$     -       \$     -       \$     -       \$     -       \$     -       \$     -       \$     -       \$     -
TOTAL APPROVED TASK BUDGET	\$ 72,585	<del></del>     \$ 58,068	\$ 10,888	   \$ 3,629
44.21.00 PROG. SUPPORT & ADMIN. 44.22.00 GEN. DEV. & COMP. PLNG. 44.23.01 LONG-RANGE PLNG SYS. 44.23.02 LONG-RANGE PLNG PROJ. 44.24.00 SHORT-RANGE TRANS. PLNG. 44.25.00 TRANSP. IMPROV. PROGRAM 44.27.00 OTHER ACTIVITIES 50.20.00 TUITION/FEES	   \$ -   \$ -   \$ -   \$ -   \$ -   \$ 72,585   \$ -	   \$ -     \$ 58,068     \$ -	\$ - \$ - \$ - \$ - \$ - \$ - \$ - \$ 10,888 \$ -	   \$ -   \$ -   \$ -   \$ -   \$ -   \$ -   \$ 3,629   \$ -
TOTAL	   \$ 72,585	   \$ 58,068	<b></b> <b>\$</b> 10,888	   \$ 3,629
 FEDERAL STATE LOCAL  TOTAL	\$ 58,068 \$ 10,888 \$ 3,629  \$ 72,585	   80.00%   15.00%   5.00%     100.00%		



1 2 Table 3

23

3 Funds Distribution

### 4 2024-2025 UPWP

5				
6	Federal Dollars	FHWA (PL)	FTA (MPP)	TOTAL
7				
8	Ulster County	\$1,142,000	\$289,686	\$1,431,686
9 10	Total Federal Program	\$1,142,000	\$289,686	\$1,431,686
11 12	Match Dollars			TOTAL
12	Watch Donars			TOTAL
14 15	Total Ulster County Match	\$60,105	\$18,105	\$78,211
16	Total NYSDOT Match*	\$180,316	\$54,316	\$234,632
17 18 19	Total Matching Funds	\$240,421	\$72,422	\$312,843
20	TOTAL FEDERAL + MATCH	\$1,382,421	\$362,108	\$1,744,529
21 22	* The NYSDOT non-federal share is provide	ed ∨ia Toll Credit	s for FHWA PL	costs and

\* The NYSDOT non-federal share is provided via Toll Credits for FHWA PL costs and as an In-Kind Service for FTA MPP costs.



#### 1 2 Table 4 3 **Object Budgets** 2024-2025 UPWP 4

c.
Э

5 6	FHWA Object Budget											
7 8	Expenses	FHWA	Ulster County	NYSDOT	Total							
9	Salaries	\$213,482	\$11,236	\$0	\$224,718							
10	Fringe Benefits	\$126,318	\$6,648	\$0	\$132,966							
11	Travel	\$4,000	\$211	\$0	\$4,211							
12	Equipment & Supplies	\$3,200	\$168	\$0	\$3,368							
13	Existing Contract Obligations	\$700,000	\$36,842	\$0	\$736,842							
14	New Contracts	\$75,000	\$3,947	\$0	\$78,947							
15	Indirect Costs*	\$20,000	\$1,053	\$0	\$21,053							
16	NYSDOT Toll Credits*			\$180,316	\$180,316							
17	TOTAL	\$1,142,000	\$60,105	\$180,316	\$1,382,421							

18 19

\*Indirect costs are calculated as 28.5 percent of administration hours worked.

### 20 21

#### FTA Object Budget 22 23 Expenses FTA **Ulster County** NYSDOT Total 24 25 \$14,900 Salaries \$931 \$2,794 \$18,626 26 Fringe Benefits \$8,817 \$551 \$1,653 \$11,021 27 Travel \$0 \$0 \$0 \$0 Equipment & Supplies \$0 28 \$0 \$0 \$0 \$265,969 29 Carry Over (Contract Obligation) \$16,623 \$49,869 \$332,461 30 New Contracts \$0 \$0 \$0 \$0 31 Indirect Costs\* \$0 \$0 \$0 \$0 32 NYSDOT Staff Match \$289,686 33 TOTAL \$18,105 \$54,316 \$362,108 34

35 \*Indirect costs are calculated as 28.5 percent of administration hours worked. 36

37 \* The NYSDOT non-federal share is provided via Toll Credits for FHWA PL costs and

38 as an In-Kind Service for FTA MPP costs. 1

2 Table 5

3 Task Budgets

#### 4 2024-2025 UPWP

5				F	HWA PL Fu	Inds					
6	Task	UCTC Staff w /Fringe	Contracts Obligation	New Contracts	Travel	Equip/ Supplies	Indirect	UCTC PL Funds	UCTC PL Match (5% I of TA)	NYSDOT Match (15% of TA)	TOTAL AVAILABLE
7	44.21.00 - Program Support & Administration	\$92,000	\$0	\$0	\$4,000	\$3,200	\$20,000	\$119,200	\$6,274	\$18,821	\$144,295
8	44.22.00 - Development & Comp Planning	\$37,500	\$0	\$0	\$0	\$0	\$0	\$37,500	\$1,974	\$5,921	\$45,395
9	44.23.00 - Long Range Planning Sys. Level	\$58,500	\$235,000	\$0	\$0	\$0	\$0	\$293,500	\$15,447	\$46,342	\$355,289
10	44.23.00 - Long Range Planning Proj. Level	\$63,500	\$215,000	\$0	\$0	\$0	\$0	\$278,500	\$14,658	\$43,974	\$337,132
11	44.24.00 - Short Range Planning	\$51,000	\$150,000	\$75,000	\$0	\$0	\$0	\$276,000	\$14,526	\$43,579	\$334,105
12	<b>44.25.00</b> - TIP/Capital Programming	\$27,500	\$0	\$0	\$0	\$0	\$0	\$27,500	\$1,447	\$4,342	\$33,289
13	<b>44.27.00</b> - Other	\$9,800	\$100,000	\$0	\$0	\$0	\$0	\$109,800	\$5,779	\$17,337	\$132,916
14	Total PL Program	\$339,800	\$700,000	\$75,000	\$4,000	\$3,200	\$20,000	\$1,142,000	\$60,105	\$180,316	\$1,382,421

15

#### \* UCTC includes required 5% match

	OCTO Includes required 576 match										
16					FTA 5303 Fi	unds					
17	Task	UCTC Staff w/ Fringe	Contracts Obligation	New Contracts	Travel	Equip/ Supplies	Indirect	UCTC FTA Funds	UCTC FTA Match (5%)	NYSDOT Match (15%)	TOTAL
18	44.21.00 - Program Support & Administration	\$0	\$0	\$0	\$0	\$0	\$0	\$0	\$0	\$0	\$0
19	<b>44.22.00 -</b> Development & Comp Planning	\$0	\$0	\$0	\$0	\$0	\$0	\$0	\$0	\$0	\$0
20	<b>44.23.00</b> - Long Range Planning Sys. Level	\$0	\$0	\$0	\$0	\$0	\$0	\$0	\$0	\$0	\$0
21	<b>44.23.00</b> - Long Range Planning Proj. Level	\$0	\$0	\$0	\$0	\$0	\$0	\$0	\$0	\$0	\$0
22	<b>44.24.00</b> - Short Range Planning	\$0	\$0	\$0	\$0	\$0	\$0	\$0	\$0	\$0	\$0
23	<b>44.25.00</b> - TIP/Capital Programming	\$0	\$0	\$0	\$0	\$0	\$0	\$0	\$0	\$0	\$0
25	<b>44.27.00</b> - Other	\$23,717	\$265,969	\$0	\$0	\$0	\$0	\$289,686	\$18,105	\$54,316	\$362,108
26	Total FTA Program	\$23,717	\$265,969	\$0	\$0	\$0	\$0	\$289,686	\$18,105	\$54,316	\$362,108
27		\$363,517	\$965,969	\$75,000	\$4,000	\$3,200	\$20,000	\$1,431,686	\$78,211	\$234,632	\$1,744,529
28											
29	Summary of Program Tasks	Admin.	Devel & Comp.	LR Plan.	SR Plan.	TIP	Other				TOTAL PROGRAM
30		44 94 00	44.22.00	44.22.00	442400	44.25.00	44.97				

	Summary of Program Tasks	Admin.	Devel & Comp.	LR Plan.	SR Plan.	TIP	Other	PROGRAM
30		44.21.00	44.22.00	44.23.00	44.24.00	44.25.00	44.27	
31	FHWA PL Total Program	\$144,295	\$45,395	\$692,421	\$334,105	\$33,289	\$132,916	\$1,382,421
32	FTA 5303 Total Program	\$0	\$0	\$0	\$0	\$0	\$362,108	\$362,108
33	TOTAL PROGRAM	\$144,295	\$45,395	\$692,421	\$334,105	\$33,289	\$495,023	\$1,744,529
34								

### **APPENDIX**

Sks         P           21.00         Program Support           1         Program Support and General Administration           2         Unified Planning Work Program (UPWP) Developmer           2         Periodic Reporting           4         Public Participation Activities           5         Transportation Management Area Coordination           6         Professional Development           22.00         General Development           21.01         Ensuing Compliance and Conformity with Federal and           2         Demographic and Economic Data Analysis and Forec           3         Americans with Disabilities Act Coordination and Com           4         Ulster County Traffic Safety Board           23.01         LR Trans System Level           11-01         UCTC Year 2050 Long Range Transportation Plan staff portion           1-02         Congestion Management Process Participation and Si           1-03         Regional Freight Planning staff portion           1-04         Traffic Monitoring Program staff portion           1-05         Local Road Safety Planning	\$ 60,000 \$ 7,000 \$ 8,000 \$ 2,500 \$ 11,000 \$ 3,500 \$ 37,500 \$ 2,500 \$ 3,000 \$ 3,0000 \$ 3,00000 \$ 3,0000 \$ 3,0000 \$ 3,0000 \$ 3,0000 \$ 3,0000 \$ 3,00000 \$ 3,000000 \$ 3,000000 \$ 3,000000 \$ 3,000000 \$ 3,0000000 \$ 3,000000 \$ 3,0000000000 \$ 3,000000000000000000000000000000000000	\$	<ul> <li>7,000</li> <li>8,000</li> <li>2,500</li> <li>11,000</li> <li>3,500</li> <li>3,7,500</li> <li>9,500</li> <li>2,500</li> <li>3,500</li> <li>4,500</li> <li>4,500</li> <li>5,500</li>     &lt;</ul>	\$ 9,474 \$ 1,105 \$ 1,263 \$ 395 \$ 1,737 \$ 553 \$ 5,921 \$ 1,342 \$ 395 \$ 632 \$ 632 \$ 395 \$ 3,158 \$ 3,158 \$ 46,342	\$ 3,158 3,368 3,368 4,21 5,132 5,579 5,184 5,1974 5,447 5,132 5,211 5,132	total \$ 96,842 \$ 63,158 \$ 7,368 \$ 7,368 \$ 4,421 \$ 2,632 \$ 11,579 \$ 3,684 \$ 9,474 \$ 8,947 \$ 2,632 \$ 4,211 \$ 2,632 \$ 4,211 \$ 2,632 \$ 4,211 \$ 5 2,632 \$ 4,211 \$ 5 2,632 \$ 4,211 \$ 5 2,632 \$ 4,211 \$ 5 2,632 \$ 4,211 \$ 5 2,632 \$ 4,211 \$ 5 2,632 \$ 4,211 \$ 5 2,632 \$ 5 4,211 \$ 5 5 5 5 5 5 5 5 5 5 5 5 5 5 5 5 5 5
P           21.00         Program Support           1         Program Support and General Administration           2         Unfied Planning Work Program (UPWP) Developmer           2         Periodic Reporting           4         Public Participation Activities           5         Transportation Management Area Coordination           5         Professional Development           22.00         General Development           22.00         General Development           21         Ensuring Compliance and Conformity with Federal and           2         Demographic and Economic Data Analysis and Forec           3         Transportation Equity Analysis           4         Disbilities Act Coordination and Com           5         Americans with Disabilities Act Coordination Plan           4         Development           23.01         LR Trans System Level           1-01         UCTC Year 2050 Long Range Transportation Plan           1-02         Congestion Management Process Participation and Si           1-03         Regional Freight Planning           staff portion         Traffic Monitoring Program	\$ 92,000 \$ 60,000 \$ 7,000 \$ 2,500 \$ 2,500 \$ 3,500 \$ 3,500 \$ 3,500 \$ 2,500 \$ 2,500 \$ 2,500 \$ 2,500 \$ 2,500 \$ 2,500 \$ 2,500 \$ 2,500 \$ 2,500 \$ 2,500 \$ 3,000 \$ 3,000 \$ 3,000 \$ 5,	\$ \$	\$ 92,000 \$ 60,000 \$ 7,000 \$ 2,500 \$ 11,000 \$ 3,500 \$ 3,500 \$ 2,500 \$ 4,000 \$ 2,500 \$ 3,500 \$ 2,500 \$ 3,500 \$ 3,5000\$ \$ 3,500\$ \$ 3,5000\$ \$ 3,5000\$ \$ 3,	\$ 14,526 \$ 9,474 \$ 1,105 \$ 1,263 \$ 395 \$ 1,737 \$ 553 \$ 5,921 \$ 1,342 \$ 395 \$ 632 \$ 632 \$ 395 \$ 632 \$ 3,158 \$ 46,342	\$         4,842           \$         3,158           \$         368           \$         368           \$         421           \$         132           \$         579           \$         184           \$         1,974           \$         447           \$         132           \$         211           \$         132	\$ 96,842 \$ 63,156 \$ 7,368 \$ 8,421 \$ 2,632 \$ 11,579 \$ 3,884 \$ 39,474 \$ 8,947 \$ 2,632 \$ 4,211 \$ 2,632
21.00     Program Support       1     Program Support and General Administration       2     Unified Planning Work Program (UPWP) Developmer       3     Periodic Reporting       4     Public Participation Activities       5     Transportation Management Area Coordination       6     Professional Development       22.00     General Development       21     Ensuring Compliance and Conformity with Federal and       2     Demographic and Economic Data Analysis and Forec       3     Americans with Disabilities Act Coordination and Com       4     Ulster County Traffic Safety Board       23.01     LR Trans System Level       1-01     UCT Year 2050 Long Range Transportation Analysis       1-03     Regional Freight Planning       staff portion     Staff portion       1-03     Regional Freight Planning       staff portion     Traffic Monitoring Program	\$ 92,000 \$ 60,000 \$ 7,000 \$ 2,500 \$ 2,500 \$ 3,500 \$ 3,500 \$ 3,500 \$ 2,500 \$ 2,500 \$ 2,500 \$ 2,500 \$ 2,500 \$ 2,500 \$ 2,500 \$ 2,500 \$ 2,500 \$ 2,500 \$ 3,000 \$ 3,000 \$ 3,000 \$ 5,	\$ \$	\$ 92,000 \$ 60,000 \$ 7,000 \$ 2,500 \$ 11,000 \$ 3,500 \$ 3,500 \$ 2,500 \$ 4,000 \$ 2,500 \$ 3,500 \$ 2,500 \$ 3,500 \$ 3,5000\$ \$ 3,500\$ \$ 3,5000\$ \$ 3,5000\$ \$ 3,	\$ 14,526 \$ 9,474 \$ 1,105 \$ 1,263 \$ 395 \$ 1,737 \$ 553 \$ 5,921 \$ 1,342 \$ 395 \$ 632 \$ 632 \$ 395 \$ 632 \$ 3,158 \$ 46,342	\$         4,842           \$         3,158           \$         368           \$         368           \$         421           \$         132           \$         579           \$         184           \$         1,974           \$         447           \$         132           \$         211           \$         132	\$ 96,842 \$ 63,156 \$ 7,368 \$ 8,421 \$ 2,632 \$ 11,579 \$ 3,684 \$ 39,474 \$ 8,947 \$ 2,632 \$ 4,211 \$ 2,632
Program Support and General Administration     Unified Planning Work Program (UPVP) Developmer     Periotic Reporting     Public Participation Activities     Transportation Management Area Coordination     Professional Development     Ensuring Compliance and Conformity with Federal and     Demographic and Economic Data Analysis and Forec     Transportation Equity Analysis     Americans with Disabilities Act Coordination and Com     Ulster County Traffic Safety Board     UCTC Year 2050 Long Range Transportation Plan     staff portion     Regional Freight Planning     staff portion     Traffic Monitoring Program     staff portion	\$ 60,000 \$ 7,000 \$ 8,000 \$ 2,500 \$ 11,000 \$ 3,500 \$ 37,500 \$ 2,500 \$ 3,500 \$ 2,500 \$ 3,500 \$ 3,5000\$ \$ 3,500\$	ş	\$ 60,000 \$ 7,000 \$ 8,000 \$ 2,500 \$ 11,000 \$ 3,500 \$ 3,500 \$ 2,500 \$ 2,500 \$ 4,000 \$ 2,500 \$ 3,500 \$ 3,500\$ 3,500\$ 3,500\$ 3,500\$ \$ 3,500\$ \$ 3,500\$ \$ 3,500\$ \$ 3,500\$ \$ 3,500\$ \$	\$ 9,474 \$ 1,105 \$ 1,263 \$ 395 \$ 1,737 \$ 553 \$ 5,921 \$ 1,342 \$ 395 \$ 632 \$ 632 \$ 395 \$ 3,158 \$ 3,158 \$ 46,342	\$ 3,158 \$ 368 \$ 421 \$ 132 \$ 579 \$ 184 <b>\$ 1,974</b> \$ 447 \$ 132 \$ 211 \$ 132	\$ 63,158 \$ 7,368 \$ 8,421 \$ 2,632 \$ 11,579 \$ 3,684 \$ 39,474 \$ 8,947 \$ 2,632 \$ 4,211 \$ 2,632
Unified Planning Work Program (UPWP) Developmen Periodic Reporting Public Participation Activities Transportation Management Area Coordination Professional Development <b>22.00 General Development</b> Ensuring Compliance and Conformity with Federal and Demographic and Economic Data Analysis and Forec Transportation Equity Analysis Americans with Disabilities Act Coordination and Com Ulster County Traffic Safety Board 23.01 LR Trans System Level 1-01 UCTC Year 2050 Long Range Transportation Plan staff portion 1-02 Congestion Management Process Participation and Si 1-03 Regional Freight Planning staff portion 1-04 Traffic Monitoring Program staff portion	\$ 7,000 \$ 8,000 \$ 2,500 \$ 11,000 \$ 3,500 \$ 3,500 \$ 3,7,500 \$ 2,500 \$ 2,500 \$ 2,2500 \$ 2,2500 \$ 2,2500 \$ 2,2500 \$ 2,2500 \$ 2,2500 \$ 3,2500	ş	\$ 8,000 \$ 2,500 \$ 11,000 \$ 37,500 \$ 8,500 \$ 8,500 \$ 4,000 \$ 2,500 \$ 2,500 \$ 2,500 \$ 20,000 \$ 293,500 \$ 100,000	\$ 1,105 \$ 1,263 \$ 395 \$ 1,737 \$ 553 \$ 5,921 \$ 1,342 \$ 395 \$ 632 \$ 395 \$ 395 \$ 395 \$ 3158 \$ 46,342	\$ 368 \$ 421 \$ 132 \$ 579 \$ 184 <b>\$ 1974</b> \$ 447 \$ 132 \$ 211 \$ 132	\$ 7,368 \$ 8,421 \$ 2,632 \$ 11,579 \$ 3,684 <b>\$ 39,474</b> \$ 8,947 \$ 2,632 \$ 4,211 \$ 2,632
Public Participation Activities     Transportation Management Area Coordination     Professional Development     Ensuring Compliance and Conformity with Federal and     Demographic and Economic Data Analysis and Fored     Transportation Equity Analysis     Americans with Disabilities Act Coordination and Com     Ulster County Traffic Safety Board Ulster County Traffic Safety Board UCTC Year 2050 Long Range Transportation Plan     staff portion     Traffic Management Process Participation and So     Traffic Monitoring Program     staff portion	\$ 2,500 \$ 11,000 \$ 3,500 \$ 37,500 \$ 2,500 \$ 2,500 \$ 4,000 \$ 2,500 \$ 2,500 \$ 2,500 \$ 2,500 \$ 2,500 \$ 2,500 \$ 2,500 \$ 3,000 \$ 2,500 \$ 3,000 \$ 5,000 \$ 3,000 \$ 5,000 \$ 5,0000 \$ 5,0000 \$ 5,0000 \$ 5,0000 \$ 5,0000 \$ 5,000 \$ 5,0	ş	\$ 2,500 \$ 11,000 \$ 3,500 \$ 3,500 \$ 2,500 \$ 2,500 \$ 2,500 \$ 2,500 \$ 2,500 \$ 2,500 \$ 20,000 \$ 293,500 \$ 100,000	\$ 395 \$ 1,737 \$ 553 \$ 5,921 \$ 1,342 \$ 395 \$ 632 \$ 632 \$ 395 \$ 3,158 \$ 46,342	\$ 132 \$ 579 \$ 184 <b>\$ 1,974</b> \$ 447 \$ 132 \$ 211 \$ 132	\$ 2,632 \$ 11,579 \$ 3,684 <b>\$ 39,474</b> \$ 8,947 \$ 2,632 \$ 4,211 \$ 2,632
Transportation Management Area Coordination Professional Development 22.00 General Development Ensuring Compliance and Conformity with Federal and Demographic and Economic Data Analysis and Forec Transportation Equity Analysis Americans with Disabilities Act Coordination and Com Uster County Traffic Safety Board 20.01 LR Trans System Level 1-01 UCTC Year 2050 Long Range Transportation Plan staff portion 1-02 Congestion Management Process Participation and So 1-03 Regional Freight Planning staff portion 1-04 Traffic Monitoring Program staff portion	\$ 11,000 \$ 3,500 \$ 37,500 \$ 8,500 \$ 2,500 \$ 2,500 \$ 2,500 \$ 2,500 \$ 2,500 \$ 100,000 \$ 30,000 \$ 5,500 \$ 5,50	ş	\$ 11,000 \$ 3,500 \$ 37,500 \$ 8,500 \$ 2,500 \$ 2,500 \$ 2,500 \$ 20,000 \$ 293,500 \$ 100,000	\$ 1,737 \$ 553 \$ 5,921 \$ 1,342 \$ 395 \$ 632 \$ 395 \$ 3,158 \$ 46,342	\$ 579 \$ 184 <b>\$ 1,974</b> \$ 447 \$ 132 \$ 211 \$ 132	\$ 11,579 \$ 3,684 \$ 39,474 \$ 8,947 \$ 2,632 \$ 4,211 \$ 2,632
Professional Development     22.00 General Development     Ensuring Compliance and Conformity with Federal and     Demographic and Economic Data Analysis and Forec     Transportation Equity Analysis     Americans with Disabilities Act Coordination and Com     Ulster County Traffic Safety Board     Traffic Trans System Level     Income Safety Board     Traffic Monitoring Program     staff portion	\$         37,500           \$         37,500           \$         8,500           \$         2,500           \$         2,000           \$         2,000           \$         20,000           \$         200,000           \$         200,000           \$         300,000           \$         5,000           \$         5,000           \$         15,000	ş	\$3,500 <b>37,500</b> \$8,000 \$2,500 \$2,500 \$2,500 \$2,500 <b>20,000</b> <b>293,500</b> <b>100,000</b>	\$ 553 \$ 5,921 \$ 1,342 \$ 395 \$ 632 \$ 395 \$ 3,158 \$ 46,342	\$ 184 <b>\$ 1,974</b> <b>\$</b> 447 <b>\$</b> 132 <b>\$</b> 211 <b>\$</b> 132	\$3,684 <b>39,474</b> \$8,947 \$2,632 \$4,211 \$2,632
22.00         General Development           Ensuring Compliance and Conformity with Federal and Demographic and Economic Data Analysis and Forec           Transportation Equity Analysis           Americans with Disabilities Act Coordination and Com Ulster County Traffic Safety Board           23.01         LR Trans System Level           11-01         UCTC Year 2050 Long Range Transportation Plan staff portion           1-02         Congestion Management Process Participation and So staff portion           1-04         Traffic Monitoring Program staff portion	\$ 37,500 \$ 8,500 \$ 2,500 \$ 2,500 \$ 20,000 \$ 20,000 \$ 203,500 \$ 100,000 \$ 30,000 \$ 5,5000 \$ 15,000	ş	\$ 37,500 \$ 8,500 \$ 2,500 \$ 4,000 \$ 2,500 \$ 20,000 \$ 20,000 \$ 293,500 \$ 100,000	\$         5,921           \$         1,342           \$         395           \$         632           \$         395           \$         395           \$         3158           \$         46,342	\$ 1,974 \$ 447 \$ 132 \$ 211 \$ 132	39,474           \$ 8,947           \$ 2,632           \$ 4,211           \$ 2,632
Ensuring Compliance and Conformity with Federal and     Demographic and Economic Data Analysis and Forec     Transportation Equity Analysis     Americans with Disabilities Act Coordination and Com     Uster County Traffic Safety Board     Uster County Traffic Safety Board     Uster County Traffic Safety Board     UCTC Year 2050 Long Range Transportation Plan     staff portion     Congestion Management Process Participation and So     raffic Safety Planning     staff portion     Traffic Monitoring Program     staff portion	\$ 8,500 \$ 2,500 \$ 2,500 \$ 20,000 \$ 20,000 \$ 20,000 \$ 100,000 \$ 30,000 \$ 5,000 \$ 15,000	ş	\$ 8,500 \$ 2,500 \$ 4,000 \$ 2,500 \$ 20,000 \$ 20,000 \$ 23,500 \$ 100,000	\$ 1,342 \$ 395 \$ 632 \$ 395 \$ 3,158 <b>\$ 46,342</b>	\$ 447 \$ 132 \$ 211 \$ 132	\$ 8,947 \$ 2,632 \$ 4,211 \$ 2,632
2 Demographic and Economic Data Analysis and Forec     3 Transportation Equity Analysis     Americans with Disabilities Act Coordination and Com     Ulster County Traffic Safety Board     23.01 LR Trans System Level     10-01 UCTC Year 2050 Long Range Transportation Plan     staff portion     102 Congestion Management Process Participation and St     103 Regional Freight Planning     staff portion     Traffic Monitoring Program     staff portion	\$ 2,500 \$ 4,000 \$ 2,500 \$ 20,000 \$ 293,500 \$ 100,000 \$ 30,000 \$ 5,000 \$ 15,000	\$	\$ 2,500 \$ 4,000 \$ 2,500 \$ 20,000 <b>\$ 293,500</b> \$ 100,000	\$ 395 \$ 632 \$ 395 \$ 3,158 <b>\$ 46,342</b>	\$ 132 \$ 211 \$ 132	\$2,632 \$4,211 \$2,632
Transportation Equity Analysis     Americans with Disabilities Act Coordination and Com     Ulster County Traffic Safety Board     Ulster County Traffic Safety Board     UOTC Year 2050 Long Range Transportation Plan     staff portion     Congestion Management Process Participation and So     Regional Freight Planning     staff portion     Traffic Monitoring Program     staff portion	\$ 4000 \$ 2500 \$ 20000 \$ 293500 \$ 100,000 \$ 30,000 \$ 5,000 \$ 15,000	¥ -	\$ 4,000 \$ 2,500 \$ 20,000 <b>\$ 293,500</b> \$ 100,000	\$ 632 \$ 395 \$ 3,158 <b>\$ 46,342</b>	\$ 211 \$ 132	\$ 4,211 \$ 2,632
Americans with Disabilities Act Coordination and Com Ulster County Traffic Safety Board 23.01 LR Trans System Level 11-01 UCTC Year 2050 Long Range Transportation Plan staff portion 1-02 Congestion Management Process Participation and So 1-03 Regional Freight Planning staff portion 1-04 Traffic Monitoring Program staff portion	\$ 2,500 \$ 20,000 \$ 293,500 \$ 100,000 \$ 30,000 \$ 5,000 \$ 15,000	¥ -	\$2,500 \$20,000 <b>\$293,500</b> \$100,000	\$ 395 \$ 3,158 <b>\$ 46,342</b>	\$ 132	\$ 2,632
Ulster County Traffic Safety Board 23.01 LR Trans System Level UCTC Year 2050 Long Range Transportation Plan staff portion 1-02 Congestion Management Process Participation and Si 1-03 Regional Freight Planning staff portion 1-04 Traffic Monitoring Program staff portion	\$ 20,000 \$ 293,500 \$ 100,000 \$ 30,000 \$ 5,000 \$ 15,000	¥ -	\$20,000 \$ <b>293,500</b> \$100,000	\$ 3,158 <b>\$ 46,342</b>		
23.01         LR Trans System Level           11-01         UCTC Year 2050 Long Range Transportation Plan staff portion           1-02         Congestion Management Process Participation and Staff Regional Freight Planning staff portion           1-04         Traffic Monitoring Program staff portion	\$         293,500           \$         100,000           \$         30,000           \$         5,000           \$         15,000	¥ -	\$ 293,500 \$ 100,000	\$ 46,342	\$ 1,053	
I1-01         UCTC Year 2050 Long Range Transportation Plan staff portion           1-02         congestion Management Process Participation and Si 1-03           Regional Freight Planning staff portion         Traffic Monitoring Program staff portion	\$ 100,000 \$ 30,000 \$ 5,000 \$ 15,000	¥ -	\$ 100,000		\$ 15.447	\$ 21,053 \$ 308 947
staff portion 1-02 Congestion Management Process Participation and S 1-03 Regional Freight Planning staff portion 1-04 Traffic Monitoring Program staff portion	\$ 30,000 \$ 5,000 \$ 15,000					\$ 308,947 \$ 105,263
1-02 Congestion Management Process Participation and S 1-03 Regional Freight Planning staff portion 1-04 Traffic Monitoring Program staff portion	\$ 5,000 \$ 15,000			\$ 15,789 \$ 4,737		\$ 105,265 \$ 31,579
1-03 Regional Freight Planning staff portion 1-04 Traffic Monitoring Program staff portion	\$ 15,000			\$ 4,737 \$ 789		\$ 5,263
staff portion 1-04 Traffic Monitoring Program staff portion				\$ 2,368		\$ 15,789
1-04 Traffic Monitoring Program staff portion				\$ 1,342		\$ 8,947
staff portion	\$ 35,000		\$ 35,000	\$ 5,526		\$ 36,842
	\$ 5,000			\$ 789		\$ 5,263
FOO LOCAL ROAD SALELY FIAILING	\$ 85,000		\$ 85,000	\$ 13,421		\$ 89,474
staff portion	\$ 10,000		\$ 10,000			\$ 10,526
23.02 LR Planning Project Level	\$ 278,500		\$ 278,500	\$ 43,974	\$ 14,658	\$ 293,158
2-01 Community Transportation Planning Assistance	\$ 45,000		\$ 45,000	\$ 7,105	\$ 2,368	\$ 47,368
2-02 Transportation Infrastructure Resiliency and Vulnerabi	\$ 5,000					\$ 5,263
staff portion	\$ 5,000			\$ 789		\$ 5,263
2-03 Town of Ulster 9W CMP	\$ 25,000			\$ 3,947		\$ 26,316
staff portion	\$ 5,000			\$ 789		\$ 5,263
2-04 Routes 44/55 CMP	\$ 65,000		\$ 65,000	\$ 10,263		\$ 68,421
staff portion	\$ 2,500			\$ 395		\$ 2,632
2-07 Ulster Avenue Corridor Management Plan	\$ 120,000		\$ 120,000	\$ 18,947		\$ 126,316
staff portion	\$ 6,000 \$ 276,000	¢	\$ 6,000 \$ <b>276,000</b>		\$ 316 \$ 14,526	\$ 6,316 \$ <b>290,526</b>
24.00 Short Range Planning Conduct Transportation Impact Reviews and Encourage		•		\$ 43,579 \$ 6,316		\$ 290,326 \$ 42,105
City of Kingston Rail Safety Program	\$ 80,000			\$ 12,632		
staff portion	\$ 5,000			\$ 789		\$ 5,263
5 Complete Streets Planning	\$ 70,000		\$ 70,000			\$ 73,684
staff portion	\$ 5,000			\$ 789		\$ 5,263
						\$ 78,947
staff portion	\$ 1,000					
25.00 TIP	\$ 27,500		\$ 27,500	\$ 4,342	\$ 1,447	\$ 28,947
1 TIP Monitor and amend	\$ 20,000			\$ 3,158	\$ 1,053	\$ 21,053
2 Discretion ary Grant Program Support	\$ 7,500					\$ 7,895
						\$ 420,512
	\$ 100,000					\$ 105,263
	\$ 5,000			•		\$ 5,263
						\$ 4,375
	9					\$ 106,250
						\$ 6,250 5,000
FIA LUCAL TRANSIC Planning Activities						\$ 5,000
						\$ 2,928 \$ 226,211
5 FTA Public Transit Technology and Innovation Program						\$ 226,211 \$ 11.094
<ul> <li>FTA Public Transit Technology and Innovation Program</li> <li>FTA UCAT Route Assessment</li> </ul>				ψ 1,004	000	
	staff portion 5:00 TIP TIP Monitor and amend Discretionary Grant Program Support 7:00 Other Activities Support for Shared Cost Initiatives and Satewide Plan Ulster County Traffic and Pedestrian Safety Educa staff portion FTA Regional Transit Planning FTA Coordinated Human Services Transit Plannin FTA Local Transit Planning Activities FTA Public Transit Technology and Innovation Program FTA Staff portion	staff portion \$ 1,000 5.00 TIP \$ 27,500 TIP Monitor and amend \$ 20,000 Discretionary Grant Program Support \$ 7,500 Other Activities \$ 109,800 Support for Shared Cost Initiatives and Satewide Plan \$ 48,00 Ulster County Traffic and Pedestrian Safety Educ: \$ 100,000 staff portion \$ 4,800 Ulster County Traffic and Pedestrian Safety Educ: \$ 100,000 staff portion \$ 5,000 FTA Regional Transit Planning FTA Coordinated Human Services Transit Planning FTA Local Transit Planning Activities FTA Public Transit Planning Activities FTA Public Transit Technology and Innovation Program FTA Staff portion	staff portion     \$ 1,000       25.00 TIP     \$ 27,500       TIP Monitor and amend     \$ 20,000       Discretionary Grant Program Support     \$ 7,500       27.00 Other Activities     \$ 109,800       Support for Shared Cost Initiatives and Satewide Plan     \$ 4800       Ubster County Traffic and Pedestrian Safety Educa     \$ 100,000       staff portion     \$ 5,000       FTA Regional Transit Planning     \$ 3,500       FTA Coordinated Human Services Transit Planning     \$ 3,500       FTA Local Transit Planning Activities     \$ 4,000       FTA Local Transit Planning Activities     \$ 4,000       FTA Public Transit Planning Activities     \$ 2,342       FTA UCAT Route Assessment     \$ 180,969       FTA staff portion     \$ 8,875	staff portion         \$         1000         \$         1000           25.00         TIP         \$         27,500         \$         27,500           Discretionary Grant Program Support         \$         20,000         \$         20,000           Discretionary Grant Program Support         \$         7,500         \$         7,500           Cround Other Activities         \$         109,800         \$         289,686         399,486           Support for Shared Cost Initiatives and Satewide Plan         \$         4,800         \$         4,800           Ubster County Traffic and Pedestrian Safety Educe         \$         100,000         \$         100,000           staff portion         \$         5,000         \$         3,500         \$         5,000           FTA Regional Transit Planning         \$         3,500         \$         3,500         \$         5,000           FTA staff portion         \$         5,000         \$         5,000         \$         5,000           FTA coordinated Human Services Transit Planning         \$         \$         5,000         \$         5,000           FTA coordinated Human Services Transit Planning         \$         \$         5,000         \$         5,000 <t< td=""><td>staff portion         \$         1,000         \$         1,000         \$         1,68           25.00         TIP         \$         27,500         \$         27,500         \$         4,342           TIP Monitor and amend         \$         20,000         \$         20,000         \$         3,158           Discretionary Grant Program Support         \$         7,500         \$         7,500         \$         1,184           77.00         Other Activities         \$         109,800         \$         289,686         \$         399,466         \$         63,077           Support for Shared Cost Initiatives and Satewide Plan         \$         4,800         \$         48,000         \$         163,789           staff portion         \$         5,000         \$         100,000         \$         157,899           staff portion         \$         5,000         \$         3,500         \$         7,899           FTA Regional Transit Planning         \$         3,500         \$         3,500         \$         5,938           FTA staff portion         \$         5,000         \$         5,930         \$         5,938           FTA coard mated Humana Services Transit Planning         \$</td><td>staff portion         \$         1000         \$         1000         \$         1000         \$         158         \$         53           25.00         TIP         \$         27.500         \$         27.00         \$         4,342         \$         1,447           TIP Monitor and amend         \$         20,000         \$         20,000         \$         3,168         \$         1,053           Discretionary Grant Program Support         \$         7,500         \$         7,500         \$         1,184         \$         395           77.00         Other Activities         \$         109,800         \$         289,686         \$         399,486         \$         63,077         \$         21,126           Support for Shared Cost Initiatives and Satewide Plan         \$         4,800         \$         100,000         \$         15,789         \$         5,263           staff portion         \$         5,000         \$         3,500         \$         3,500         \$         769         \$         2,263           FTA Regional Transit Planning         \$         3,500         \$         3,500         \$         5,313         FTA staff portion         \$         5,000         \$</td></t<>	staff portion         \$         1,000         \$         1,000         \$         1,68           25.00         TIP         \$         27,500         \$         27,500         \$         4,342           TIP Monitor and amend         \$         20,000         \$         20,000         \$         3,158           Discretionary Grant Program Support         \$         7,500         \$         7,500         \$         1,184           77.00         Other Activities         \$         109,800         \$         289,686         \$         399,466         \$         63,077           Support for Shared Cost Initiatives and Satewide Plan         \$         4,800         \$         48,000         \$         163,789           staff portion         \$         5,000         \$         100,000         \$         157,899           staff portion         \$         5,000         \$         3,500         \$         7,899           FTA Regional Transit Planning         \$         3,500         \$         3,500         \$         5,938           FTA staff portion         \$         5,000         \$         5,930         \$         5,938           FTA coard mated Humana Services Transit Planning         \$	staff portion         \$         1000         \$         1000         \$         1000         \$         158         \$         53           25.00         TIP         \$         27.500         \$         27.00         \$         4,342         \$         1,447           TIP Monitor and amend         \$         20,000         \$         20,000         \$         3,168         \$         1,053           Discretionary Grant Program Support         \$         7,500         \$         7,500         \$         1,184         \$         395           77.00         Other Activities         \$         109,800         \$         289,686         \$         399,486         \$         63,077         \$         21,126           Support for Shared Cost Initiatives and Satewide Plan         \$         4,800         \$         100,000         \$         15,789         \$         5,263           staff portion         \$         5,000         \$         3,500         \$         3,500         \$         769         \$         2,263           FTA Regional Transit Planning         \$         3,500         \$         3,500         \$         5,313         FTA staff portion         \$         5,000         \$

