KINGSTON, NY Wayfinding & Signage Program

PROGRAMMING:

Sign Location Plan - FINAL

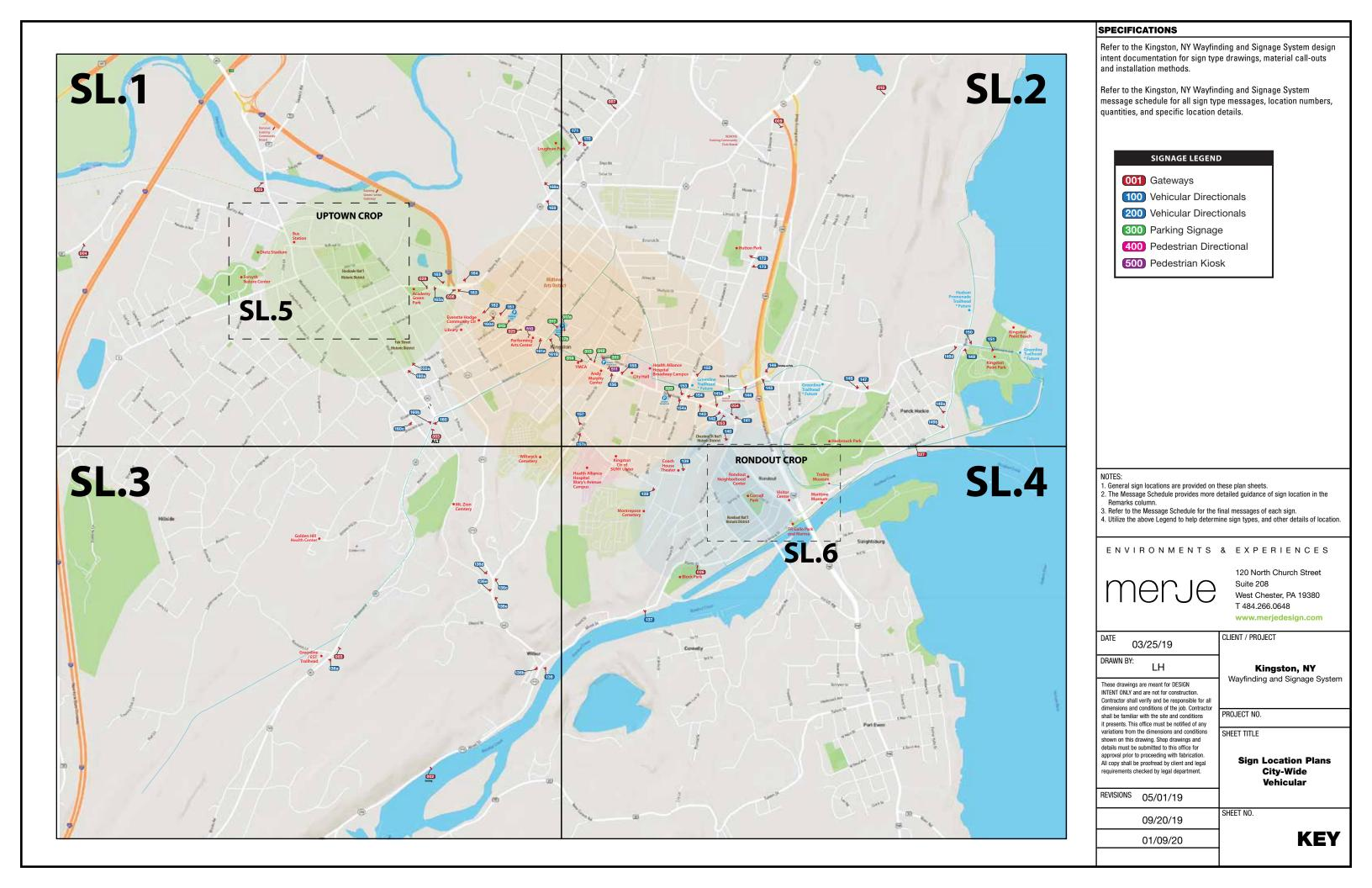
January 30, 2020

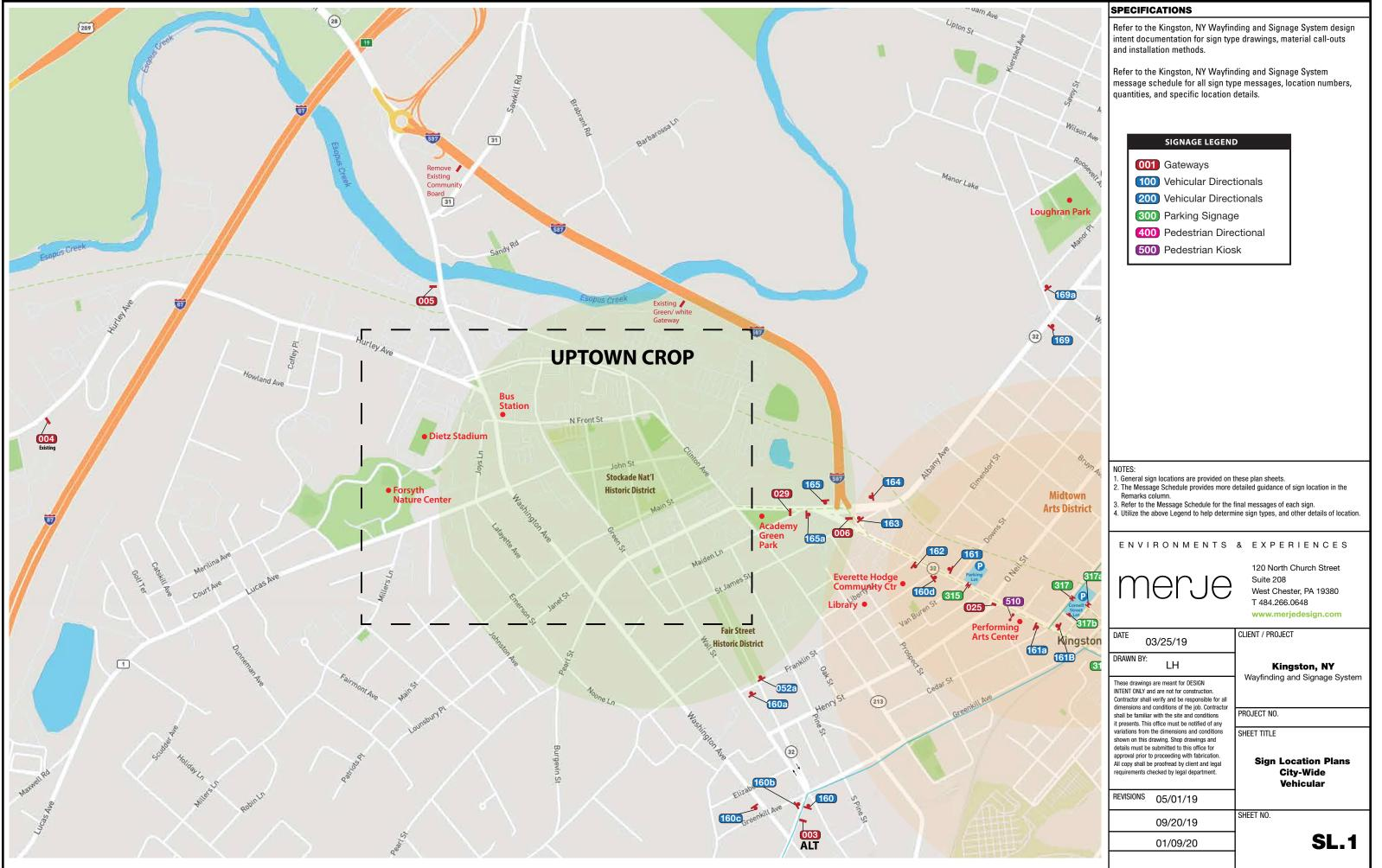
merje

MERJE | ENVIRONMENTS & EXPERIENCES 120 North Church Street Suite 208 West Chester, PA 19380 T 484.266.0648 www.merjedesign.com

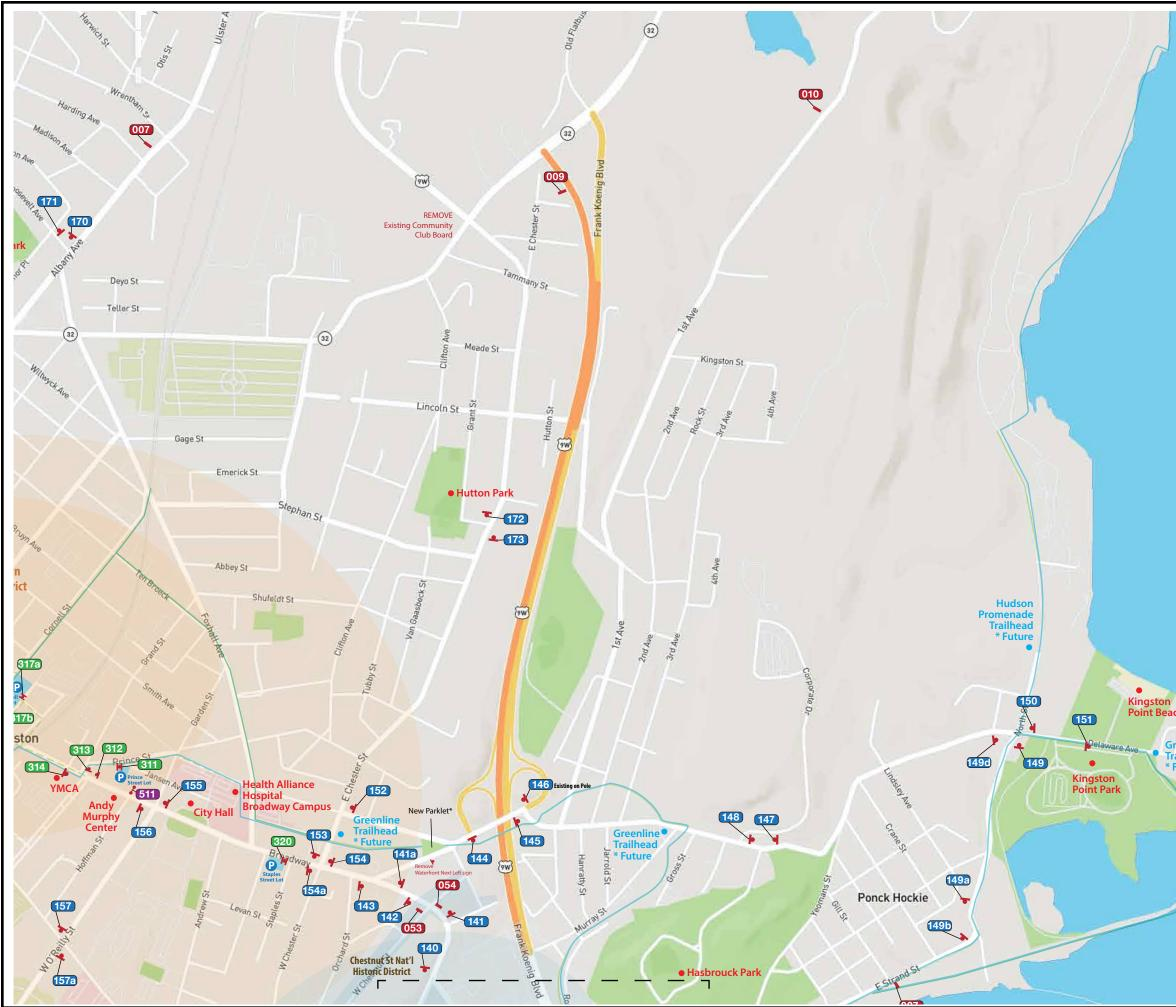
1

1 City-Wide Vehicular









Refer to the Kingston, NY Wayfinding and Signage System design intent documentation for sign type drawings, material call-outs and installation methods.

Refer to the Kingston, NY Wayfinding and Signage System message schedule for all sign type messages, location numbers, quantities, and specific location details.

SIGNAGE LEGEND

001 Gateways

100 Vehicular Directionals

200 Vehicular Directionals

300 Parking Signage

400 Pedestrian Directional

500 Pedestrian Kiosk

NOTES:

1. General sign locations are provided on these plan sheets.

merje

01/09/20

- 2. The Message Schedule provides more detailed guidance of sign location in the Remarks column.
- Refer to the Message Schedule for the final messages of each sign.
 Utilize the above Legend to help determine sign types, and other details of location.

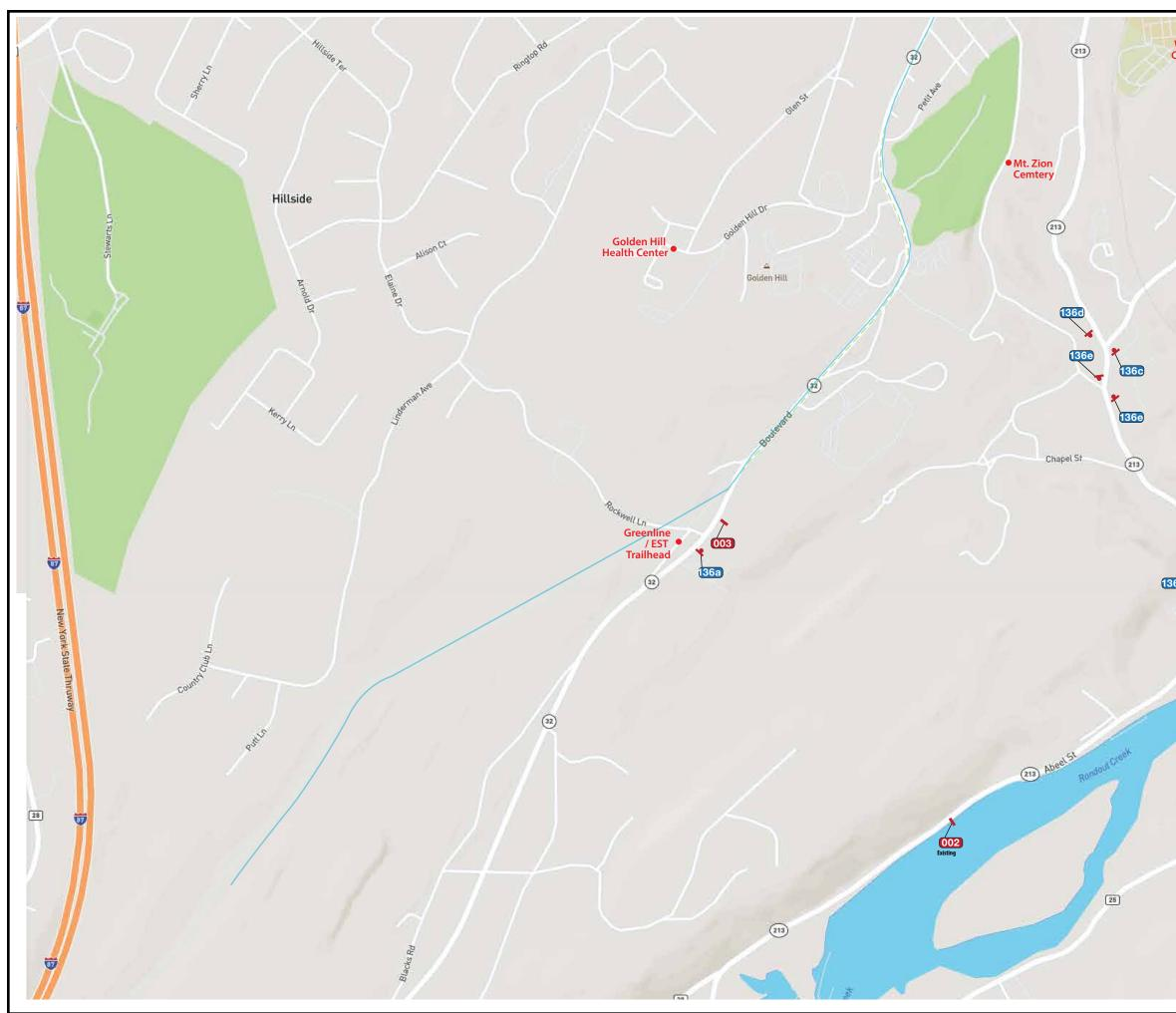
ENVIRONMENTS & EXPERIENCES

120 North Church Street Suite 208 West Chester, PA 19380 T 484.266.0648 www.merjedesign.com

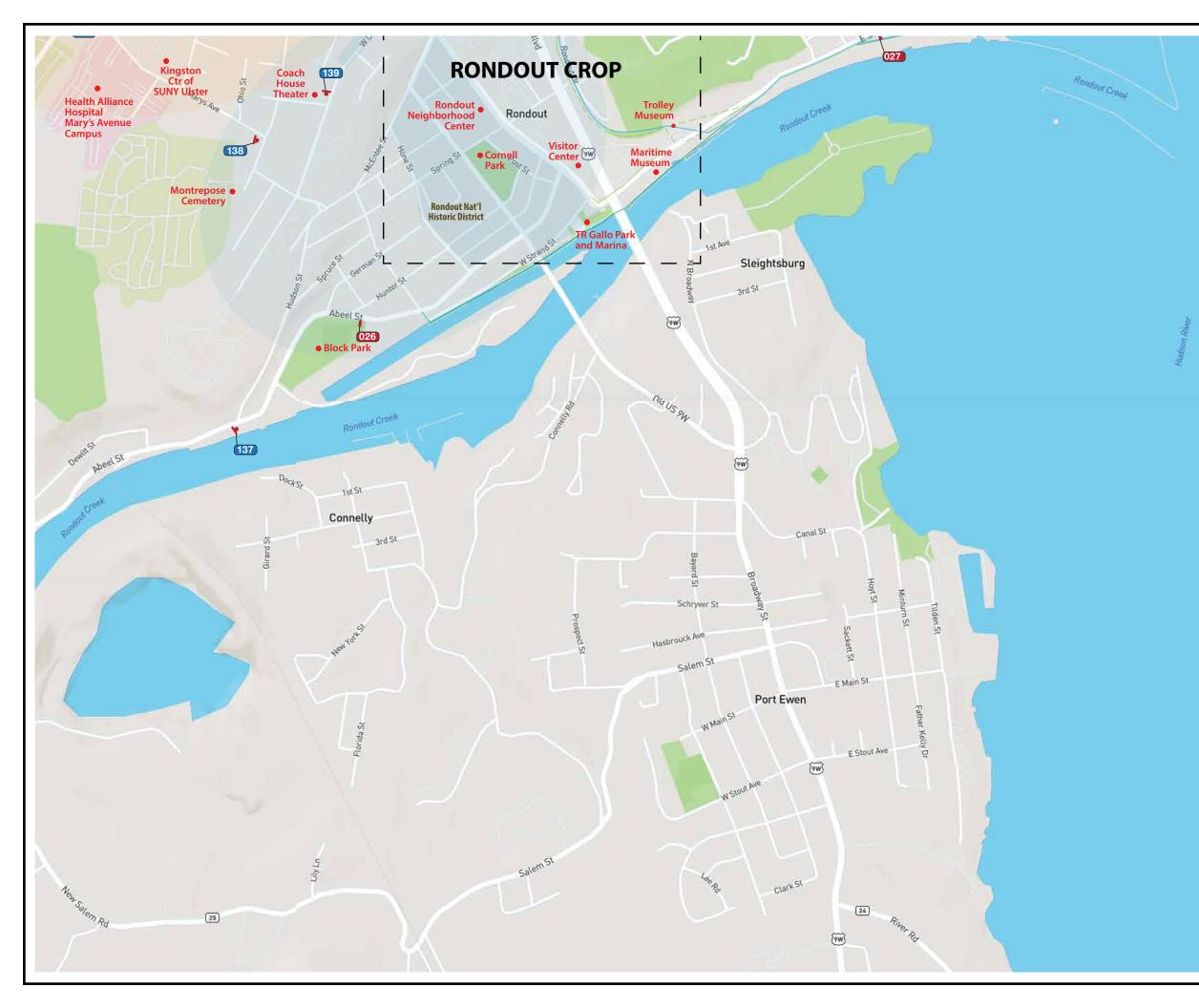
SL.2

CLIENT / PROJECT DATE 03/25/19 DRAWN BY: LH Kingston, NY Wayfinding and Signage System These drawings are meant for DESIGN INTENT ONLY and are not for construction. Contractor shall verify and be responsible for all dimensions and conditions of the job. Contractor PROJECT NO. shall be familiar with the site and conditions it presents. This office must be notified of any variations from the dimensions and conditions SHEET TITLE shown on this drawing. Shop drawings and details must be submitted to this office for approval prior to proceeding with fabrication. **Sign Location Plans** All copy shall be proofread by client and legal City-Wide requirements checked by legal department. Vehicular REVISIONS 05/01/19 SHEET NO. 09/20/19

ch	2
reen ailhe	line ead
Futu	re S
}	+



$\pi \wedge \pi$	SPECIFICATIONS				
Viltwyck • emetery	Refer to the Kingston, NY Wayfin intent documentation for sign typ and installation methods.				
	Refer to the Kingston, NY Wayfinding and Signage System message schedule for all sign type messages, location numbers, quantities, and specific location details.				
	 SIGNAGE LEGEND Goll Gateways Goll Vehicular Directionals Vehicular Directionals Vehicular Directionals Parking Signage Pedestrian Directional Pedestrian Kiosk 				
Wilbur	NOTES: 1. General sign locations are provided on t 2. The Message Schedule provides more or Remarks column. 3. Refer to the Message Schedule for the t 4. Utilize the above Legend to help determ	letailed guidance of sign location in the			
Π	ENVIRONMENTS	& EXPERIENCES			
	merje	120 North Church Street Suite 208 West Chester, PA 19380 T 484.266.0648 www.merjedesign.com			
1	DATE 03/25/19	CLIENT / PROJECT			
	DRAWN BY: LH These drawings are meant for DESIGN INTENT ONLY and are not for construction. Contractor shall verify and be responsible for all	Kingston, NY Wayfinding and Signage System			
	dimensions and conditions of the job. Contractor shall be familiar with the site and conditions it presents. This office must be notified of any	PROJECT NO.			
[25]	variations from the dimensions and conditions shown on this drawing. Shop drawings and details must be submitted to this office for approval prior to proceeding with fabrication. All copy shall be proofread by client and legal requirements checked by legal department.	SHEET TITLE Sign Location Plans City-Wide Vehicular			
	REVISIONS 05/01/19				
	09/20/19	SHEET NO.			
	01/09/20	SL.3			



Refer to the Kingston, NY Wayfinding and Signage System design intent documentation for sign type drawings, material call-outs and installation methods.

Refer to the Kingston, NY Wayfinding and Signage System message schedule for all sign type messages, location numbers, quantities, and specific location details.

SIGNAGE LEGEND

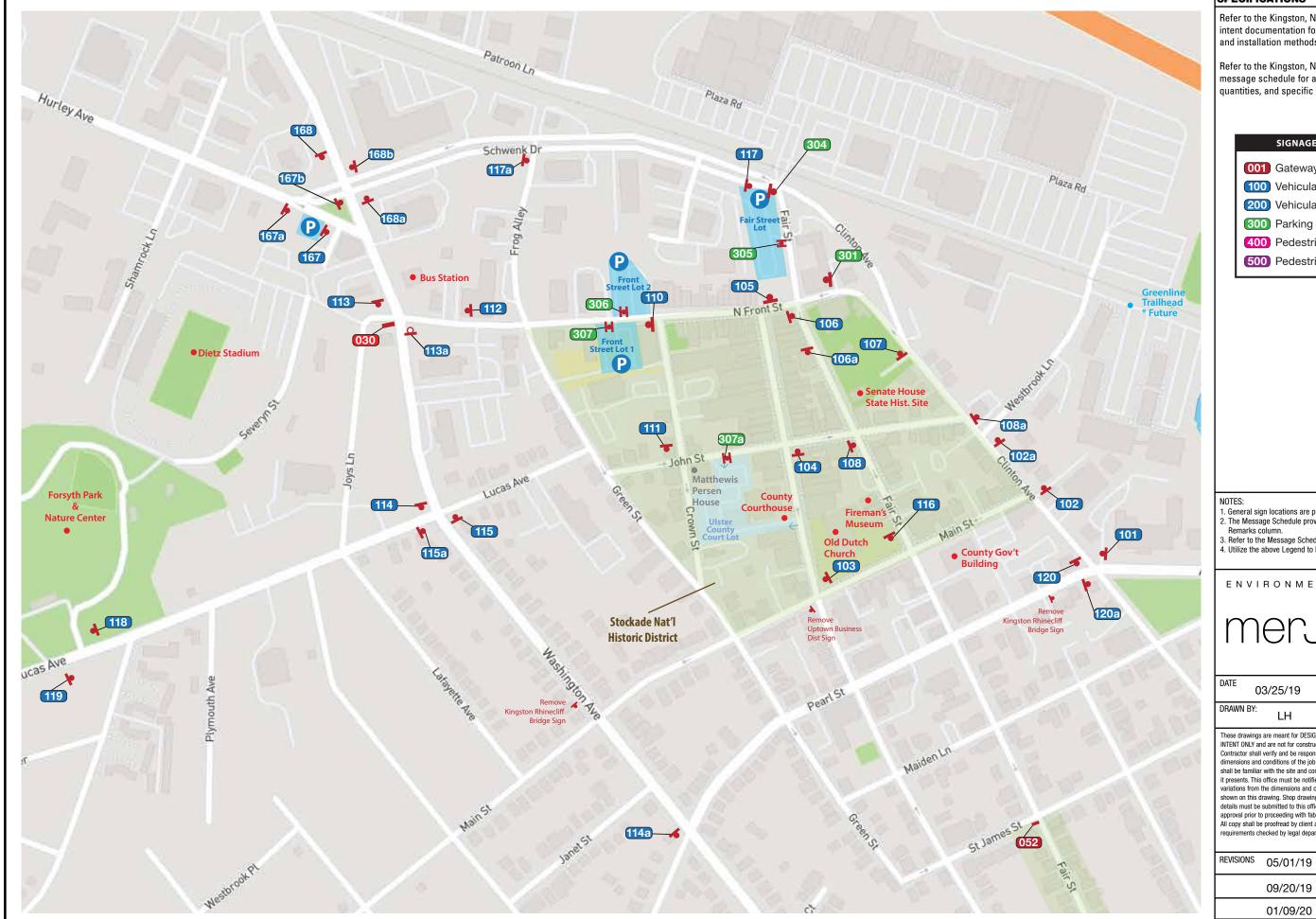
- **001** Gateways
- **100** Vehicular Directionals
- **200** Vehicular Directionals
- **300** Parking Signage
- 400 Pedestrian Directional
- 500 Pedestrian Kiosk

NOTES:

- 1. General sign locations are provided on these plan sheets.
- 2. The Message Schedule provides more detailed guidance of sign location in the
- Remarks column. 3. Refer to the Message Schedule for the final messages of each sign. 4. Utilize the above Legend to help determine sign types, and other details of location.

ENVIRONMENTS	& EXPERIENCES
merje	120 North Church Street Suite 208 West Chester, PA 19380 T 484.266.0648 www.merjedesign.com
DATE 03/25/19	CLIENT / PROJECT
DRAWN BY:	Kingston, NY Wayfinding and Signage System
These drawings are meant for DESIGN INTENT ONLY and are not for construction. Contractor shall verify and be responsible for all dimensions and conditions of the job. Contractor	
shall be familiar with the site and conditions it presents. This office must be notified of any	PROJECT NO.
variations from the dimensions and conditions shown on this drawing. Shop drawings and	SHEET TITLE
details must be submitted to this office for approval prior to proceeding with fabrication. All copy shall be proofread by client and legal requirements checked by legal department.	Sign Location Plans City-Wide Vehicular
REVISIONS 05/01/19	
09/20/19	SHEET NO.
01/09/20	SL.4

Uptown Crop Vehicular



Refer to the Kingston, NY Wayfinding and Signage System design intent documentation for sign type drawings, material call-outs and installation methods.

Refer to the Kingston, NY Wayfinding and Signage System message schedule for all sign type messages, location numbers, quantities, and specific location details.

SIGNAGE LEGEND

- **001** Gateways
- **100** Vehicular Directionals
- **200** Vehicular Directionals
- 300 Parking Signage
- 400 Pedestrian Directional
- **500** Pedestrian Kiosk

NOTES:

- 1. General sign locations are provided on these plan sheets.
- 2. The Message Schedule provides more detailed guidance of sign location in the
- Remarks column. 3. Refer to the Message Schedule for the final messages of each sign. 4. Utilize the above Legend to help determine sign types, and other details of location.

ENVIRONMENTS & EXPERIENCES

merje

03/25/19

LH

120 North Church Street Suite 208 West Chester, PA 19380 T 484.266.0648 www.merjedesign.com

DATE

DRAWN BY:

These drawings are meant for DESIGN INTENT ONLY and are not for construction. Contractor shall verify and be responsible for all dimensions and conditions of the job. Contractor shall be familiar with the site and conditions it presents. This office must be notified of any variations from the dimensions and conditions shown on this drawing. Shop drawings and details must be submitted to this office for approval prior to proceeding with fabrication. All copy shall be proofread by client and legal requirements checked by legal department.

09/20/19

01/09/20

CLIENT / PROJECT

Kingston, NY

Wayfinding and Signage System

PROJECT NO.

SHEET TITLE

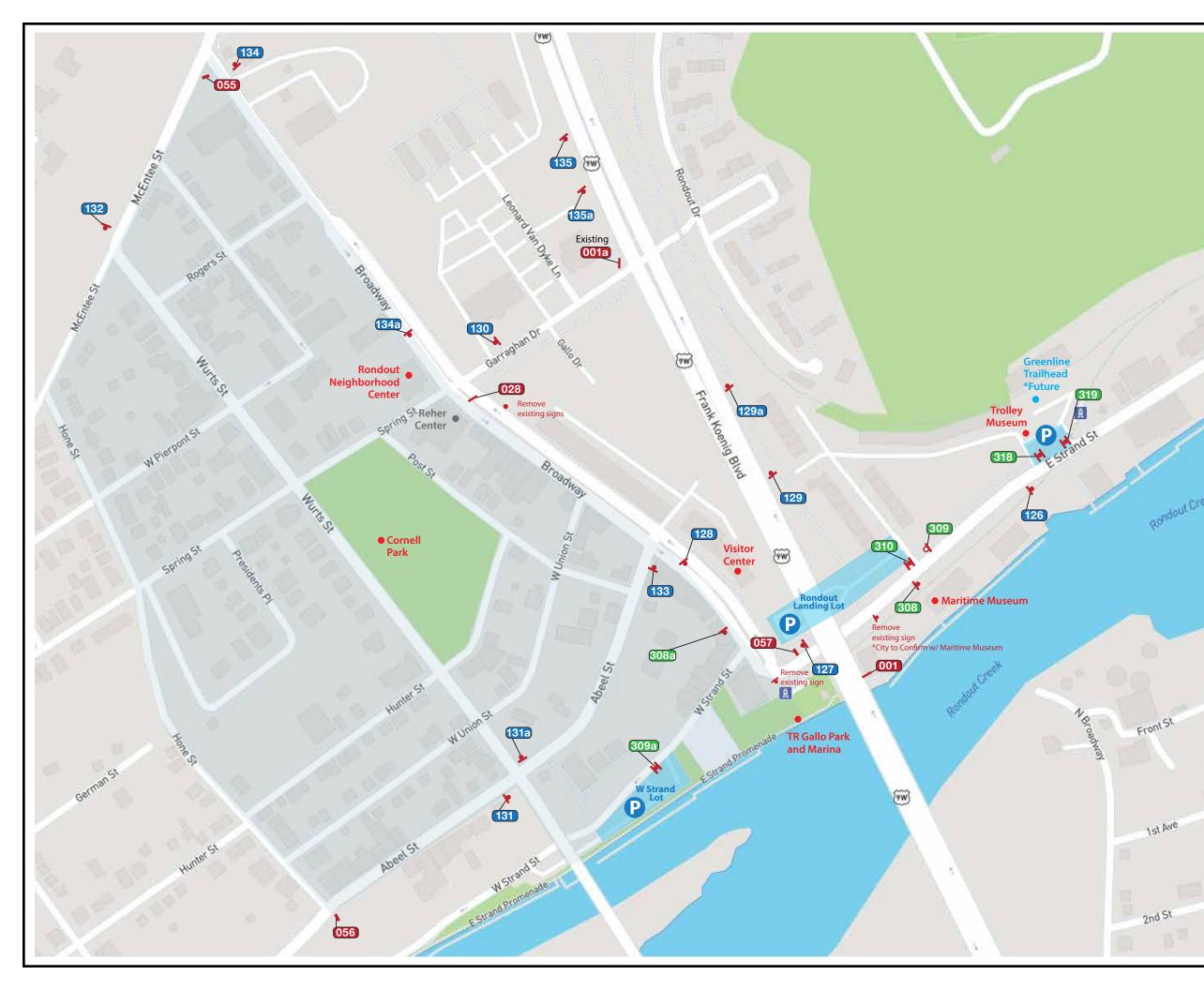
Uptown Crop Sign Location Plans Vehicular

SHEET NO.



3

Waterfront Crop Vehicular



Refer to the Kingston, NY Wayfinding and Signage System design intent documentation for sign type drawings, material call-outs and installation methods.

Refer to the Kingston, NY Wayfinding and Signage System message schedule for all sign type messages, location numbers, quantities, and specific location details.

SIGNAGE LEGEND

- **001** Gateways
- **100** Vehicular Directionals
- **200** Vehicular Directionals
- 300 Parking Signage
- 400 Pedestrian Directional
- **500** Pedestrian Kiosk

NOTES:

- 1. General sign locations are provided on these plan sheets.
- 2. The Message Schedule provides more detailed guidance of sign location in the
- Remarks column. 3. Refer to the Message Schedule for the final messages of each sign. 4. Utilize the above Legend to help determine sign types, and other details of location.

ENVIRONMENTS & EXPERIENCES

merje

120 North Church Street Suite 208 West Chester, PA 19380 T 484.266.0648 www.merjedesign.com

DATE

DRAWN BY: LH

These drawings are meant for DESIGN INTENT ONLY and are not for construction. Contractor shall verify and be responsible for all dimensions and conditions of the job. Contractor shall be familiar with the site and conditions it presents. This office must be notified of any variations from the dimensions and conditions shown on this drawing. Shop drawings and details must be submitted to this office for approval prior to proceeding with fabrication. All copy shall be proofread by client and legal requirements checked by legal department.

09/20/19

01/09/20

REVISIONS 05/01/19

03/25/19

CLIENT / PROJECT

Kingston, NY

Wayfinding and Signage System

PROJECT NO.

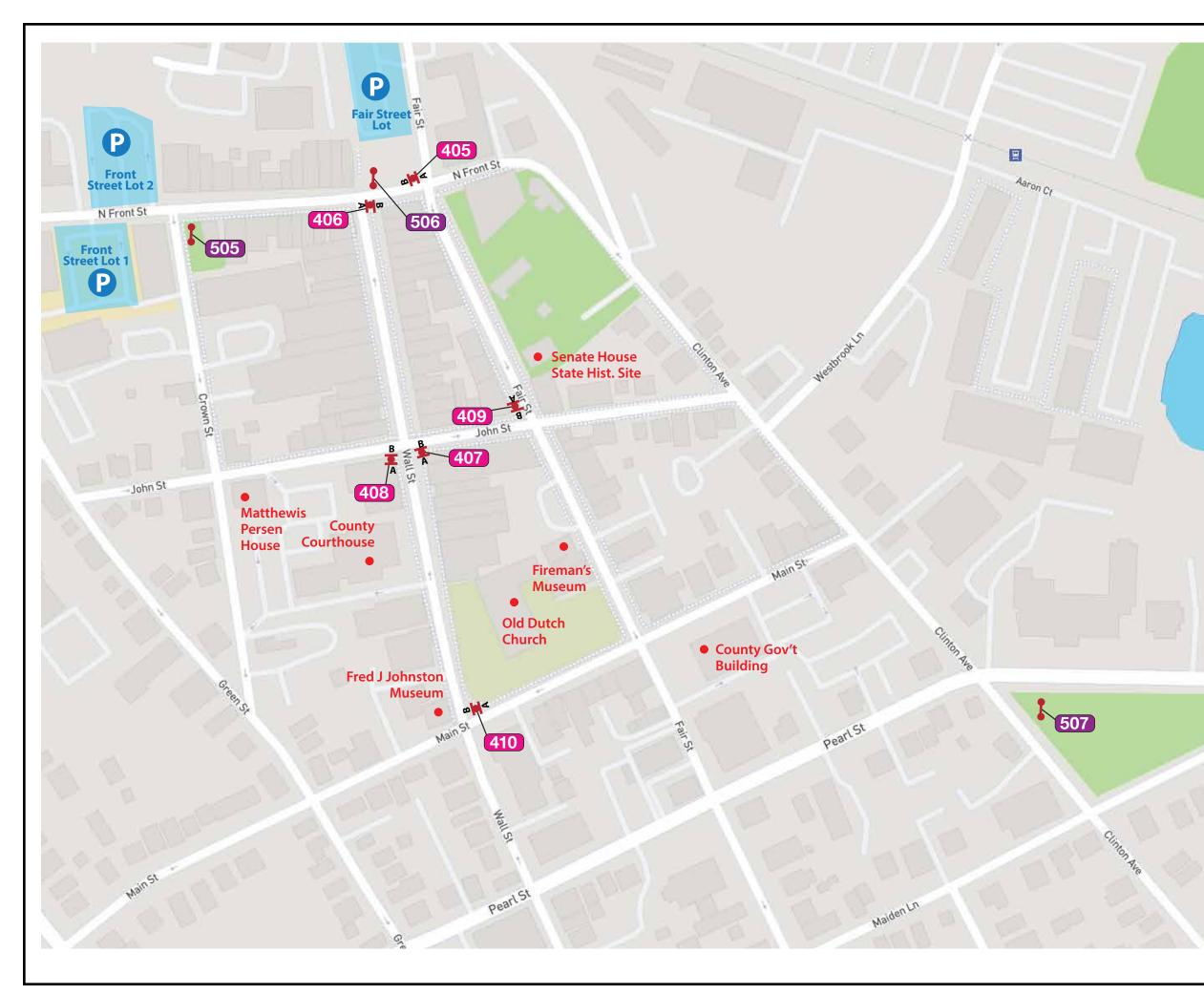
SHEET TITLE

Waterfront Crop Sign Location Plans Vehicular

SHEET NO.



Uptown Crop Pedestrian



Refer to the Kingston, NY Wayfinding and Signage System design intent documentation for sign type drawings, material call-outs and installation methods.

Refer to the Kingston, NY Wayfinding and Signage System message schedule for all sign type messages, location numbers, quantities, and specific location details.

SIGNAGE LEGEND

- **001** Gateways
- **100** Vehicular Directionals
- **200** Vehicular Directionals
- 300 Parking Signage
- 400 Pedestrian Directional
- 500 Pedestrian Kiosk

NOTES:

Mal

- 1. General sign locations are provided on these plan sheets.
- 2. The Message Schedule provides more detailed guidance of sign location in the
- Remarks column. 3. Refer to the Message Schedule for the final messages of each sign. 4. Utilize the above Legend to help determine sign types, and other details of location.

ENVIRONMENTS & EXPERIENCES

merje

01/09/20

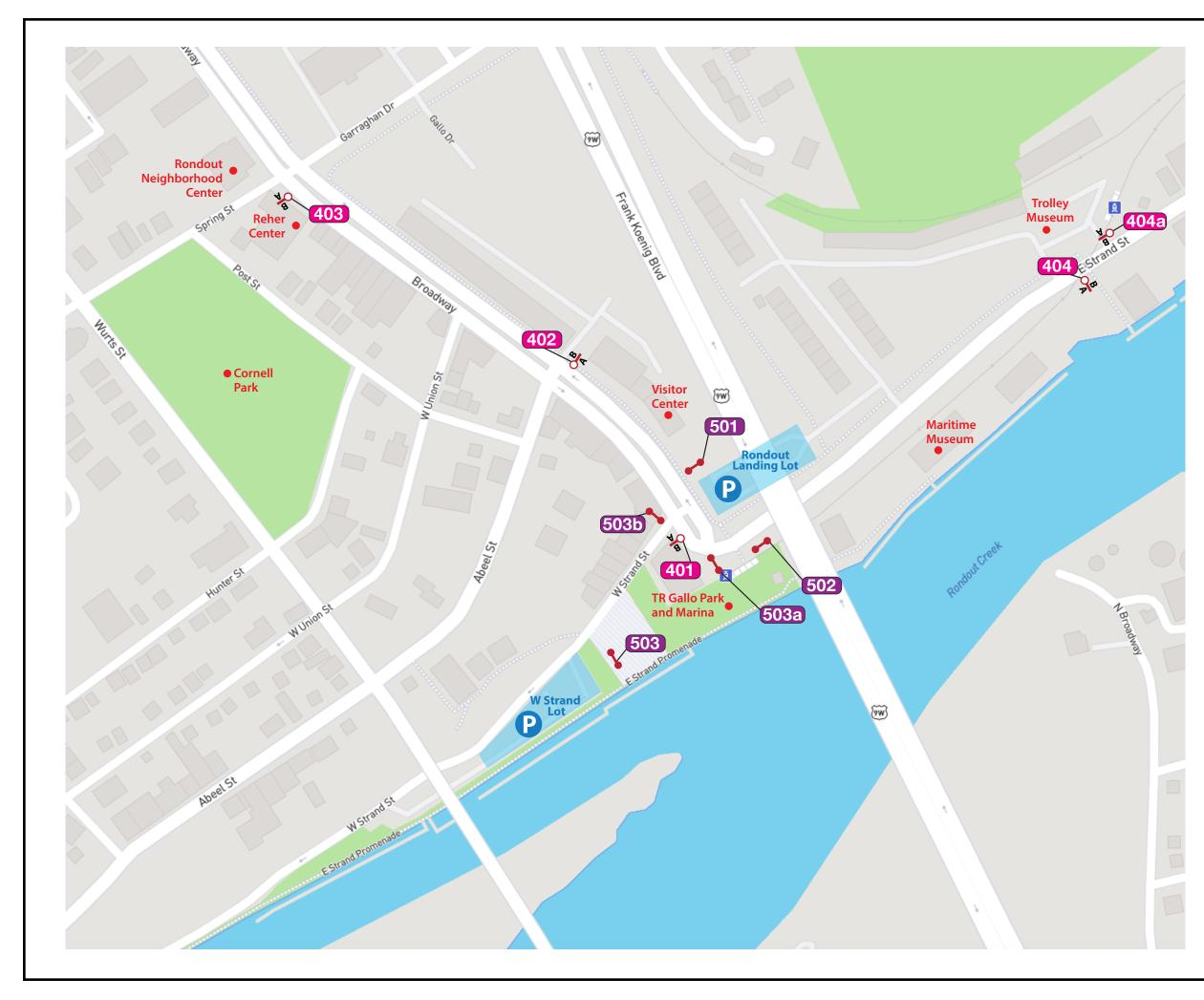
120 North Church Street Suite 208 West Chester, PA 19380 T 484.266.0648 www.merjedesign.com

CLIENT / PROJECT DATE 03/25/19 DRAWN BY: LH Kingston, NY Wayfinding and Signage System These drawings are meant for DESIGN INTENT ONLY and are not for construction. Contractor shall verify and be responsible for all dimensions and conditions of the job. Contractor shall be familiar with the site and conditions it presents. This office must be notified of any variations from the dimensions and conditions PROJECT NO. SHEET TITLE shown on this drawing. Shop drawings and details must be submitted to this office for approval prior to proceeding with fabrication. Uptown Crop All copy shall be proofread by client and legal Sign Location Plans requirements checked by legal department. Pedestrian REVISIONS 05/01/19 SHEET NO. 09/20/19



5

Waterfront Crop Pedestrian



Refer to the Kingston, NY Wayfinding and Signage System design intent documentation for sign type drawings, material call-outs and installation methods.

Refer to the Kingston, NY Wayfinding and Signage System message schedule for all sign type messages, location numbers, quantities, and specific location details.

SIGNAGE LEGEND

- **001** Gateways
- **100** Vehicular Directionals
- **200** Vehicular Directionals
- 300 Parking Signage
- 400 Pedestrian Directional
- **500** Pedestrian Kiosk

NOTES:

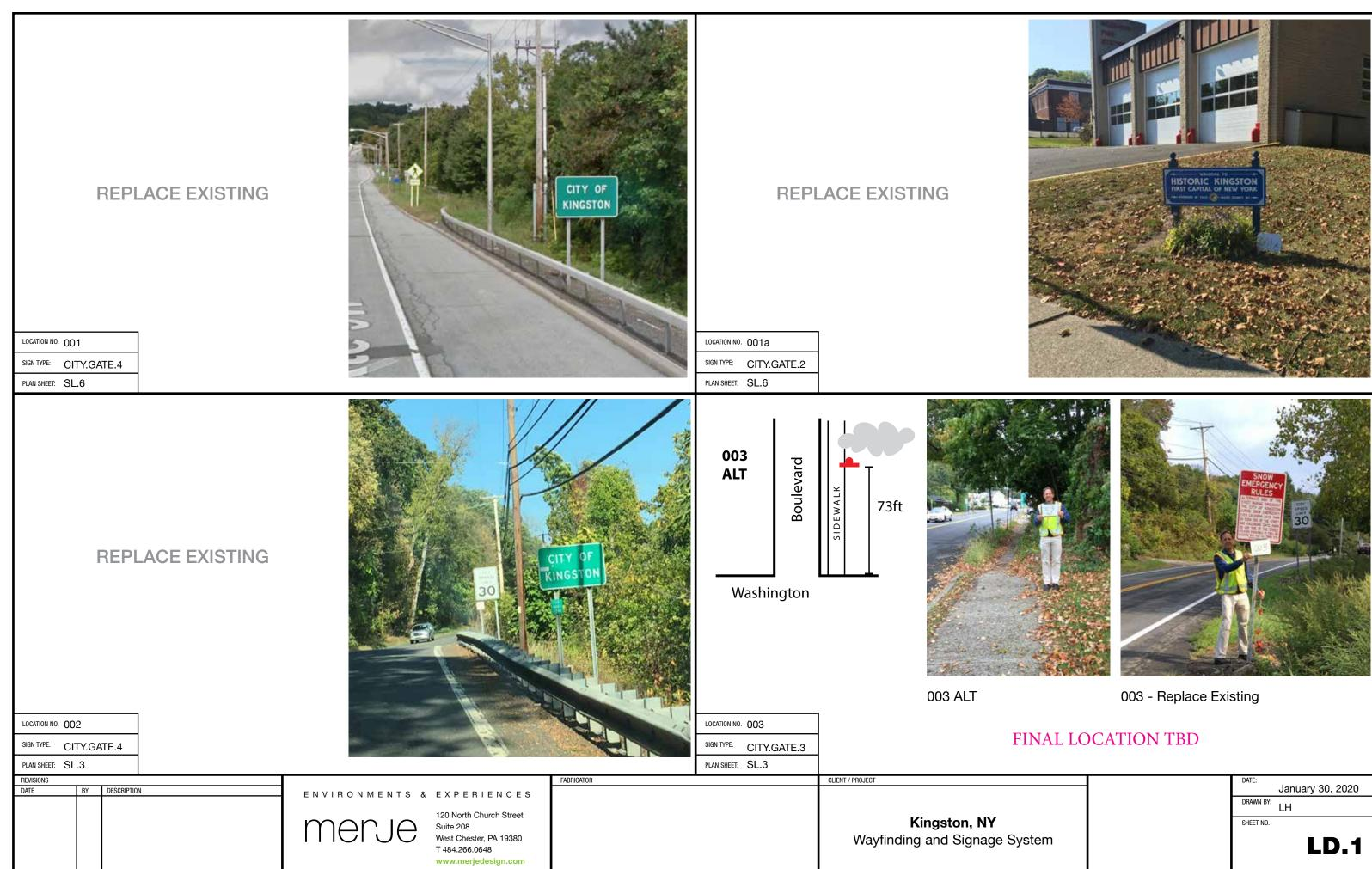
- 1. General sign locations are provided on these plan sheets.
- 2. The Message Schedule provides more detailed guidance of sign location in the
- Remarks column. 3. Refer to the Message Schedule for the final messages of each sign. 4. Utilize the above Legend to help determine sign types, and other details of location.

ENVIRONMENTS & EXPERIENCES 120 North Church Street merje Suite 208 West Chester, PA 19380

T 484.266.0648 www.merjedesign.com

CLIENT / PROJECT DATE 03/25/19 DRAWN BY: LH Kingston, NY Wayfinding and Signage System These drawings are meant for DESIGN INTENT ONLY and are not for construction. Contractor shall verify and be responsible for all dimensions and conditions of the job. Contractor shall be familiar with the site and conditions it presents. This office must be notified of any variations from the dimensions and conditions PROJECT NO. SHEET TITLE shown on this drawing. Shop drawings and details must be submitted to this office for approval prior to proceeding with fabrication. Waterfront Crop All copy shall be proofread by client and legal Sign Location Plans requirements checked by legal department. Pedestrian REVISIONS 05/01/19 SHEET NO. 09/20/19 **SL.8** 01/09/20

. ≥aUSf[a`6₩fS[⁄e



	DATE:	January 30, 2020
	DRAWN BY:	LH
	SHEET NO.	
stem		LD.1




	DATE: Drawn by:	January 30, 2020
stem	SHEET NO.	LD.2



rstem	SH	HEET NO.	LD.3
		Date: Drawn by:	January 30, 2020

REPLACE EXISTING				
LOCATION NO. 030 SIGN TYPE: U.GATE.1 PLAN SHEET: SL.5		LOCATION NO. 052 SIGN TYPE: HIST.GATE PLAN SHEET: SL.5		
REVISIONS DATE BY DESCRIPTION	ENVIRONMENTS & EXPERIENCES	FABRICATOR	CLIENT / PROJECT	DATE: January 30, 2020 DRAWN BY: LH
	120 North Church Street Suite 208 West Chester, PA 19380 T 484.266.0648 www.merjedesign.com		Kingston, NY Wayfinding and Signage System	SHEET NO.





LOCATION NO. 052a SIGN TYPE: HIST.GATE.1 PLAN SHEET: SL.5	<image/>	2	4ft dway
LOCATION NO. 054 SIGN TYPE: HIST.GATE.1 PLAN SHEET: SL.2 REVISIONS	<image/>	O55 O55 Broadway Location No. 055 Sign type: HIST.GATE.1 PLAN SHEET: SL.6	SCHOOL O Tree 15ft McEntee St McEntee St
DATE BY DESCRIPTION	ENVIRONMENTS & EXPERIENCES 120 North Church Street Suite 208 West Chester, PA 19380 T 484.266.0648 www.merjedesign.com		Kingston, NY Wayfinding and Signage Sys





rstem	SHEET NO.	LD.5
	DRAWN BY:	LH
	DATE:	January 30, 2020

LOCATION NO. 056 SIGN TYPE: HIST.GATE.1 PLAN SHEET: SL.6			LOCATION NO. 057 SIGN TYPE: HIST.GATE.1 PLAN SHEET: SL.6	ATION TBD	
LOCATION NO. SIGN TYPE: PLAN SHEET: BEVISIONS		-	LOCATION NO. SIGN TYPE: PLAN SHEET:	CLIENT / PROJECT	DATE-
REVISIONS DATE BY DESCRIPTION	ENVIRONMENTS & EXPERIENCES 120 North Church Street Suite 208 West Chester, PA 19380 T 484.266.0648 www.merjedesign.com	FABRICATOR		CLIENT / PROJECT Kingston, NY Wayfinding and Signage System	DATE: January 30, 2020 DRAWN BY: LH SHEET NO. LD.6

REPLACE EXISTING		8	ACE EXISTING OCATE NO PARKING SIGN)
PLAN SHEET: SL.5		PLAN SHEET: SL.5	I
Westbrook		LOCATION NO. 103 SIGN TYPE: VDIR.2	ACE EXISTING
PLAN SHEET: SL.5 REVISIONS	FABRICATOR	PLAN SHEET: SL.5	CLIENT / PROJECT
DATE BY DESCRIPTION	ENVIRONMENTS & EXPERIENCES 120 North Church Street Suite 208 West Chester, PA 19380 T 484.266.0648 www.merjedesign.com		Kingston, NY Wayfinding and Signage Syst





	DATE:	January 30, 2020
	DRAWN BY:	LH
stem	SHEET NO.	
SLEITI		LD.7



	DATE	
	DATE:	January 30, 2020
	DRAWN BY:	LH
	SHEET NO.	
stem		LD.8



stem	SHEET NO.	
	DRAWN BY: LH	
	DATE: January 30, 2020	

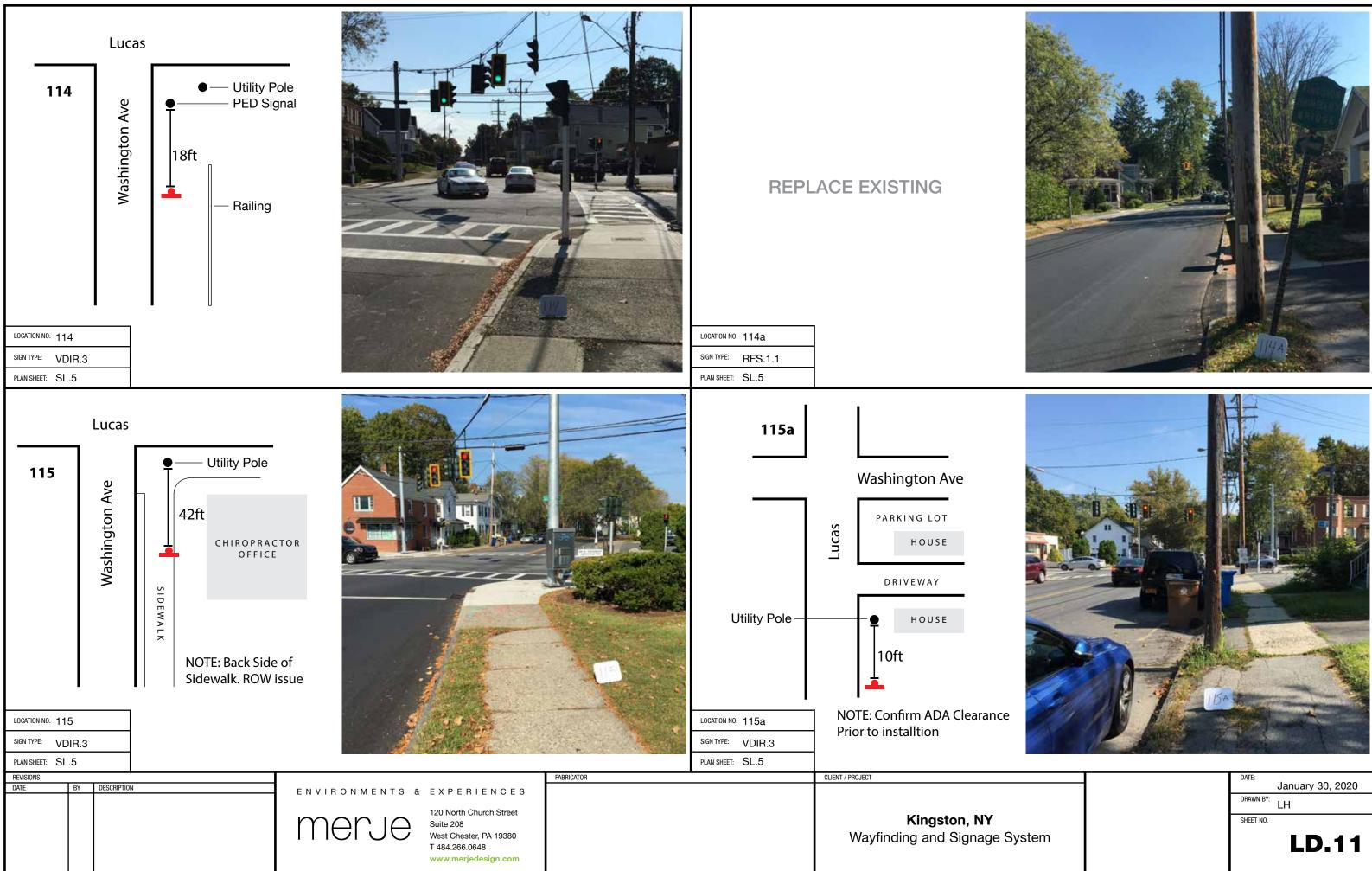


Suite 208

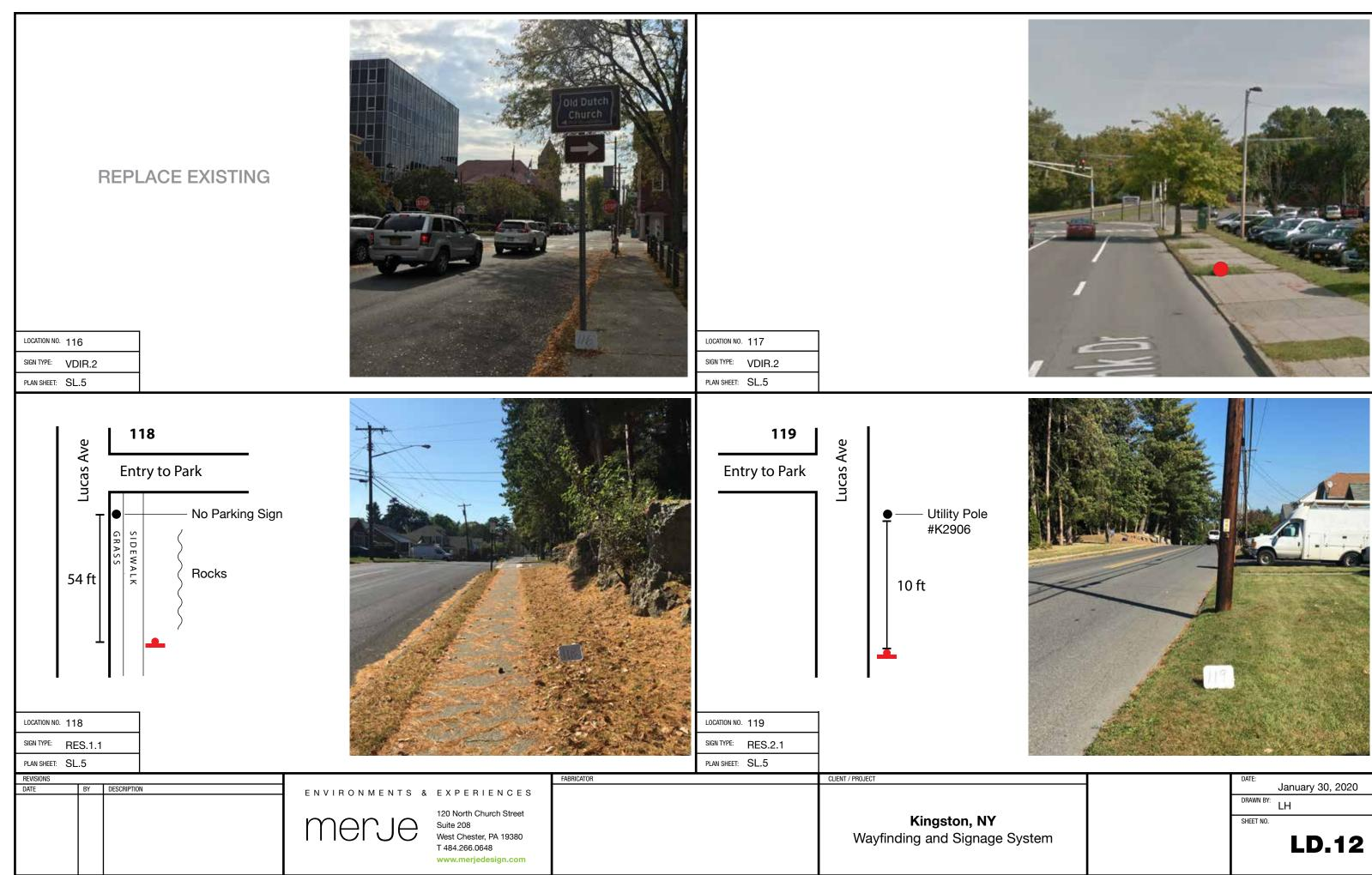
T 484.266.0648 www.merjedesign.com

West Chester, PA 19380

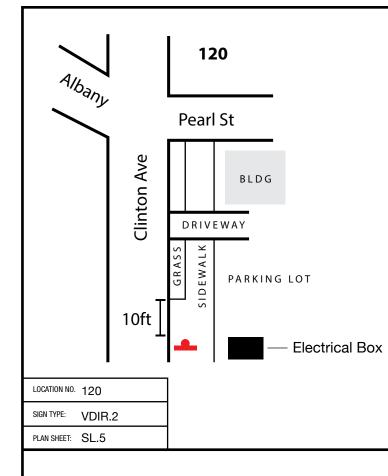
/ PROJECT	DATE:
	January 30, 2020 DRAWN BY: LH
Kingston, NY Wayfinding and Signage System	SHEET NO.



	-	
	DATE:	January 30, 2020
	DRAWN BY:	LH
	SHEET NO.	
stem		LD.11



	DATE: January 30, 20)20
	DRAWN BY: LH	
	SHEET NO.	
rstem	LD.1	2



LOCATION NO. 126

SIGN TYPE: VDIR.3

BY DESCRIPTION

PLAN SHEET: SL.6

REVISIONS DATE



REPLACE EXISTING


	VDIII.I
	PLAN SHEET: SL.5
<image/>	LOCATION NO. 127 SIGN TYPE: VDIR.2 PLAN SHEET: SL.6
ENVIRONMENTS & EXPERIENCES	
120 North Church Street Suite 208 West Chester, PA 19380 T 484.266.0648	

www.merjedesign.com

LOCATION NO.	120a
SIGN TYPE:	VDIR.1
PLAN SHEET:	SL.5

Kingston, NY Wayfinding and Signage Sys

CLIENT / PROJECT





DATE: January 30, 2020
drawn by: LH
SHEET NO.
LD.13

		REPL	ACE EXISTING
LOCATION NO. 128 SIGN TYPE: VDIR.3 PLAN SHEET: SL.6		LOCATION NO. 129 SIGN TYPE: VDIR.6 PLAN SHEET: SL.6	
REPLACE EXISTING	<image/>	LOCATION NO. 130 SIGN TYPE: VDIR.3 PLAN SHEET: SL.6	LACE EXISTING
DATE BY DESCRIPTION	ENVIRONMENTS & EXPERIENCES 120 North Church Street Suite 208 West Chester, PA 19380 T 484.266.0648 www.merjedesign.com		Kingston, NY Wayfinding and Signage Sys




rstem	SHEET N	LD.14
	DATE: DRAWN	January 30, 2020 ^{W:} LH



	DATE	
	DATE:	January 30, 2020
	DRAWN BY:	LH
	SHEET NO.	
stem		LD.15




stem	SH	sheet no.	LD.16
	DR	Drawn By:	LH
	DA	DATE:	January 30, 2020



	DATE:	January 30, 2020
	DRAWN BY:	LH
	SHEET NO.	
/stem		LD.17



	DATE:	January 30, 2020
	DRAWN BY:	LH
	SHEET NO.	
rstem		LD.18



	DATE: J Drawn By:	anuary 30, 2020
vstem	SHEET NO.	⊔ LD.19
		LD:13





LOCATION NO.	144
SIGN TYPE:	VDIR.6
Plan Sheet:	SL.2

LOCATION NO.	143
SIGN TYPE:	VDIR.3
PLAN SHEET:	SL.2

LOCATION NO. 145



MOUNT TO EXISTING POLE *DOT ROW

SIGN TYPE: VDIR.2 PLAN SHEET: SL.2		1 tose	and the second	SIGN TYPE: RES.3.2 PLAN SHEET: SL.2			
REVISIONS DATE BY DESCRIPTION		ENVIRONMENTS & EXPERIENCES 120 North Church Street Suite 208 West Chester, PA 19380	FABRICATOR		CLIENT / PROJECT Kingston, NY Wayfinding and Signage System	DATE: January 30, 2020 DRAWN BY: LH SHEET NO.	
		T 484.266.0648 www.merjedesign.com			Waymang and Oighage Oystern		LD.20





vstem	-	DRAWN BY: Sheet No.	ц ID 21
otom			LD.21



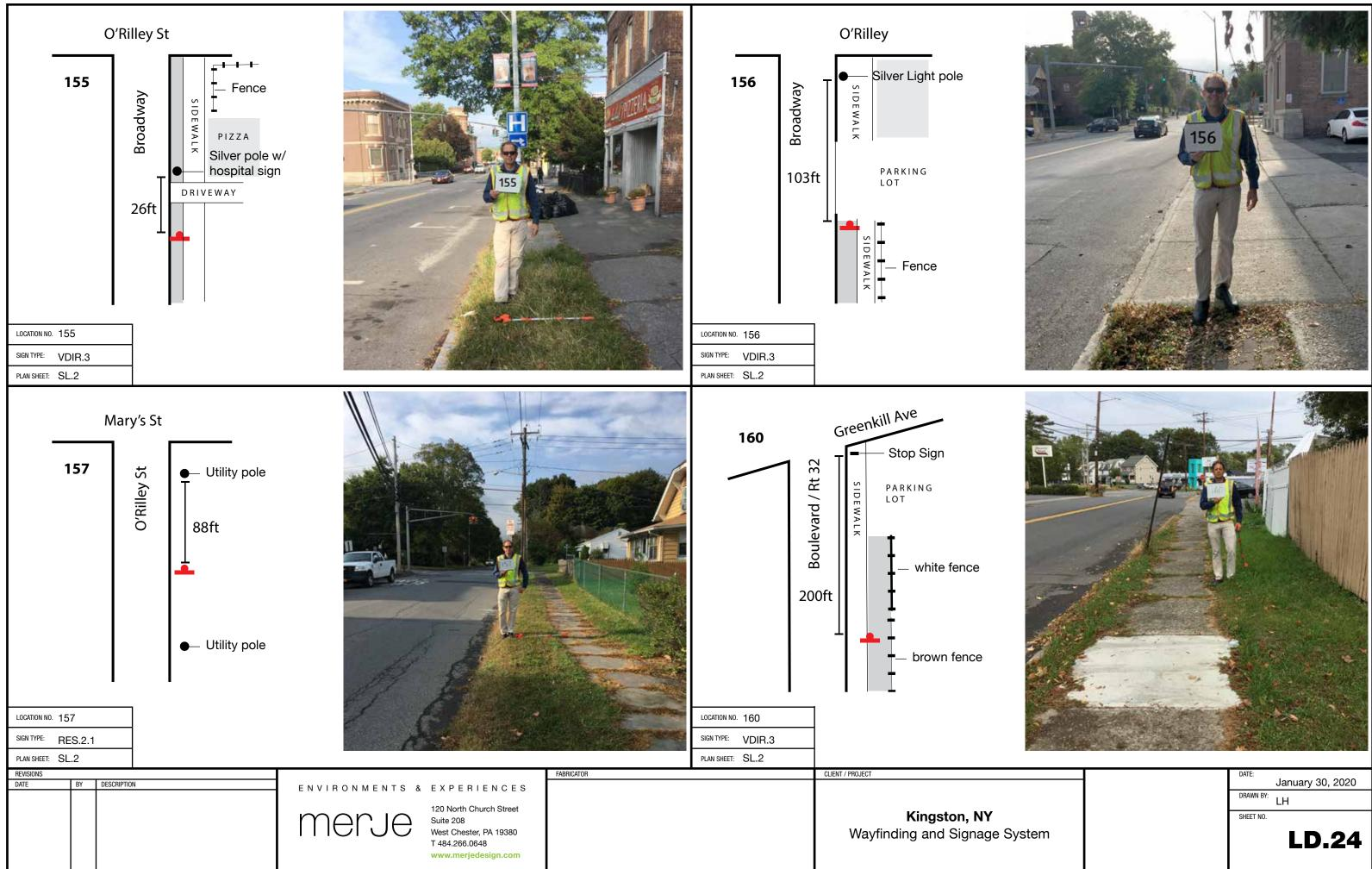
stem	DRAWN BY: Sheet No.	L D OO
3.611		LD.22

LOCATION NO. 152 SIGN TYPE: RES.3.1 PLAN SHEET: SL.2		Image: Control of the second secon	ACE EXISTING
LOCATION NO. 154 SIGN TYPE: RES.2.1 PLAN SHEET: SL.2	<image/>	Image: Control of the second secon	E EXISTING POST
REVISIONS DATE BY DESCRIPTION	FABRICATOR ENVIRONMENTS & EXPERIENCES		CLIENT / PROJECT
	120 North Church Street Suite 208 West Chester, PA 19380 T 484.266.0648 www.merjedesign.com		Kingston, NY Wayfinding and Signage Sys

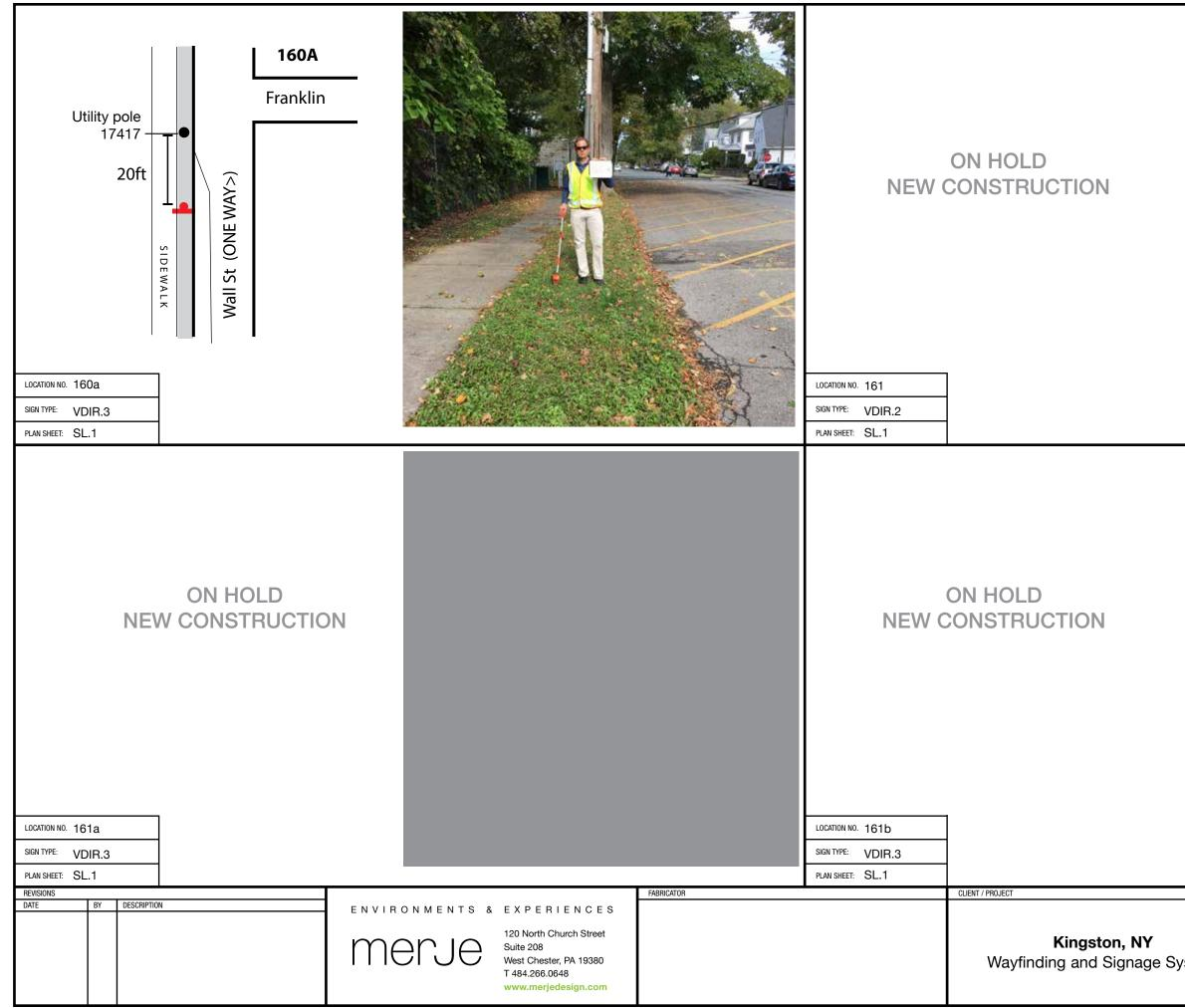




rstem	Sheet No.	LD.23
	DRAWN BY:	LH
	DATE:	January 30, 2020



rstem	SHEE	LD.24
	DATE	January 30, 2020




	DATE:	
/stem	J	anuary 30, 2020 H LD.25

ON HOLD NEW CONSTRUCTION				ON HOLD CONSTRUCTION		
SIGN TYPE: VDIR.3 Plan sheet: SL.1			N TYPE: VDIR.2 N SHEET: SL.1			
LOCATION NO. 164 SIGN TYPE: VDIR.2 PLAN SHEET: SL.1		SIGN		ON HOLD CONSTRUCTION		
REVISIONS DATE BY DESCRIPTION	ENVIRONMENTS & EXPERIENCES 120 North Church Street Suite 208 West Chester, PA 19380 T 484.266.0648 www.merjedesign.com	FABRICATOR		CLIENT / PROJECT Kingston, NY Wayfinding and Signage Syste	D S	ATE: January 30, 2020 RAWN BY: LH IHEET NO. LD.26



	DATE:
	January 30, 2020
	drawn by: LH
	SHEET NO.
stem	LD.27




rstem	SHEET NO.	LD.28
	DATE: Drawn by:	January 30, 2020 LH



vstem	UNEEP NO.	LD.29
	DRAWN BY: Sheet No.	LH
	DATE:	January 30, 2020

LOCATION NO. 160b SIGN TYPE: VDIR.2 PLAN SHEET: SL.1		LOCATION NO. 160C SIGN TYPE: VDIR.1 PLAN SHEET: SL.1	
LOCATION NO. 160c SIGN TYPE: VDIR.1 PLAN SHEET: SL.1 REVISIONS		LOCATION NO. 167b SIGN TYPE: VDIR.2 PLAN SHEET: SL.5	CLIENT / PROJECT
DATE BY DESCRIPTION	ENVIRONMENTS & EXPERIENCES 120 North Church Street Suite 208 West Chester, PA 19380 Trial conditions		Kingston, NY Wayfinding and Signage Sys
	West Chester, PA 19380 T 484.266.0648 www.merjedesign.com		Wayfinding and Signage Sys



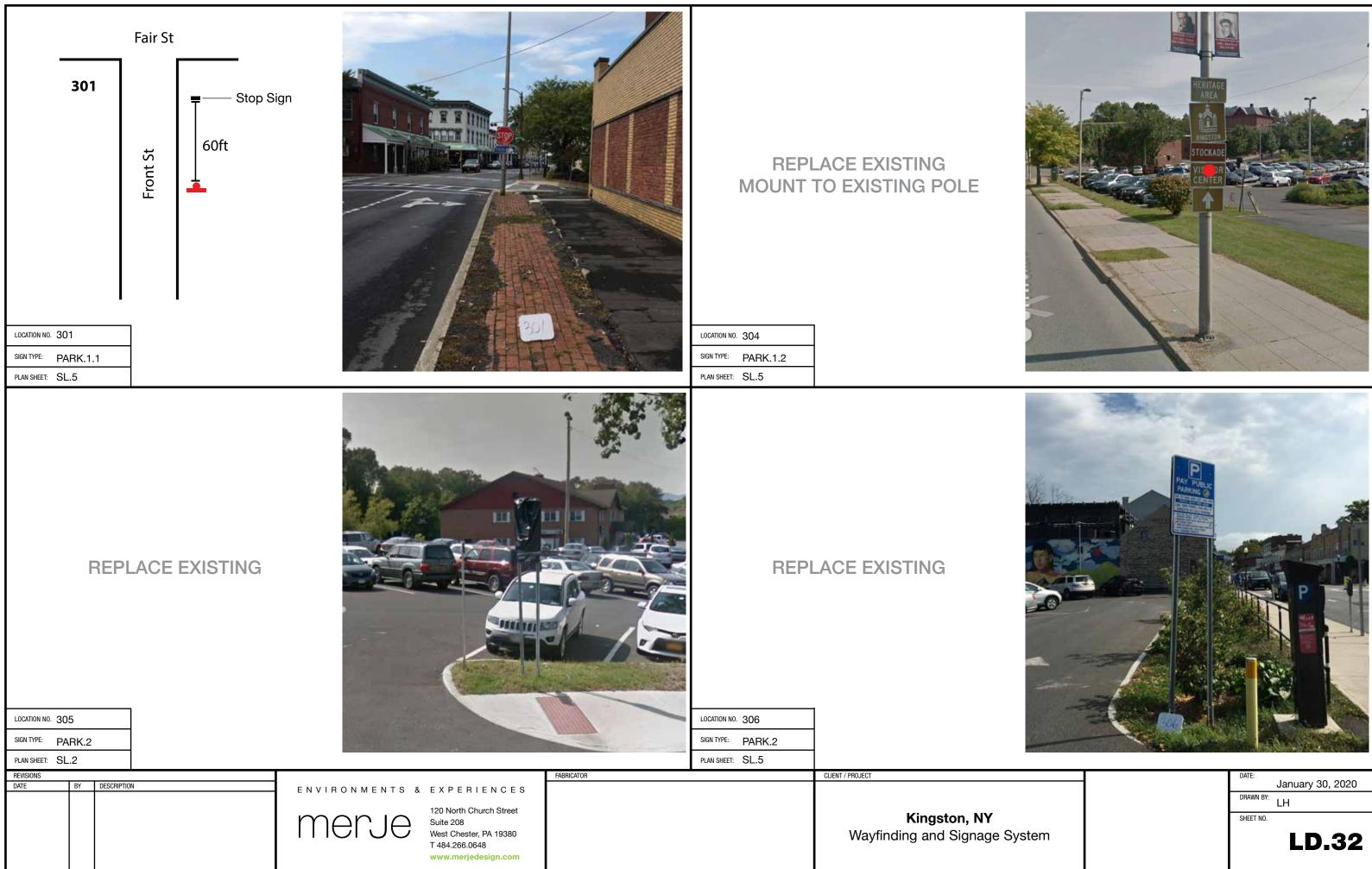


stem	DRAWN BY: Sheet No.	
		LD.30

LOCATION NO. 117a SIGN TYPE: RES.1.2 PLAN SHEET: SL.5	<image/>	Contraine -	LOCATION NO. 136e SIGN TYPE: RES.1.1 PLAN SHEET: SL.3	
LOCATION NO. 136f SIGN TYPE: RES.1.1 PLAN SHEET: SL.3			LOCATION NO. 157a SIGN TYPE: RES.2.1 PLAN SHEET: SL.2	
REVISIONS DATE BY DESCRIPTION	ENVIRONMENTS & EXPERIENCES 120 North Church Street Suite 208 West Chester, PA 19380 T 484.266.0648	FABRICATOR		CLIENT / PROJECT Kingston, NY Wayfinding and Signage Sys
	www.merjedesign.com			l



	DATE: January 30, 2020
	DRAWN BY: LH
	SHEET NO.
rstem	LD.31



stem	SHEET NO.
	January 30, 2020 DRAWN BY: LH
	DATE:

REPLACE EXISTING

MOUNT TO EXISTING POLE

LOCATION NO.	307
SIGN TYPE:	PARK.2
PLAN SHEET:	SL.5



MOUNT TO EXISTING POLE

FABRICATOR

MOUNT TO EXISTING POLE

LOCATION NO. 308a SIGN TYPE: PARK.1.2 PLAN SHEET: SL.6		SIG	OCATION NO. 309 IGN TYPE: PARK.1.2 LAN SHEET: SL.6		
REVISIONS DATE BY DESCRIPTION	ENVIRONMENTS & EXPERIENCES 120 North Church Street Suite 208 West Chester, PA 19380 T 484.266.0648 www.merjedesign.com	FABRICATOR		CLIENT / PROJECT Kingston, NY Wayfinding and Signage System	DATE: January 30, 2020 DRAWN BY: LH SHEET NO. LD.33

LOCATION NO. 308

SIGN TYPE: PARK.1.2 PLAN SHEET: SL.6





310 WAL PARKING LOT **REPLACE EXISTING** APARTMENTS E Strand St SIDEWALK LOCATION NO. 309a LOCATION NO. 310 SIGN TYPE: PARK.2 SIGN TYPE: PARK.2 PLAN SHEET: SL.6 PLAN SHEET: SL.6 Remove Remove old Sign old Sign **REPLACE EXISTING** MOUNT TO EXISTING LOCATION NO. 312 LOCATION NO. 311 SIGN TYPE: PARK.2 SIGN TYPE: PARK.1.2 PLAN SHEET: SL.2 PLAN SHEET: SL.2 REVISIONS FABRICATOR CLIENT / PR DATE BY DESCRIPTION ENVIRONMENTS & EXPERIENCES 120 North Church Street merje

Suite 208

West Chester, PA 19380


T 484.266.0648 www.merjedesign.com

/ PROJECT	DATE:	lamuam (00, 0000
		January 30, 2020
	DRAWN BY:	LH
Kingston, NY	SHEET NO.	
Wayfinding and Signage System		LD.34






LOCATION NO. 313			DN HOLD ONSTRUCTION	
PLAN SHEET: SL.2 REPLACE EXISTING NEW CONSTRUCTION LICCATION NO. 315 SIGN TYPE: PARK.2 PLAN SHEET: SL.1	<complex-block><complex-block></complex-block></complex-block>	LOCATION NO. 317 SIGN TYPE: PARK.2 PLAN SHEET: SL.1	ACE EXISTING	<image/>
REVISIONS DATE BY DESCRIPTION	ENVIRONMENTS & EXPERIENCES 120 North Church Street Suite 208 West Chester, PA 19380 T 484.266.0648 www.merjedesign.com	FABRICATOR	CLIENT / PROJECT Kingston, NY Wayfinding and Signage System	DATE: January 30, 2020 DRAWN BY: LH SHEET NO. LD.35





LOCATION NO. 317a		Image: Control of the second state
PLAN SHEET: SL.1 REPLACE EXISTING	<image/>	PLAN SHEEF: SL.1 REPLACE EXISTING LOCATION MD: 319 SIGN TYPE: PARK.2
PLAN SHEET: SL.6 REVISIONS	FABRICATOR	PLAN SHEET: SL.6 CLIENT / PROJECT
DATE BY DESCRIPTION	ENVIRONMENTS & EXPERIENCES 120 North Church Street Suite 208 West Chester, PA 19380 T 484.266.0648 www.merjedesign.com	Kingston, NY Wayfinding and Signage Sys



rstem	SHEET NO.	LD.36
	DRAWN BY:	LH
	DATE:	January 30, 2020

REPLACE EXI LOCATION NO. 320 SIGN TYPE: PARK.2 PLAN SHEET: SL.2	<section-header></section-header>	LOCATION NO. 307a SIGN TYPE: PARK.2.2 PLAN SHEET: SL.5	PLACE EXISTING	
PLAN SHEET: SL.2		PLAN SHEET: SL.5		
LOCATION NO. SIGN TYPE: PLAN SHEET: REVISIONIS		LOCATION NO. SIGN TYPE: PLAN SHEET: FABRICATOR	CLIENT / PROJECT	DATE-
REVISIONS DATE BY DESCRIPTION	ENVIRONMENTS & EXPERIENCES 120 North Church Street Suite 208 West Chester, PA 19380 T 484.266.0648 www.merjedesign.com		Kingston, NY Wayfinding and Signage System	DATE: January 30, 2020 DRAWN BY: LH SHEET NO. LD.37



MOUNT TO EXISTING POLE

MOUNT TO EXISTING POLE

LOCATION NO.	401
SIGN TYPE:	PDIR.1.2
PLAN SHEET:	SL.8



MOUNT TO EXISTING POLE


FABRICATOR	

MOUNT TO EXISTING POLE

LOCATION NO. 403 SIGN TYPE: PDIR.1.2 PLAN SHEET: SL.8				LOCATION NO. 404 SIGN TYPE: PDIR.1.2 PLAN SHEET: SL.8		
REVISIONS DATE BY DESCRIPTION	ON	ENVIRONMENTS & EXPERIENCES 120 North Church Street Suite 208 West Chester, PA 19380 T 484.266.0648 www.merjedesign.com	FABRICATOR		CLIENT / PROJECT Kingston, NY Wayfinding and Signage System	DATE: January 30, 2020 DRAWN BY: LH SHEET NO.



LOCATION NO. 404a SIGN TYPE: PDIR.1.2		Image: Control No. 405 Image: Control No. 405
PLAN SHEET: SL.8 MOUNT TO EXISTING POI		
PLAN SHEET: SL.7 REVISIONS DATE BY DESCRIPTION	FABRICATOR	PLAN SHEET: SL.7 CLIENT / PROJECT
	ENVIRONMENTS & EXPERIENCES 120 North Church Street Suite 208 West Chester, PA 19380 T 484.266.0648 www.merjedesign.com	Kingston, NY Wayfinding and Signage Syst



	DATE:	January 30, 2020
	DRAWN BY:	LH
	SHEET NO.	
rstem		LD.39

MOUNT TO EXISTING POLE



MOUNT TO EXISTING POLE

LOCATION NO. 501

PLAN SHEET: SL.8

SIGN TYPE: KIOSK.2

CLIENT / PROJECT

LOCATION NO.	408
SIGN TYPE:	PDIR.2.2
PLAN SHEET:	SL.7





120 North Church Street

West Chester, PA 19380 T 484.266.0648 www.merjedesign.com


Suite 208





/ PROJECT	DATE: January 30, 2020
	DRAWN BY: LH
Kingston, NY	SHEET NO.
Wayfinding and Signage System	LD.40

			REPL/	ACE EXISTING
LOCATION NO. 502 SIGN TYPE: KIOSK.1 PLAN SHEET: SL.8			LOCATION NO. 503 SIGN TYPE: KIOSK.2 PLAN SHEET: SL.8	
REPLACE MAP			LOCATION NO. 503b SIGN TYPE: KIOSK.2 PLAN SHEET: SL.7	ACE EXISTING
REVISIONS DATE BY DESCRIPTION	ENVIRONMENTS & EXPERIENCES	FABRICATOR		CLIENT / PROJECT
	120 North Church Street Suite 208 West Chester, PA 19380 T 484.266.0648 www.merjedesign.com			Kingston, NY Wayfinding and Signage Sy





	DATE:	January 30, 2020
	DRAWN BY:	LH
	SHEET NO.	
stem		LD.41



SHEET NO	
DRAWN B	LH
DATE:	January 30, 2020

Image: Second	LOCATION NO. 511 SIGN TYPE: KIOSK.2 PLAN SHEET: SL.2		.0CATION NO. SIGN TYPE: PLAN SHEET:		
SIGN TYPE: SIGN TYPE: SIGN TYPE: PLAN SHEET:					
SIGN TYPE: SIGN TYPE: SIGN TYPE: SIGN TYPE: SIGN TYPE: PLAN SHEET: PLAN SHEET: <t< td=""><td></td><td></td><td></td><td></td><td></td></t<>					
SIGN TYPE: SIGN TY					
SIGN TYPE: SIGN TY					
SIGN TYPE: SIGN TY					
SIGN TYPE: SIGN TY					
SIGN TYPE: SIGN TYPE: SIGN TYPE: SIGN TYPE: SIGN TYPE: PLAN SHEET: PLAN SHEET: <t< td=""><td></td><td></td><td></td><td></td><td></td></t<>					
PLAN SHEET:	LOCATION NO.		OCATION NO.		
REVISIONS FABRICATOR CLIENT / PROJECT DATE: DATE BY DESCRIPTION EN VIRONMENTS & EXPERIENCES FABRICATOR DATE: January 30, 2020 DRAWN BY: DRAWN BY: DATE: DRAWN BY: DATE: DATE:					
DRAWN BY:				CLIENT / PROJECT	DATE:
120 North Church Street	DATE BY DESCRIPTION				Januarv 30, 2020
		120 North Church Street Suite 208 West Chester, PA 19380 T 484.266.0648		Kingston, NY Wayfinding and Signage System	SHEET NO.
LD.43		West Chester, PA 19380 T 484.266.0648 www.meriedesian.com		Wayfinding and Signage System	LD.43